
FY 2017-18 ANNUAL BUDGET



Old Gordon County Courthouse

GORDON COUNTY, GEORGIA



BOARD OF COUNTY COMMISSIONERS

Becky Hood, Chairman Chad Steward, Vice Chairman Kevin Cunningham, Commissioner Bud Owens, Commissioner Norris Sexton, Commissioner

James F. Ledbetter, Interim County Administrator and County Attorney

Al Leonard, Finance Director

Annette Berry, County Clerk

GORDON COUNTY, GEORGIA



TABLE OF CONTENTS

FY 2016-17 Accomplishments Gordon County History Gordon County Organization FY 2017-18 Budget Calendar FY 2017-18 Budget Resolution Budget Message	1 2 4 5 6 8
GENERAL FUND	
General Fund Summary of Revenues and Expenditures	24
Constitutional Offices Departmental Budgets Probate Court (404) Juvenile Court (405) Juvenile Court Adjust Program (449) Superior Court (406) Magistrate Court (407) Clerk of Superior Court (408) District Attorney (409) Tax Commissioner (415) Coroner (418) Sheriff's Office (420) County Jail (421)	33 36 39 42 45 48 51 54 57 60 64
Non-Constitutional Offices Departmental Budgets Non-Departmental (100100) Board of County Commissioners (400) County Attorney (401) County Clerk (402) Human Resources / Risk Management (403) Finance Department (410) Information Technology Department (411) County Administrator (413) Board of Elections & Voter Registration (414) Tax Assessor (416) Extension Service (417) Buildings & Grounds Department (419) Emergency Management (423) Building Inspection Department (425) Planning and Zoning Commission (426) Ag Service Center & Livestock Pavilion (427) Animal Control (428) Code Compliance (429) Public Works Department (431)	68 71 74 77 80 83 86 89 92 95 98 101 105 109 112 115 118 122 125

TABLE OF CONTENTS

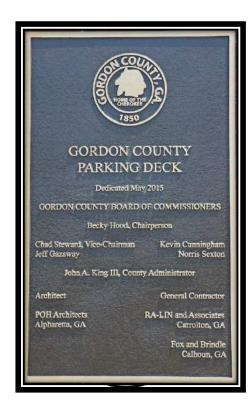
GENERAL FUND (continued)

Non-Constitutional Offices Departmental Budgets (continued)	
Fleet Management (435)	129
Public Defenders Office (436)	132
Historic Preservation Commission (437)	135
Planning & Development Department (438)	138
Senior Citizens Center (440)	141
Battlefield Parks (451)	144
Salacoa Creek Park (452)	147
Parks & Recreation Department (454)	150
Geographic Information System Office (458)	154
Outside Agencies Budgets	
Gordon County Health Department (5110)	157
School Nurse Program (5152)	157
Gordon Hospital Ambulance Service (5171)	157
Georgia State Patrol (5175)	157
Coosa Valley Regional Services and Development Corp. (5510)	157
Department of Family and Children Services (5446)	157
City of Calhoun Recreation Department (6110)	158
Calhoun/Gordon County Arts Council (6130-572019)	158
Northwest Georgia Regional Fair Association (6130-572031)	158
Calhoun/Gordon County Library (6510)	158
Georgia Forestry Commission (7140)	158
Georgia Dept. of Natural Resources – Wildlife Resources Div. (7160)	158
Development Authority of Gordon County (7520)	159
Calhoun/Gordon County Airport Authority (7560)	159
Voluntary Action Center (7636-572007)	159
Prevent Child Abuse GC, Inc. (7636-572009)	159
Winners Club (7636-572012)	160
George Chambers Resources Center (7636-572025)	160
5311 Transportation Program (901)	160
SPECIAL REVENUE FUNDS	
Supplemental Juvenile Services Fund (201)	162
Drug Abuse Treatment & Education Fund (202)	165
Victim-Witness Assistance Fund (203)	168
Fire Fund (207)	172
Jail Maintenance & Construction Fund (208)	177
Condemnation Fund (210)	180
E-911 Fund (215)	183
Hotel/Motel Tax Fund (275)	188

TABLE OF CONTENTS

ENTERPRISE FUNDS	
Chert Fund (501)	191
Solid Waste Management Fund (540)	195
CAPITAL PROJECT FUNDS	
SPLOST – Road Projects Fund (323)	199
SPLOST – 2005 Projects Fund (325)	203
SPLOST – 2012 Projects Fund (327)	207
LONG TERM DEBT SCHEDULE	211
FIVE YEAR CAPITAL IMPROVEMENT PROGRAM	0.4.0
Five Year CIP - FY 2017-18	213
Five Year CIP - FY 2018-19	214
Five Year CIP - FY 2019-20	215
Five Year CIP - FY 2020-21	216
Five Year CIP - FY 2021-22	217
STATISTICAL INFORMATION	
County Population Graph	218
Annual Audited Expenditures-All Funds Graph	219
Annual Audited Expenditures-General Fund Graph	220
Net County Tax Digest Graph	221
Net County Taxes Levied Graph	222
Millage Rate History Graph	223
General Fund - Fund Balance History Graph	224
Local Option and Splost Revenue History Graph	225
Building Activity Graph	226
Redbone Ridges Landfill Tonnage Volume Graph	227
Principal Property Taxpayers for 2016	228
Principal Employers for 2016	228
Inventory of County-Owned Property	229
Inventory of County-Owned Vehicles & Equipment	231
Summary of Employee Benefits	243





FY 2016-17 ACCOMPLISHMENTS

- Completed the FY 2016-17 Road Improvement Program (approximately 42 miles of resurfacing, triple surface treatment, and LMIG) using county SPLOST and Georgia Department of Transportation funds.
- 2) Purchased new patrol cars for the Sheriff Department, a dump truck and two vehicles for the Road Department, and a new vehicle for Recreation Department.
- Completed the renovation of the Gordon County Government Plaza and relocated the offices of the Tax Commissioner, Tax Assessor, and Elections & Voter Registration into this building.
- 4) County issued bonds for the refunding of the jail complex debt and Gordon County Government Plaza debt which saved the County approximately \$600,000.
- 5) Prepared a SPLOST strategic plan for the upcoming SPLOST referendum scheduled for November 2017.
- 6) Parks and Recreation hosted multiple state tournaments and two Dizzy Dean tournaments.
- 7) Conducted two vehicle and equipment surplus auctions in October and April.
- 8) Fire Department responded to 430 fire calls and 1,542 emergency medical calls during calendar year 2016.
- 9) Conducted one tire free disposal day at the Redbone Ridges Landfill.
- 10) Issued 62 single family home building permits, 39 mobile home permits, 2 commercial permits, and conducted 31 rezonings during calendar year 2016.
- 11) Conducted a Board retreat to establish community goals for the upcoming year.
- 12) Continued the monthly employee recognition program.
- 13) Reduced the county millage rate from 9.930 to 9.853.
- 14) Received an award for excellence in financial reporting from the Government Finance Officers Association.

GORDON COUNTY HISTORY

When Hernando Desoto marched through what is now eastern Gordon County in 1540, he found a rich land teeming with life. Rangel, a chronicler of the Spanish expedition through the Southeast, said this land was "one of the best and most abundant provinces" that was found. "In the barbacoas (corncribs) and fields there was a great quantity of maize and beans", said Elvas, another chronicler. It was a charming and fertile land, with good cultivated fields stretching along the rivers. Gordon County was then the heart of what was called the Coosa chiefdom, which controlled a territory stretching from Tennessee to Alabama and dominated the native politics of Northwest Georgia. Desoto's expedition changed all that, however. A smallpox epidemic brought by the Europeans decimated the native population, wiping out approximately 90 percent of the inhabitants. The survivors migrated southwest to escape the plague and became the tribe known today as the Creek Indians, abandoning Northwest Georgia to the Cherokee Indians.

The Cherokee Indians originally occupied all lands that would become Gordon County. The Gordon County area was home to New Echota, capital of the Cherokee Nation from 1825 to 1835. New Echota was the birthplace of the written Cherokee language and newspaper, the Cherokee Phoenix. Even while Cherokees remained on their homeland, the Georgia General Assembly enacted legislation in December 1830 that provided for surveying the Cherokee Nation and dividing it into sections, districts, and land lots. Subsequently, the Georgia legislature identified this entire area as "Cherokee County" (even though it never functioned as a county). An act of the General Assembly on December 3, 1832 divided the Cherokee lands into ten new counties - Cass (later renamed Bartow), Cherokee, Cobb, Floyd, Forsyth, Gilmer, Lumpkin, Murray, Paulding, and Union. Cherokee lands were distributed to whites in a land lottery, but the Georgia legislature temporarily prohibited whites from taking possession of lots on which Cherokees still lived.

It was not until December 29, 1835 that Georgia had an official basis for claiming the unceded Cherokee lands that included the future location of Gordon County. In the Treaty of New Echota, a faction of the Cherokees agreed to give up all Cherokee claims to land in Georgia, Alabama, Tennessee, and North Carolina and move west in return for \$5,000,000. Though a majority of Cherokees opposed the treaty and refused to leave, the United States and Georgia governments considered it binding. In 1838, U.S. Army troops rounded up the last of the 15,000 Cherokees in Georgia and forced them to march west in what came to be known as the infamous "Trail of Tears."

Gordon County was created on February 13, 1850 by an act of the Georgia General Assembly. Gordon County was formed from portions of Cass County (later renamed Bartow County) and Floyd County. Gordon County's original 1850 boundaries were changed numerous times between 1852 and 1877 during which time the Georgia legislature transferred portions of Cass (later Bartow), Floyd, Murray, Pickens, and Walker counties to Gordon County while transferring land from Gordon to Floyd and Murray counties.

Georgia's 94th county as well as the City of Gordon located in Wilkinson County, Georgia were named for William Washington Gordon (1796-1842), the first Georgian to graduate from West Point Military Academy, the founder and president of Georgia's first railroad, the Central Railroad and Banking Company, later known as the Central of Georgia Railroad,

GORDON COUNTY HISTORY

and grandfather to Girl Scouts founder Juliette Gordon Lowe. A monument that commemorates William Washington Gordon is located on Wright Square in Savannah. The monument was designed by architects Henry Van Brunt and Frank M. Howe and was completed in 1883.

The act creating Gordon County provided that an election of county officers would be held on the first Monday in February 1851, after which the new justices of the inferior court would be authorized to select a site for the county seat, purchase land, and contract for construction of county buildings. In the late 1840s a settlement, known as Dawsonville (named for the owner of an early general store), developed along the Western & Atlantic Railroad that was located in the area that would become Gordon County. Dawsonville was renamed Calhoun following the death of U.S. Senator John C. Calhoun in 1850.



Gordon Monument in Savannah, GA

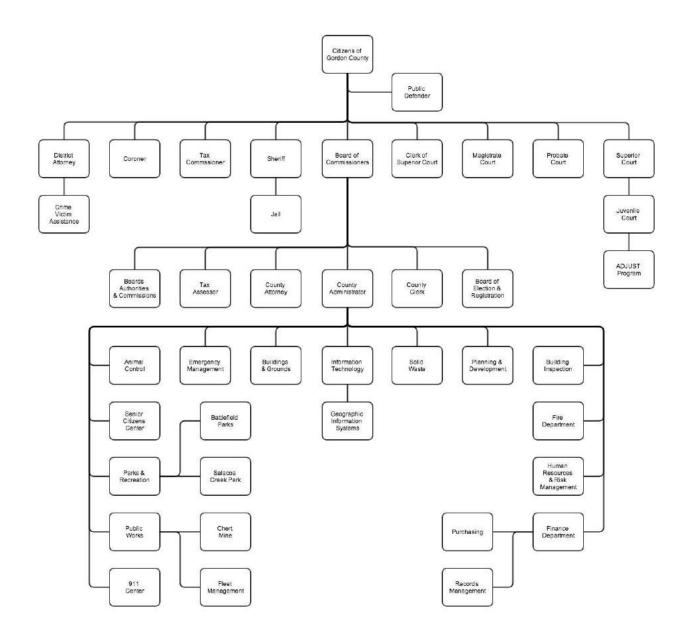
Rather than designate the location of the county seat, Gordon County's inferior court called an election to allow the voters to choose between Calhoun as the county seat or a site more centrally located in the county. Voters chose Calhoun so the inferior court designated Calhoun as the county seat in 1851. The Georgia General Assembly incorporated Calhoun as a city on January 12, 1852.

Gordon County constructed its first courthouse in 1852. The two story brick courthouse was destroyed by a severe storm in 1888. A new two story brick courthouse with a clock tower was built in 1889 and it lasted until it was torn down in 1961. The present courthouse was built in 1961.



William Washington Gordon

GORDON COUNTY ORGANIZATION



FY 2017-18 BUDGET CALENDAR

February 15, 2017	Budget instructions sent to department directors, elected officials, and outside agencies.
March 6, 2017	All budget information loaded into MUNIS by this date by the department directors and elected officials. Outside agencies submit their budget information to the Finance Director.
March 13 – March 21, 2017	County Administrator and Finance Director meet with department directors, elected officials, and outside agencies to review and discuss their budget requests.
March 27 – May 10, 2017	County Administrator and Finance Director compile all budget requests and other budget information to prepare the recommended budget.
May 16, 2017	Recommended budget submitted to the Board of Commissioners (during commission meeting).
May 17, 2017	Copy of recommended budget displayed in the County Clerk's Office and Library for public review.
	Copy of recommended budget sent to the Calhoun Times.
	Copy of recommended budget posted to the Gordon County web site (www.gordoncounty.org).
May 18 – June 6, 2017	Budget workshops with the Board of Commissioners and county staff to discuss the recommended budget.
May 10, 17 & 24, 2017	Newspaper advertisement notifying the public that the recommended budget is available for review and the time and date of the budget public hearing.
June 6, 2017	Budget public hearing to obtain citizen comments (during commission meeting).
June 7 & 14, 2017	Newspaper advertisement notifying the public that the recommended budget is available for review and the time and date of the adoption of the budget resolution.
June 20, 2017	Adoption of the budget resolution (during commission meeting).
July 1, 2017	FY 2017-18 budget in effect through June 30, 2018.

FY 2017-18 BUDGET RESOLUTION

WHEREAS, the county's fiscal year begins July 1 and ends June 30, and

WHEREAS, state law requires that each county operate under a balanced budget adopted by ordinance or resolution, and

WHEREAS, the annual budget can be amended during the fiscal year to adapt to changing governmental needs, and

WHEREAS, the county staff prepared a recommended balanced budget stating the anticipated revenues by source and expenditures by department for the proposed fiscal year, the current fiscal year, as well as the previous fiscal year, and

WHEREAS, the County Administrator submitted the recommended budget to the Board of County Commissioners on May 16, 2017, displayed a copy of the recommended budget in the County Clerk's Office for public review, and provided the Calhoun Times with a copy of the recommended budget, and

WHEREAS, county staff notified the public, through a newspaper advertisement, that the recommended budget is available for review in the County Clerk's Office and the time and day of the budget public hearing, and

WHEREAS, the Board of County Commissioners conducted a public hearing on June 6, 2017 to discuss the recommended budget, and

WHEREAS, county staff notified the public, through a newspaper advertisement, of the adoption of the budget resolution, and

WHEREAS, the Board of County Commissioners adopted the budget resolution on June 20, 2017 as follows:

General Fund Expenditures	\$35,146,350
Special Revenue Fund Expenditures	6,958,225
Enterprise Fund Expenditures	1,623,945
Capital Project Fund Expenditures	11,903,750
Less Interfund Transfers	(4,952,279)
Total Annual Budget	\$50,679,991

THEREFORE, BE IT RESOLVED, that the Gordon County Board of Commissioners hereby adopts the FY 2017-18 budget as provided herein.

So Resolved this 20th day of June 2017.

FY 2017-18 BUDGET RESOLUTION

GORDON COUNTY BOARD OF COMMISSIONERS

Becky Hood, Chairman
Chad Steward, Vice Chairman
Kevin Cunningham, Commissioner
Bud Owens, Commissioner
Norris Sexton Commissioner





Gordon County Board of Commissioners

Board of Commissioners
Becky Hood, Chair Person
Chad Steward, Vice Chairman
Norris Sexton, Commissioner
Kevin Cunningham, Commissioner
Bud Owens, Commissioner

Annette Berry, County Clerk aberry@gordoncounty.org

TO: Board of County Commissioners

SUBJECT: FY 2017-18 Recommended Annual Budget

DATE: May 16, 2017

Presented herewith in accordance with section 36-81-1 et seq. of the Official Code of Georgia Annotated are the FY 2017-18 recommended annual budgets. These budgets represent the recommended plan for providing essential county services for the upcoming fiscal year that begins July 1, 2017 and ends June 30, 2018. These budgets include the collective input from the Board of Commissioners, all county department directors, elected officials, and outside agencies.

BUDGET CLIMATE

The FY 2017-18 recommended budgets were prepared during continued economic uncertainty with modest indications of recovery. The county's projected FY 2017-18 revenues have improved since the 2008 nationwide economic downturn. The county's tax digest and net taxes levied have increased slowly and steadily which has helped to offset the increase in Freeport exemption at 60%.

The county's building activity has been slow since 2008, but recent increases in the number of permits and lower unemployment are encouraging. During calendar year 2016, 62 single family home building permits were issued and 31 rezoning requests were submitted. During the previous 2015 calendar year, only 53 single family home building permits were issued and 8 rezoning requests were submitted. The county's unemployment rate has steadily decreased from an all-time high of 14% in January 2010 to the current rate of 5.0% in March 2017.

After evaluating these factors, as well as others, the recommended budgets were prepared based on the following criteria:

- A 2% cost-of-living allowance (COLA) for all employees effective July 1, 2017.
- A 2% increase in the county's health insurance coverage cost. Rates are now \$9,356.81 for single coverage and \$21,644.36 for family coverage.
- Replacement of vehicles due to high mileage and inoperability.
- The county continues to move forward with SPLOST funded projects.

BUDGET OVERVIEW

The total all-funds recommended budget for FY 2017-18 is \$50,511,911 an overall 0.37 % decrease of \$188,411 from the previous fiscal year's revised budget. The recommended budget is detailed by fund as follows:

GENERAL FUND – The recommended budget of \$34,978,350 is a 4.65% decrease of \$1,707,518 from the previous year budget. The recommended budget was balanced using a transfer of \$100,000 from Solid Waste Management Fund and \$4,367,955 from General Fund reserves. The total of the transfer and use of fund reserves decreased \$1,596,919 (26.77%) from the previous year budget.

SPECIAL REVENUE FUNDS

Supplemental Juvenile Services Fund – Recommended budget of \$995, no change from the previous year budget.

Drug Abuse Treatment & Education Fund – Recommended budget of \$109,400 is a 27.81% decrease of \$42,155 from the previous year budget.

Victim-Witness Assistance Fund – Recommended budget of \$126,963 is a 3.526% increase of \$4,324 from the previous year budget.

Fire Fund – Recommended budget of \$4,657,229 is a 1.40% increase of \$64,274 from the previous year budget. The Fire Fund budget was balanced using \$2,141,329 from the General Fund and \$369,000 from Fire Fund reserves for a total of \$2,510,329 representing a \$85,326 decrease from the previous year budget.

Jail Maintenance & Construction Fund – Recommended budget of \$135,045, no change from the previous year budget.

Condemnation Fund – Recommended budget of \$104,000 is a 1.794% decrease of \$1,900 from the previous year budget.

E-911 Fund – Recommended budget of \$1,769,593 is a 1.033% decrease of \$18,472 from the previous year budget. The recommended budget was balanced using \$548,543 transfer from General Fund and \$150,000 from E-911 Fund reserves. The total of the transfer and use of fund reserves decreased \$21,672 from the previous year budget.

Hotel/Motel Tax Fund – Recommended budget of \$55,000 is a 2.652% increase of \$1,421 from the previous year budget.

BUDGET OVERVIEW (continued)

ENTERPRISE FUNDS

Chert Fund – Recommended budget of \$186,345 is a 15.284% decrease of \$33,620 from the previous year budget. The recommended budget was balanced using \$110,645 from Chert Fund reserves. The total of the transfer and use of fund reserves decreased \$8,870 from the previous year budget.

Solid Waste Management Fund – Recommended budget of \$1,437,600 is a 2.503% increase of \$35,100 from the previous year budget.

CAPITAL PROJECT FUNDS

SPLOST – Road Projects Fund – Recommended budget of \$77,523 which is a 0.867% increase of \$666 from the previous year budget.

SPLOST – 2005 Projects Fund – Recommended budget of \$0 which is a 100.00% decrease of \$506,021 from the previous year budget due to all 2005 SPLOST projects being completed and excess proceeds being applied to Series 2008 debt for the Judicial Center.

SPLOST – 2012 Projects Fund – Recommended budget of \$11,826,227 is a 18.423% increase of \$1,839,811 from the previous year budget.

INTERFUND TRANSFERS

Recommended budget transfer of \$4,952,279 is a 3.42% decrease of \$175,679 from the previous year budget. These transfers include:

Recommended budget transfer of \$1,865,899 from the SPLOST-2012 Projects Fund to the General Fund to pay for the annual Road Improvement Program. The total budget transfer of \$1,865,899 is a 7.952% decrease of \$161,189 from the previous year budget.

Recommended budget transfer of \$100,000 from the Solid Waste Management Fund to the General Fund to balance this year's budget which is no change from the previous year budget.

Recommended budget transfer of \$135,000 from the Jail Maintenance & Construction Fund to the General Fund to pay for a part of the county jail operations which is no change from the previous year budget.

Recommended budget transfer of \$548,543 from the General Fund to the E-911 Fund to pay for a part of 911 Center operations is a 3.801% decrease of \$21,672 from the previous year budget.

BUDGET OVERVIEW (continued)

INTERFUND TRANSFERS-Continued

Recommended budget transfer of \$60,000 from the General Fund to the Drug Abuse Treatment Fund to pay for part the operating cost of the fund. This is a \$60,000 increase from the previous year budget.

Recommended budget transfer of \$51,508 from the General Fund to the Victim Witness Assistance Fund to pay part of the operating cost of the fund. This is a \$51,508 increase from the previous year budget.

Recommended budget transfer of \$2,141,329 from the General Fund to the Fire Fund to pay for a part of Fire Department operations is a 4.646% decrease of \$104,326 from the previous year budget.

Recommended budget transfer of \$50,000 from the Chert Fund to the General Fund to balance this year's budget which is no change from the previous year budget.

MAJOR OR NEW EXPENDITURES FOR FY 2017-18

Listed below are the major or new expenditures that are being recommended for the upcoming fiscal year:

Non-Departmental (100100)

- Total capital outlay expenditures decreased due to the completion of the Gordon County Government Plaza and George Chambers building renovations \$1,208,000.
- Total debt service expenditures decreased due to bond refunding \$535,865.
- Continuation of the contingency account to fund unforeseen expenditures- \$50,000.
- Workers compensation expenditures \$445,000.
- Property insurance expenditures \$360,000.

Board of County Commissioners (400)

 Group insurance expenditure decreased due to commissioner declining coverage -\$20,371.

County Attorney (401)

 Personal services expenditures increased due to the County Attorney performing additional duties as the Interim County Administrator - \$16,955.

County Clerk (402)

No significant change from the previous fiscal year budget.

Human Resources (403)

No significant change from the previous fiscal year budget.

MAJOR OR NEW EXPENDITURES FOR FY 2017-18-Continued

Probate Court (404)

• Contract Attorney expenditure increased due to a greater number of defendants requesting legal representation - \$12,000.

Juvenile Court (405)

No significant change from the previous fiscal year budget.

Juvenile Court – Adjust Program (449)

No significant change from the previous fiscal year budget.

Superior Court (406)

No significant change from the previous fiscal year budget.

Magistrate Court (407)

- Attorney fees expenditure increased to be more consistent with other court practices -\$15,000.
- Capital Outlay Vehicle expenditure increased for a replacement vehicle \$23,500.

Clerk of Superior Court (408)

• Total personal services expenditures decreased mainly due to the replacement of a retired employee with a part-time employee without benefits - \$50,168.

District Attorney (409)

No significant change from the previous fiscal year budget.

Finance Department (410)

No significant change from the previous fiscal year budget.

Information Technology Department (411)

- Group insurance increased due to an employee changing from single to family coverage - \$13,320.
- Rental of equipment expenditures increased \$13,726 due to a life cycle replacement of data servers using a 48 month lease agreement.
- Small equipment expenditure increased due to the age of data switches and routers -\$9,875.

County Administrator (413)

No significant change from the previous fiscal year budget.

Board of Elections & Voter Registration (414)

• Other pay expenditures have decreased from the previous fiscal year due to fewer elections in the current fiscal year - \$11,790.

MAJOR OR NEW EXPENDITURES FOR FY 2017-18-Continued

Tax Commissioner (415)

- Small equipment expenditure decreased due to purchase of teller chairs in the previous fiscal year budget \$5,000.
- Group insurance expenditure decreased due to an employee changing from family to single coverage – \$7,252.

Tax Assessor (416)

No significant change from the previous fiscal year budget.

Extension Service (417)

• Group insurance expenditure decreased due to an employee moving from family to single coverage - \$11,863.

Coroner (418)

No significant change from the previous fiscal year budget.

Buildings & Grounds (419)

- Other pay expenditure increased due to the promotion of an employee, overtime increase, and a pay adjustment to establish parity between different employees performing similar duties \$6,082.
- Lawn care expenditure increased due to additional mowing and chemical treatments at the new Gordon County Government Plaza \$5,800.
- Building repair and maintenance expenditure increased to replace all windows at the old state patrol building - \$25,000.

Sheriff Office (420)

 Capital outlay vehicles expenditure includes funding for the purchase of three new vehicles - \$90,000.

Jail (421)

- Building repairs and maintenance expenditure increased to fund a maintenance contract for the jail security controls \$10,000.
- Total debt service expenditures decreased due to bond refunding \$717,643.

Emergency Management (423)

• Repair and maintenance of machinery increased to purchase repair parts and a maintenance plan for emergency service radio towers - \$22,250.

Building Inspection Department (425)

Capital outlay vehicles increased to purchase a replacement vehicle - \$26,000.

Planning and Zoning Commission (426)

No significant change from the previous fiscal year budget.

MAJOR OR NEW EXPENDITURES FOR FY 2017-18 (continued)

Ag Service Center & Livestock Pavilion (427)

No significant change from the previous fiscal year budget.

Animal Control (428)

 Group insurance expenditure increased due to an employee moving from single to family coverage - \$13,503.

Ordinance Enforcement (429)

 Small equipment expenditure increased to purchase a truck/body camera for the code compliance officer - \$6,000.

Public Works Department (431)

- Conduct the annual Road Improvement Program consisting of approximately 32.61 miles of roads using \$1,865,899 in SPLOST 2012 funds and \$734,101 in GDOT's LMIG funds.
- Uniforms and boots expenditures increased \$7,500 due to providing safety boots for employees and filling 4 vacant positions.
- Repair and maintenance machinery expenditure increased \$11,000 due to anticipated repairs on capital equipment.

Fleet Management (435)

No significant change from the previous fiscal year budget.

Public Defender (436)

No significant change from the previous fiscal year budget.

Historic Preservation Commission (437)

No significant change from the previous fiscal year budget.

Planning & Development Dept. (438)

• Group insurance expenditure increased due to an employee changing from single coverage to family coverage - \$12,471.

Senior Citizens Center (440)

 Capital outlay expenditure increased to replace minivan for delivering meals to seniors - \$23,000.

Battlefield Parks (451)

 Personal services expenditures decreased due to adjustments in staffing hours after the first full year of operations - \$33,740.

Salacoa Creek Park (452)

No significant change from the previous fiscal year budget.

MAJOR OR NEW EXPENDITURES FOR FY 2017-18 (continued)

Parks & Recreation Department (454)

• Total capital outlay decreased due to ARC Trails Master Plan grant not budgeted in the current fiscal year - \$50,000.

Geographic Information System Office (458)

 Licensing expenditure increased to renew the annual ERSI and Trimble license -\$5,000.

Outside Agencies

- Calhoun/Gordon County Library expenditure increased due to county cost share of increased state benefits \$11,271.
- Calhoun Recreation budget expenditure increased in accordance with a contract with the City of Calhoun \$12,479.
- 5311 Transportation Program budget expenditure increased due to replacement of 3 vans which require a 10% county cost share \$126,732.
- Calhoun/Gordon County Airport Authority budget expenditure increased due to a one time allocation for the Corporate Hanger Project - \$150,000.

Drug Abuse Treatment & Education Fund

- Reduced the transfer of funds from the General Fund to the Drug Abuse Treatment & Education Fund requested by the Superior Court judges to replace shortfalls which resulted from a declining balance observed during previous years. This request was reduced \$42,100 - \$60,000.
- Reduced counseling expenditures due to the reduction of the transfer of funds from the General Fund - \$42,100.

Victim-Witness Assistance Fund

• Recommended the transfer of funds from the General Fund to the Victim-Witness Assistance Fund requested by the District Attorney to replace shortfalls which resulted from a declining balance observed during previous years - \$51,508.

Fire Fund

No significant change from the previous fiscal year budget.

E-911 Fund

- Replacement CAD system 5 year lease agreement reflects an annual decrease of \$53,376.
- Group insurance increased due to two vacant positions being budgeted for family coverage instead of single coverage - \$31,021.
- Cost recovery expenditure reflects a decrease due to telephone service providers not charging cost recovery fees \$65,000.

MAJOR OR NEW EXPENDITURES FOR FY 2017-18 (continued)

Chert Fund

- Engineering expenditure increased due to additional engineering fees to comply with closure requirements \$13,550.
- R&M Machinery expenditure decreased due to dozier repair in the previous fiscal year - \$44,050.

Solid Waste Management Fund

 Rental fee revenue decreased due to depreciation of county-owned equipment -\$15,000.

SPLOST – 2005 Projects Fund

 All 2005 SPLOST projects have been completed and the excess proceeds are being applied to the Series 2008 debt for the Judicial Center - \$505,871.

SPLOST - 2012 PROJECTS Fund

- Courthouse and courthouse annex renovations planning \$4,000,000.
- Continue the installation of fire hydrants throughout the county \$300,000.
- Continue planning for construction of health department building \$500,000.
- Purchase county road system equipment \$150,000.
- Purchase fire trucks and equipment \$2,500,000
- Allocate funds to the cities for their projects \$1,205,328.
- Transfer to the General Fund to pay for part of the annual Road Improvement Program \$1,865,899.
- Begin planning and construction of new animal shelter \$1,200,000.

COUNTY ADMINISTRATOR'S ALL FUNDS SUMMARY

	FY 2017-18	FY 2017-18	FY 2016-17	Dollar
	Approved	Recommended	Revised	Increase
	Budget	Budget	Budget	(Decrease)
OENEDAL EUND	05.440.050	04.070.050	00 005 000	(4.500.540)
GENERAL FUND	35,146,350	34,978,350	36,685,868	(1,539,518)
SPECIAL REVENUE FUNDS				
Supplemental Juvenile Services	995	995	995	-
Drug Abuse Treatment	109,400	109,400	151,555	(42,155)
Victim Witness Assistance	126,963	126,963	122,639	4,324
Fire Fund	4,657,229	4,657,229	4,592,955	64,274
Jail Maintenance & Const.	135,045	135,045	135,045	, -
Condemnation Fund	104,000	104,000	105,900	(1,900)
E-911 Fund	1,769,593	1,769,593	1,788,065	(18,472)
Hotel-Motel Fund	55,000	55,000	53,579	1,421
TOTAL	6,958,225	6,958,225	6,950,733	7,492
-	, ,	, ,		,
ENTERPRISE FUNDS				
Chert Fund	186,345	186,345	219,965	(33,620)
Solid Waste Management Fund	1,437,600	1,437,600	1,402,500	35,100
TOTAL	1,623,945	1,623,945	1,622,465	1,480
-				
CAPITAL PROJECTS FUNDS				
SPLOST-Road Projects Fund	77,523	77,523	76,857	666
SPLOST-2005 Projects Fund	-	-	506,021	(506,021)
SPLOST-2012 Projects Fund	11,826,227	11,826,227	9,986,416	1,839,811
TOTAL	11,903,750	11,903,750	10,569,294	1,334,456
_				
LESS INTERFUND TRANSFERS	4			
General Fund-E-911	(548,543)	•	(570,215)	21,672
General Fund-Fire Fund	(2,141,329)	,	(2,245,655)	104,326
General Fund-Drug Abuse Treatmen	(60,000)	, ,	-	(60,000)
General Fund-Victim Witness Assist.	(51,508)	(51,508)	-	(51,508)
Special Revenue Fund-Jail Maint.	(135,000)	,	(135,000)	-
Enterprise Fund-Chert Fund	(50,000)	,	(50,000)	-
Enterprise Fund-Solid Waste Mgt.	(100,000)	(100,000)	(100,000)	-
SPLOST-2005 Fund	-	-	- *	-
SPLOST-2012 Fund	(1,865,899)		(2,027,088)	161,189
TOTAL	(4,952,279)	(4,952,279)	(5,127,958)	175,679
TOTAL ALL FUNDS	50,679,991	50,511,991	50,700,402	(20,411)

COUNTY ADMINISTRATOR'S REDUCTIONS FROM BUDGET REQUESTS

Reductions were made to requests that were considered non-essential to the most cost effective operation of Gordon County.

GENERAL FUND	Budget Request	Administrator's Recommendation	Administrator's Reduction	
Magistrate Court				
Other Pay-Full-time position and intern	40,470	-	(40,470)	
Uniforms _	3,600	1,800	(1,800)	
Total Magistrate Court	44,070	1,800	(42,270)	
Clerk of Superior Court				
Other Pay - BOE Supplement	3,884		(3,884)	
Total Clerk of Court	3,884		(3,884)	
District Attorney				
Other Pay	10,575		(10,575)	
Total District Attorney	10,575		(10,575)	
Tax Commissioner				
Small Equipment	7,500	2,500	(5,000)	
Total Tax Commissioner	7,500	2,500	(5,000)	
Coroner				
Printing and Binding	900	600	(300	
Education and Training	3,000	2,000	(1,000	
C.OVehicles	30,000		(30,000)	
Total Coroner -	33,900	2,600	(31,300)	
Sheriff's Office				
C.OMachinery	53,570	-	(53,570)	
C.OComputers	30,496		(30,496)	
Total Sheriff's Office	84,066		(84,066)	
Information Technology				
Rental of Equipment & Vehicles	60,180	53,726	(6,454)	
CommTelephone	12,000	9,000	(3,000)	
Office Supplies	4,000	3,500	(500)	
Operational Supplies	750 75.000	500	(250)	
Small Equipment Uniforms	75,000 1,000	59,875	(15,125)	
C.OMachinery-Replacement equipment	44,000	-	(1,000) (44,000)	
Total Information Technology	196,930	126,601	(70,329)	
Board of Elections & Voter Registration				
Other Pay-Part-time position	44,114	24,575	(19,539)	
Total Board of Elections & Voter Reg.	44,114	24,575 24,575	(19,539)	
Total Board of Elections & Voter Reg.	44,114	24,373	(13,339	

COUNTY ADMINISTRATOR'S REDUCTIONS FROM REQUESTS-Continued

GENERAL FUND	Budget	Administrator's	Administrator's
	Request	Recommendation	Reduction
Extension Service			
Other Pay-Travel Allowance	517	-	(517)
C.O. Vehicles-New vehicle	50,000	-	(50,000)
Total Extension Service	50,517	-	(50,517)
Building & Grounds			
Other Pay-Full-time employee	53,919	6,082	(47,837)
R&M-Buildings	228,000	203,000	(25,000)
Total Building & Grounds	281,919	209,082	(72,837)
Emergency Management			
Other Pay - New Employee	70,375		(70,375)
Total Emergency Management	70,375		(70,375)
Building Inspection			
Other Pay - Salary increase	7,913		(7,913)
Total Building Inspection	7,913		(7,913)
Code Compliance			
R&M-Vehicles	2,000	1,175	(825)
Travel	2,000	1,800	(200)
Office Supplies	1,200	600	(600)
Gasoline/Diesel	4,500	3,925	(575)
Small Equipment	9,050	6,800	(2,250)
C.OVehicles-New vehicle Total Code Compliance	30,000 48,750	14,300	(30,000) (34,450)
-	<u> </u>		
Public Works	7.000	0.000	(4.000)
Other Technical Services	7,000	6,000	(1,000)
Rental of Equipment & Vehicles	6,600 8,600	3,000	(3,600)
Comm-Telephone Small Equipment	34,800	8,000 2,000	(600) (32,800)
I .		2,000	, ,
		19.000	(41,000)
Small Equipment-Computers Total Public Works	3,000 60,000	19,000	(3,00

COUNTY ADMINISTRATOR'S REDUCTIONS FROM REQUESTS-Continued

Request	Administrator's Recommendation	Administrator's Reduction
70,400	-	(70,400)
15,000	14,000	(1,000)
5,500	5,000	(500)
90,900	19,000	(71,900)
10.970	-	(10,970)
	270,573	(1,590)
283,133	270,573	(12,560)
4.500	4.000	(500)
4,500	4,000	(500)
150 000	_	(150,000)
150,000		(150,000)
84 175	68 250	(15,925)
		(5,850)
		(450)
139,588	117,363	(22,225)
745,925	548,543	(197,382)
2,992,533	2,141,329	(851,204)
102,100	60,000	(42,100)
3,840,558	2,749,872	(1,090,686)
5 <i>1</i> 53 102	3 561 266	(1,891,926)
3,433,132	3,301,200	(1,031,320)
	15,000 5,500 90,900 10,970 272,163 283,133 4,500 4,500 150,000 150,000 150,413 5,000 139,588 745,925 2,992,533 102,100	15,000

COUNTY ADMINISTRATOR'S REDUCTIONS FROM REQUESTS-Continued

_	Budget Request	Administrator's Recommendation	Administrator's Reduction
Drug Abuse Treatment & Education Fund	4=0.000	40-000	(10.100
Counseling Fotal Drug Abuse Treatment & Education	150,000 150,000	107,900 107,900	(42,100) (42,100)
Total Drug Abuse Treatment & Education	150,000	107,300	(42,100
Fire Fund			
Other Pay-New 5 full-time positions & promotions	365,039	-	(365,039
Travel	7,000	6,000	(1,000
Jniforms	26,090	21,890	(4,200
Shoes/Boots	7,070	6,390	(680
R&M Machinery	130,000	30,000	(100,000)
C.OVehicles-New vehicles	87,500		(87,500
Гotal Fire Fund _	622,699	64,280	(558,419
E-911 Fund			
Other Pay-New full-time position	70,353	-	(70,353
FOTAL E-911 FUND	70,353		(70,353)
ΓΟΤAL ALL FUNDS	6,296,244	3,733,446	(2,562,798)

LOOKING FORWARD TO FY 2017-18

Gordon County continues to maintain a strong economic position. The local economy continues to be relatively stable. The county has experienced growth in the industrial sector, residential construction continues to rebound and the County unemployment rate continues to decline.

Fiscal Year 2017-18 will be important for Gordon County. A SPLOST referendum to continue collection of the 1% sales tax will be presented to the voters in November, a renewed Comprehensive Plan is due on June 30, 2018, and a revised Service Delivery Plan is also due on June 30, 2018.

In the upcoming year, Gordon County will continue to provide vital services, improve public safety and infrastructure, expand recreation, and encourage economic development. Looking forward, Gordon County will continue to carefully invest in programs that will improve the quality of life, safety, security and prosperity of our community.

James F. Ledbetter

Interim County Administrator

James J. Sathethe



Gordon County Board of Commissioners

Board of Commissioners
Becky Hood, Chair Person
Chad Steward, Vice Chairman
Norris Sexton, Commissioner
Kevin Cunningham, Commissioner
Bud Owens, Commissioner

Annette Berry, County Clerk aberry@gordoncounty.org

TO: Board of County Commissioners

SUBJECT: Changes to the FY 2017-18 Recommended Annual Budgets

DATE: June 20, 2017

1. GEMA grant revenue budget increased for grant revision - \$5,347.

- 2. GEMA grant expenditures budget increased for grant revision and carryover. Emergency Management \$21,903.
- 3. Other pay for part-time employee and uniform expenditures budget increased. Magistrate Court \$3,492.
- 4. Other pay for Assistant County Administrator for Economic Development budget expenditures increased. County Administrator \$122,605.
- 5. Capital Outlay BB&T budget expenditures increased. Non-Departmental \$20,000.

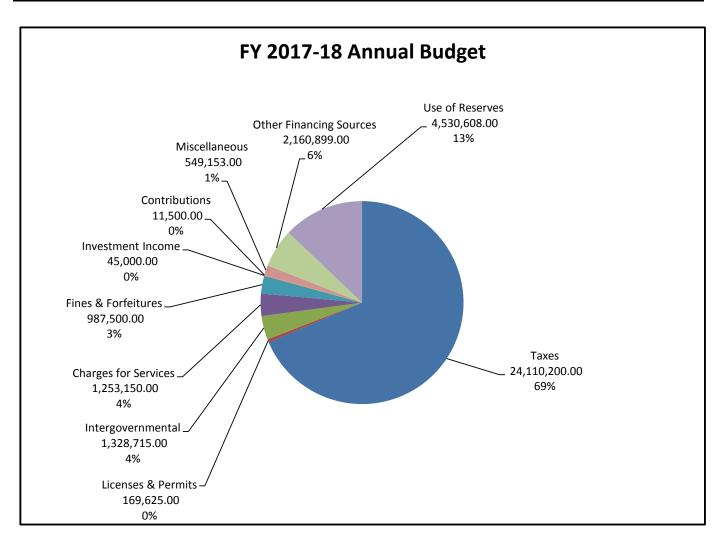


GENERAL FUND

The General Fund is used to account for all financial transactions of a general nature which are not accounted for in other funds. The General Fund is supported by revenues derived from taxes, licenses, permits, charges for services, fines, investments, and other sources. Services funded by the General Fund include general government, law enforcement and courts, and health and human services.

SUMMARY OF REVENUES

				FY 2017-18	FY 2017-18	
				Administrator's	Commission	% Change
Page	Revenue	FY 2015-16	FY 2016-17	Recommended	Approved	From
Number	Description	Actual	Budget	Budget	Budget	FY 2016-17
25	Taxes	24,782,965.21	23,962,527.00	24,110,200.00	24,110,200.00	0.62%
25	Licenses & Permits	227,279.50	189,525.00	169,625.00	169,625.00	-10.50%
25	Intergovernmental	1,499,089.40	1,156,267.00	1,323,368.00	1,328,715.00	14.91%
26	Charges for Services	1,392,522.73	1,332,700.00	1,253,150.00	1,253,150.00	-5.97%
27	Fines & Forfeitures	1,117,311.15	1,052,500.00	987,500.00	987,500.00	-6.18%
27	Investment Income	61,421.10	30,000.00	45,000.00	45,000.00	50.00%
27	Contributions	13,109.50	12,250.00	11,500.00	11,500.00	-6.12%
27	Miscellaneous	644,034.32	528,153.00	549,153.00	549,153.00	3.98%
27	Other Financing Sources	4,153,230.00	2,457,072.00	2,160,899.00	2,160,899.00	-12.05%
28	Use of Reserves	-	5,964,874.00	4,367,955.00	4,530,608.00	-24.05%
TOTAL	GF REVENUES	33,890,962.91	36,685,868.00	34,978,350.00	35,146,350.00	-4.20%



TAXES

				FY 2017-18	FY 2017-18	FY 2017-18
				Department's	Administrator's	Commission
Account	Revenue	FY 2015-16	FY 2016-17	Requested	Recommended	Approved
Number	Description	Actual	Budget	Budget	Budget	Budget
100 311100	REAL PROPERTY-CURRENT YEAR	14,599,007.89	14,100,000.00	14,500,000.00	14,500,000.00	14,500,000.00
100 311120	TIMBER	4,009.31	20,000.00	20,000.00	20,000.00	20,000.00
100 311200	REAL PROPERTY-PRIOR YEAR	560,344.02	600,000.00	500,000.00	500,000.00	500,000.00
100 311310	MOTOR VEHICLE	597,598.12	600,000.00	475,000.00	475,000.00	475,000.00
100 311315	MOTOR VEHICLE TITLE TAX	1,359,528.33	1,300,000.00	1,300,000.00	1,300,000.00	1,300,000.00
100 311320	MOBILE HOME	39,259.70	30,000.00	30,000.00	30,000.00	30,000.00
100 311340	INTANGIBLE	209,420.44	215,000.00	215,000.00	215,000.00	215,000.00
100 311391	RAILROAD EQUIP ADVALOREM TAX	18,760.88	17,000.00	17,000.00	17,000.00	17,000.00
100 311392	HEAVY EQUIPMENT TAX	1,796.36	200.00	200.00	200.00	200.00
	MOTOR VEHICLE-PRIOR YEAR	33,654.49	=	-	=	=
100 311420	MOBILE HOMES- PRIOR YEAR	12,706.26	7,000.00	7,000.00	7,000.00	7,000.00
100 311500	PROPERTY NOT ON DIGEST	417,700.62	171,327.00	171,000.00	171,000.00	171,000.00
100 311600	R/E TRANSFER	50,231.37	35,000.00	45,000.00	45,000.00	45,000.00
100 311750	FRANCHISE-CABLE TV	234,744.59	170,000.00	180,000.00	180,000.00	180,000.00
100 311790	FRANCHISE-OTHER	24,767.19	45,000.00	50,000.00	50,000.00	50,000.00
100 313101	LOST	5,497,137.60	5,350,000.00	5,450,000.00	5,450,000.00	5,450,000.00
100 313105	EXCISE TAX	518,465.76	550,000.00	550,000.00	550,000.00	550,000.00
100 314200	ALCOHOLIC BEVERAGE EXCISE	171,869.24	170,000.00	170,000.00	170,000.00	170,000.00
100 316300	FINANCIAL INSTITUTIONS	71,870.56	72,000.00	80,000.00	80,000.00	80,000.00
100 319110	INTEREST/PENALTY/FIFA	360,092.48	510,000.00	350,000.00	350,000.00	350,000.00
TOTAL TAXES	S	24,782,965.21	23,962,527.00	24,110,200.00	24,110,200.00	24,110,200.00

LICENSES & PERMITS

					FY 2017-18	FY 2017-18	FY 2017-18
					Department's	Administrator's	Commission
Ac	count	Revenue	FY 2015-16	FY 2016-17	Requested	Recommended	Approved
Nu	mber	Description	Actual	Budget	Budget	Budget	Budget
100	321110	LICENSES-BEER/WINE	31,000.00	30,000.00	31,000.00	31,000.00	31,000.00
100	321111	APPLICATION FEES-BEER/WINE	2,650.00	2,500.00	2,600.00	2,600.00	2,600.00
100	321701	LICENSES-JUNK,SCRAP,SALVAGE	25.00	25.00	25.00	25.00	25.00
100	322110	INSPECTION FEES	180,869.90	150,000.00	130,000.00	130,000.00	130,000.00
100	322931	LAND DISTURBING PERMITS	12,734.60	7,000.00	6,000.00	6,000.00	6,000.00
TOTA	L LICEN	SES & PERMITS	227,279.50	189,525.00	169,625.00	169,625.00	169,625.00

INTERGOVERNMENTAL

				FY 2017-18	FY 2017-18	FY 2017-18
				Department's	Administrator's	Commission
Account	Revenue	FY 2015-16	FY 2016-17	Requested	Recommended	Approved
Number	Description	Actual	Budget	Budget	Budget	Budget
100 331111	NATIONAL FOREST SERV LAW ENF	6,257.47	-	-	-	-
100 331114	ARC-TRAILS MASTER PLAN	=	35,000.00	35,000.00	35,000.00	35,000.00
100 331317	SEX OFFENDER GRANT	-	-	-	=	=
100 333000	FED GOV-PMT IN LIEU TAXES	281,894.85	275,000.00	265,000.00	265,000.00	265,000.00
100 334113	SECTION 5311 GRANT	92,171.85	100,555.00	203,331.00	203,331.00	203,331.00
	GEMA PERFORMANCE PAR	16,556.00	16,500.00	16,500.00	16,500.00	21,847.00
100 334114	EMA SUPPORT GRANT	-	-	-	-	-
100 334117	CASA	21,352.04	20,000.00	21,000.00	21,000.00	21,000.00
100 334119	STATE JUDGES GRANT-JUVENILE CT	35,373.60	35,300.00	35,300.00	35,300.00	35,300.00
100 334123	GEMA	4,596.65	-	-	-	1
100 334316	HAZARD MITIGATION PLAN	-	-	-	-	1
100 334320	GA DOT	575,950.22	572,912.00	734,100.00	734,100.00	734,100.00
100 334327	DCA-CDBG GRANT	464,936.72	100,000.00	-	=	-
100 334328	GA DOT 5311	-	-	13,137.00	13,137.00	13,137.00
100 334330	VARIOUS GRANTS	-	1,000.00	-	-	-
TOTAL INTER	RGOVERNMENTAL	1,499,089.40	1,156,267.00	1,323,368.00	1,323,368.00	1,328,715.00

CHARGES FOR SERVICES

					FY 2017-18	FY 2017-18	FY 2017-18
					Department's	Administrator's	Commission
Acc	ount	Revenue	FY 2015-16	FY 2016-17	Requested	Recommended	Approved
	nber	Description	Actual	Budget	Budget	Budget	Budget
100		COURT COSTS,FEES, AND CHARGES	89,459.97	90,000.00	75,000.00	75,000.00	75,000.00
100		VITAL RECORDS-PROBATE COURT	83,195.00	70,000.00	75,000.00	75,000.00	75,000.00
100		PRE-TRIAL DIVERSION FEES	13,535.00	10,000.00	10,000.00	10,000.00	10,000.00
100		RECORDING FEES	121,863.10	125,000.00	125,000.00	125,000.00	125,000.00
100		ZONING & VARIANCE FEES	4,500.00	3,000.00	5,000.00	5,000.00	5,000.00
100		PLAT REVIEW FEES	1,100.00	1,000.00	1,000.00	1,000.00	1,000.00
100	341390		9,146.55	2,000.00	1,000.00	1,000.00	1,000.00
100		CITY OF RESACA-POLICE PROTECT	99,999.96	100,000.00	100,000.00	100,000.00	100,000.00
100		PRINTING & DUPLICATING SERV	11,436.85	10,000.00	10,000.00	10,000.00	10,000.00
100		ELECTION QUALIFYING FEES	9,847.54	-	-	-	-
100		ELECTIONS-CITIES REIMBURSEMENT	-	-	-	-	-
100		COMMISSIONS ON TAX COLLECTIONS	593,530.27	575,000.00	575,000.00	575,000.00	575,000.00
100		MOTOR VEHICLE TITLE FEE	36,279.12	30,000.00	30,000.00	30,000.00	30,000.00
100		SOC SEC INCENTIVE PMTS-JAIL	13,800.00	15,000.00	15,000.00	15,000.00	15,000.00
100		RESTITUTION	1,816.36	2,000.00	1,000.00	1,000.00	1,000.00
100		COMMISSIONS-VENDING MACH	672.54	700.00	700.00	700.00	700.00
100		ACCIDENT REPORTS-SHERIFF	-	-	-	-	-
100		INCIDENT REPORTS-SHERIFF	-	-	-	-	-
100		SERVING LEGAL PAPERS,ETC-SHER	14,440.00	12,500.00	10,500.00	10,500.00	10,500.00
100		TRANSPORT/EXTRADICTION	108.00	400.00	100.00	100.00	100.00
100		CRIMINAL HISTORIES-SHERIFF	6,060.00	5,000.00	5,000.00	5,000.00	5,000.00
100		SEX OFFENDER	1,750.00	2,500.00	2,000.00	2,000.00	2,000.00
100		INMATE HOUSING FEES-STATE	1,385.00	1,500.00	2,000.00	2,000.00	2,000.00
100		INMATE HOUSING FEE-LOCAL	49,510.00	75,000.00	20,000.00	20,000.00	20,000.00
100		STREET REPAIRS	2,677.50	2,000.00	2,500.00	2,500.00	2,500.00
100		SALE OF PIPE,LUMBER,ETC	13,148.29	10,000.00	10,000.00	10,000.00	10,000.00
100		SALE OF SCRAP STEEL	2,220.97	3,000.00	1,000.00	1,000.00	1,000.00
100		ANIMAL CONTROL FEES	41,284.00	35,000.00	37,000.00	37,000.00	37,000.00
100		CHILD SUPPORT FEES	6,151.00	6,000.00	6,000.00	6,000.00	6,000.00
100		SHERIFF-MISCELLANEOUS CHA	478.33	1,200.00	1,000.00	1,000.00	1,000.00
100	346901	INDIGENT APPLIC FEE - CLK	6,769.30	7,000.00	5,000.00	5,000.00	5,000.00
100		CAMPING FEES-SALACOA	15,492.00	15,000.00	15,000.00	15,000.00	15,000.00
100	347202	FISHING FEES-SALACOA	2,777.89	2,500.00	2,500.00	2,500.00	2,500.00
100	347203	SWIMMING FEES - SALACOA	6,350.10	5,000.00	5,000.00	5,000.00	5,000.00
100	347204	BOAT RENTAL - SALACOA	3,446.73	2,000.00	2,500.00	2,500.00	2,500.00
100	347205	CONCESSIONS-SALACOA	21.50	-	50.00	50.00	50.00
100		GATE FEES	8,408.65	10,000.00	5,000.00	5,000.00	5,000.00
100		PROGRAM FEES	79,726.53	70,000.00	70,000.00	70,000.00	70,000.00
100	347601	PROGRAM FEES- SALACOA	480.00	300.00	300.00	300.00	300.00
100	347901	CONCESSIONS REVENUE	23,204.35	20,000.00	18,000.00	18,000.00	18,000.00
100		PICTURES	3,072.00	3,000.00	1,000.00	1,000.00	1,000.00
100	347905	COMMUNITY ROOM RENTAL	13,378.33	10,000.00	8,000.00	8,000.00	8,000.00
100	349300	BAD CHECK FEES	-	100.00	-	-	-
TOTA	L CHAI	RGES FOR SERVICES	1,392,522.73	1,332,700.00	1,253,150.00	1,253,150.00	1,253,150.00

FINES AND FORFEITURES

				FY 2017-18	FY 2017-18	FY 2017-18
				Department's	Administrator's	Commission
Account	Revenue	FY 2015-16	FY 2016-17	Requested	Recommended	Approved
Number	Description	Actual	Budget	Budget	Budget	Budget
100 351110	SUPERIOR	185,937.14	220,000.00	150,000.00	150,000.00	150,000.00
100 351130	MAGISTRATE	131,330.21	150,000.00	135,000.00	135,000.00	135,000.00
100 351150	JUVENILE	2,336.11	2,500.00	2,500.00	2,500.00	2,500.00
100 351170	PROBATE COURT	772,272.69	650,000.00	675,000.00	675,000.00	675,000.00
100 352100	BOND	25,435.00	30,000.00	25,000.00	25,000.00	25,000.00
TOTAL FINES	AND FORFEITURES	1,117,311.15	1,052,500.00	987,500.00	987,500.00	987,500.00

INVESTMENT INCOME

				FY 2017-18	FY 2017-18	FY 2017-18
				Department's	Administrator's	Commission
Account	Revenue	FY 2015-16	FY 2016-17	Requested	Recommended	Approved
Number	Description	Actual	Budget	Budget	Budget	Budget
100 361000	INTEREST REVENUES	61,421.10	30,000.00	45,000.00	45,000.00	45,000.00
TOTAL INVESTMENT INCOME		61,421.10	30,000.00	45,000.00	45,000.00	45,000.00

CONTRIBUTIONS

				FY 2017-18	FY 2017-18	FY 2017-18
				Department's	Administrator's	Commission
Account	Revenue	FY 2015-16	FY 2016-17	Requested	Recommended	Approved
Number	Description	Actual	Budget	Budget	Budget	Budget
100 370004	CONTRIBUTIONS-RECREATION	12,009.50	10,000.00	10,000.00	10,000.00	10,000.00
100 370010	CONTRIBUTIONS-VARIOUS	100.00	1,250.00	500.00	500.00	500.00
100 370012	CONTRIBUTIONS-LIFESAVER	1,000.00	1,000.00	1,000.00	1,000.00	1,000.00
TOTAL CONTR	IBUTIONS	13,109.50	12,250.00	11,500.00	11,500.00	11,500.00

MISCELLANEOUS

				FY 2017-18	FY 2017-18	FY 2017-18
				Department's	Administrator's	Commission
Account	Revenue	FY 2015-16	FY 2016-17	Requested	Recommended	Approved
Number	Description	Actual	Budget	Budget	Budget	Budget
100 341395	GORDON COUNTY DEVELOPMENT	55,000.00	-	-	-	-
100 382002	RENT-CELL TOWER	28,061.52	27,000.00	28,000.00	28,000.00	28,000.00
100 382004	RENT-DFACS BUILDING	316,015.83	316,000.00	316,000.00	316,000.00	316,000.00
100 382006	RENT-AG	90,153.00	90,153.00	90,153.00	90,153.00	90,153.00
100 389002	TELEPHONE COMMISSIONS-SHERIFF	64,925.65	60,000.00	65,000.00	65,000.00	65,000.00
100 389003	COMMISSARY COMMISSIONS-JAIL	52,836.78	30,000.00	45,000.00	45,000.00	45,000.00
100 389010	GEORGE CHAMBER PROJ RE	34,558.14	-	1	-	-
100 389099	MISCELLANEOUS	2,483.40	5,000.00	5,000.00	5,000.00	5,000.00
TOTAL MISCEI	LANEOUS	644,034.32	528,153.00	549,153.00	549,153.00	549,153.00

OTHER FINANCING SOURCES

					FY 2017-18	FY 2017-18	FY 2017-18
					Department's	Administrator's	Commission
Acco	ount	Revenue	FY 2015-16	FY 2016-17	Requested	Recommended	Approved
Num	nber	Description	Actual	Budget	Budget	Budget	Budget
100	391002	OPER. TRANS FROM ROAD PROJECT	2,112,549.00	2,027,088.00	1,865,899.00	1,865,899.00	1,865,899.00
100	391003	OPER. TRANS FROM 2012 SPLOST	-	-	1	-	-
100	391005	OPERATING TRANS IN-LANDFILL EN	100,000.00	100,000.00	100,000.00	100,000.00	100,000.00
100	391009	OPERATING TRANS IN-CHERT	135,000.00	50,000.00	50,000.00	50,000.00	50,000.00
100	391100	OPERATING TRANSFERS IN-OTHER	-	135,000.00	135,000.00	135,000.00	135,000.00
100	392100	SALE OF GENERAL FIXED ASSETS	5,681.00	10,000.00	7,500.00	7,500.00	7,500.00
100	392200	COMPENSATION FOR LOSS OF GFA	-	5,000.00	2,500.00	2,500.00	2,500.00
100	393604	REVENUE BOND SERIES 201	1,800,000.00	-	-	-	-
100	393606	BOND REFUNDING	-	129,984.00	-	-	-
TOTAL	OTHER	FINANCING SOURCES	4,153,230.00	2,457,072.00	2,160,899.00	2,160,899.00	2,160,899.00

USE OF RESERVES

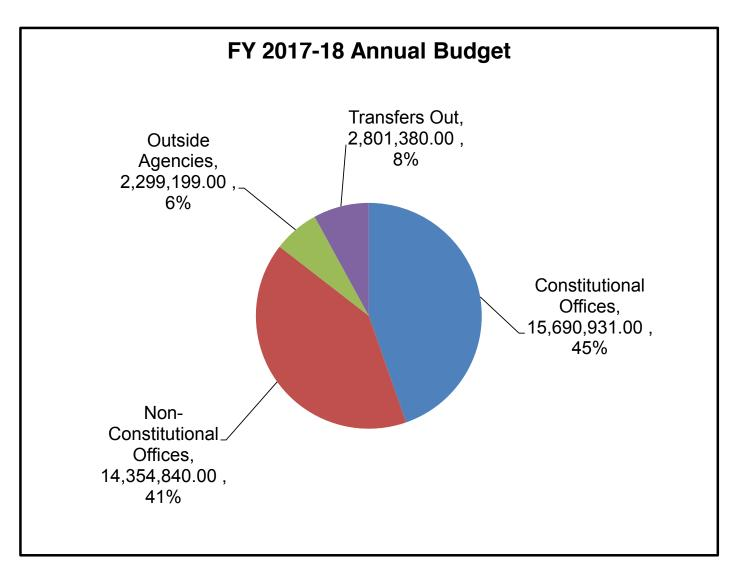
					FY 2017-18	FY 2017-18	FY 2017-18
					Department's	Administrator's	Commission
Α	ccount	Revenue	FY 2015-16	FY 2016-17	Requested	Recommended	Approved
N	umber	Description	Actual	Budget	Budget	Budget	Budget
		USE OF RESERVES	-	5,964,874.00	5,967,943.00	4,367,955.00	4,530,608.00
TOTAL USE OF RESERVES		-	5,964,874.00	5,967,943.00	4,367,955.00	4,530,608.00	

TOTAL GENERAL FUND REVENUES

				FY 2017-18	FY 2017-18	FY 2017-18
				Department's	Administrator's	Commission
Account	Revenue	FY 2015-16	FY 2016-17	Requested	Recommended	Approved
Number	Description	Actual	Budget	Budget	Budget	Budget
TOTAL GF REVENUES		33,890,962.91	36,685,868.00	36,578,338.00	34,978,350.00	35,146,350.00



				FY 2017-18	FY 2017-18	
				Administrator's	Commission	% Change
Page	Expenditure	FY 2015-16	FY 2016-17	Recommended	Approved	From
Number	Description	Actual	Budget	Budget	Budget	FY 2016-17
30	Constitutional Offices	13,237,665.69	16,183,991.00	15,687,439.00	15,690,931.00	-3.05%
31	Non-Constitutional Offices	13,868,439.75	15,685,590.00	14,190,332.00	14,354,840.00	-8.48%
32	Outside Agencies	1,928,340.29	2,000,417.00	2,299,199.00	2,299,199.00	14.94%
32	Transfers Out	2,804,732.00	2,815,870.00	2,801,380.00	2,801,380.00	-0.51%
TOTAL	GF EXPENDITURES	31,839,177.73	36,685,868.00	34,978,350.00	35,146,350.00	-4.20%



CONSTITUTIONAL OFFICES

				FY 2017-18	FY 2017-18	
				Administrator's	Commission	% Change
Page	Expenditure	FY 2015-16	FY 2016-17	Recommended	Approved	From
Number	Description	Actual	Budget	Budget	Budget	FY 2016-17
33-35	Probate Court	443,770.41	459,377.00	481,857.00	481,857.00	4.89%
36-38	Juvenile Court	556,981.95	665,723.00	674,307.00	674,307.00	1.29%
39-41	Juvenile Court - Adjust Program	66,859.70	98,383.00	99,705.00	99,705.00	1.34%
42-44	Superior Court	357,479.26	392,144.00	390,683.00	390,683.00	-0.37%
45-47	Magistrate Court	491,228.17	539,336.00	563,819.00	567,311.00	5.19%
48-50	Clerk of Superior Court	642,430.25	756,648.00	706,480.00	706,480.00	-6.63%
51-53	District Attorney	387,683.13	429,000.00	432,664.00	432,664.00	0.85%
54-56	Tax Commissioner	795,108.33	952,087.00	952,788.00	952,788.00	0.07%
57-59	Coroner	72,997.60	89,829.00	90,467.00	90,467.00	0.71%
60-63	Sheriff's Office	5,567,640.76	6,335,256.00	6,287,187.00	6,287,187.00	-0.76%
64-67	County Jail	3,855,486.13	5,466,208.00	5,007,482.00	5,007,482.00	-8.39%
TOTAL (CONSTITUTIONAL OFFICES	13,237,665.69	16,183,991.00	15,687,439.00	15,690,931.00	-3.05%

NON-CONSTITUTIONAL OFFICES

				FY 2017-18	FY 2017-18	
				Administrator's	Commission	% Change
Page	Expenditure	FY 2015-16	FY 2016-17	Recommended		From
Page Number	Description	Actual	Budget	Budget	Approved Budget	FY 2016-17
	Non-Departmental	3,078,501.00	3,248,260.00	1,519,395.00	1,539,395.00	
68-70 71-73	·					-52.61% -9.68%
	Bd. of County Commissioners	192,502.20	220,727.00	199,361.00	199,361.00	
74-76	County Attorney	118,665.72	162,093.00	181,862.00	181,862.00	12.20%
77-79	County Clerk	80,790.45	86,125.00	87,688.00	87,688.00	1.81%
80-82	Human Resources	200,450.05	215,294.00	220,432.00	220,432.00	2.39%
83-85	Finance Department	587,148.54	666,525.00	669,160.00	669,160.00	0.40%
86-88	Information Technology Dept.	367,772.55	402,275.00	439,544.00	439,544.00	9.26%
89-91	County Administrator	178,662.04	229,393.00	233,642.00	356,247.00	55.30%
92-94	Bd. of Election & Voter Reg.	171,237.15	219,385.00	204,603.00	204,603.00	-6.74%
95-97	Tax Assessor	578,145.69	691,038.00	692,876.00	692,876.00	0.27%
	Extension Service	134,990.80	145,163.00	136,889.00	136,889.00	-5.70%
	Buildings & Grounds Dept.	625,573.88	752,992.00	795,131.00	795,131.00	5.60%
	Emergency Management	183,220.92	199,665.00	222,293.00	244,196.00	22.30%
	Building Inspection Dept.	206,337.77	231,161.00	261,765.00	261,765.00	13.24%
112-114	Planning and Zoning Comm.	4,131.25	6,243.00	7,243.00	7,243.00	16.02%
115-117	Ag Service Center & Livestock	46,902.04	69,900.00	70,100.00	70,100.00	0.29%
118-121	Animal Control	299,012.86	299,450.00	318,640.00	318,640.00	6.41%
122-124	Ordinance Enforcement	50,125.95	83,948.00	91,952.00	91,952.00	9.53%
125-128	Public Works Department	4,753,886.14	5,219,923.00	5,323,285.00	5,323,285.00	1.98%
129-131	Fleet Management	396,669.99	427,932.00	434,811.00	434,811.00	1.61%
132-134	Public Defenders Office	236,797.17	288,263.00	294,878.00	294,878.00	2.29%
135-137	Historic Preservation Comm.	3,987.36	6,518.00	6,518.00	6,518.00	0.00%
138-140	Planning & Development Dept.	61,265.44	97,818.00	110,638.00	110,638.00	13.11%
141-143	Senior Citizens Center	117,332.41	123,246.00	148,385.00	148,385.00	20.40%
144-146	Battlefield Parks	26,772.92	88,890.00	54,650.00	54,650.00	-38.52%
147-149	Salacoa Creek Park	143,123.98	153,026.00	155,543.00	155,543.00	1.64%
150-153	Parks & Recreation Dept.	917,762.16	1,234,892.00	1,186,201.00	1,186,201.00	-3.94%
	Geographic Information Office	106,671.32	115,445.00	122,847.00	122,847.00	6.41%
	NON-CONSTITUTIONAL	13,868,439.75	15,685,590.00	14,190,332.00	14,354,840.00	-8.48%

OUTSIDE AGENCIES

				FY 2017-18	FY 2017-18	
				Administrator's	Commission	% Change
Page	Expenditure	FY 2015-16	FY 2016-17	Recommended	Approved	From
Number	Description	Actual	Budget	Budget	Budget	FY 2016-17
157-161	Health Department	404,976.92	405,262.00	405,262.00	405,262.00	0.00%
157-161	School Nurse Program	68,250.00	68,250.00	68,250.00	68,250.00	0.00%
157-161	Ambulance Service	313,999.99	314,000.00	314,000.00	314,000.00	0.00%
157-161	Georgia State Patrol	9,029.76	1,000.00	-	-	-100.00%
157-161	Meals on Wheels	3,276.00	3,276.00	3,276.00	3,276.00	0.00%
157-161	DFACS	44,563.00	44,563.00	44,563.00	44,563.00	0.00%
157-161	Calhoun Recreation	403,844.00	415,960.00	428,439.00	428,439.00	3.00%
157-161	Arts Council	4,550.00	4,550.00	4,550.00	4,550.00	0.00%
157-161	Fair Association	4,550.00	4,550.00	4,550.00	4,550.00	0.00%
157-161	Library	223,819.59	239,037.00	250,308.00	250,308.00	4.72%
	Georgia Forestry Commission	10,500.00	10,500.00	10,500.00	10,500.00	0.00%
157-161	DNR-Law Enforcement Division	357.65	1,200.00	500.00	500.00	-58.33%
157-161	GC Development Authority	110,000.00	110,000.00	110,000.00	110,000.00	0.00%
157-161	Airport Authority	148,781.00	148,781.00	298,781.00	298,781.00	100.82%
157-161		9,919.00	9,919.00	9,919.00	9,919.00	0.00%
157-161	Prevent Child Abuse GC, Inc.	5,000.00	5,000.00	5,000.00	5,000.00	0.00%
	Winners Club	4,550.00	4,550.00	4,550.00	4,550.00	0.00%
157-161	G. Chambers Resource Ctr.	8,908.00	8,908.00	8,908.00	8,908.00	0.00%
	5311 Transportation Program	149,465.38	201,111.00	327,843.00	327,843.00	63.02%
TOTAL (OUTSIDE AGENCIES	1,928,340.29	2,000,417.00	2,299,199.00	2,299,199.00	14.94%

TRANSFERS OUT

				FY 2017-18	FY 2017-18	
				Administrator's	Commission	% Change
Page	Expenditure	FY 2015-16	FY 2016-17	Recommended	Approved	From
Number	Description	Actual	Budget	Budget	Budget	FY 2016-17
-	E-911 Fund	701,033.00	570,215.00	548,543.00	548,543.00	-3.80%
-	Fire Fund	2,103,699.00	2,245,655.00	2,141,329.00	2,141,329.00	-4.65%
-	Drug Abuse Treatment Fund	-	ı	60,000.00	60,000.00	-
-	Victim-Witness Assistance Fund	-	ı	51,508.00	51,508.00	-
TOTAL 7	TRANSFERS OUT	2,804,732.00	2,815,870.00	2,801,380.00	2,801,380.00	-0.51%

TOTAL GENERAL FUND EXPENDITURES

TOTAL (GF EXPENDITURES	31,839,177.73	36,685,868.00	34,978,350.00	35,146,350.00	-4.20%
	Description	Actual	Budget	Budget	Budget	FY 2016-17
	Expenditure	FY 2015-16	FY 2016-17	Recommended	Approved	From
				Administrator's	Commission	% Change
				FY 2017-18	FY 2017-18	



GENERAL FUND

Departmental Budgets of the Constitutional Offices, Non-Constitutional Offices, & Outside Agencies

The voters elect the Judge of the Probate Court for four year terms. The Probate Court is responsible for probating wills, appointing guardians of minors and incompetent persons, issuing marriage licenses, and issuing firearm, fireworks, and explosive permits. In addition, this elected office is also responsible for recording birth, death, and marriage certificates as the state appointed custodian of vital records for the county, hearing misdemeanor traffic cases, game and fish cases, and drug cases, and collecting county and state traffic fines. This elected official also administers oaths to public officers, files, approves, and records bonds of public officers, and administers estate matters.

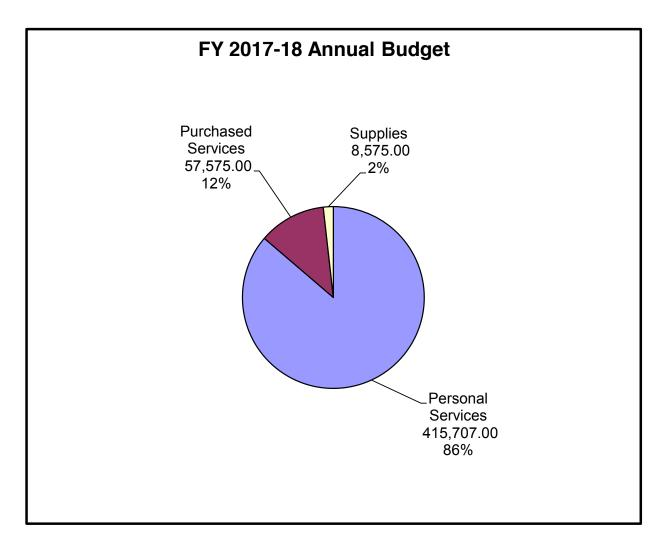
STAFFING PLAN

Position Title	FY 2015-16	FY 2016-17	FY 2017-18
Probate Court Judge (Elected)	1	1	1
Deputy Clerk	1	1	1
Clerk	1	3	3
Part-time Clerk	1	1	1
Probation Supervisor	2	ı	-
TOTAL POSITIONS	6	6	6

FY 2017-18 BUDGET HIGHLIGHTS

• Contract Attorney expenditure increased due to a greater number of defendants requesting legal representation - \$12,000.

			FY 2017-18	FY 2017-18	
			Administrator's	Commission	% Change
Expenditure	FY 2015-16	FY 2016-17	Recommended	Approved	From
Description	Actual	Budget	Budget	Budget	FY 2016-17
Personal Services	385,683.53	406,727.00	415,707.00	415,707.00	2.21%
Purchased Services	42,253.64	44,975.00	57,575.00	57,575.00	28.02%
Supplies	15,833.24	7,675.00	8,575.00	8,575.00	11.73%
Capital Outlay	-	ı	-	ı	-
TOTAL EXPENDITURES	443,770.41	459,377.00	481,857.00	481,857.00	4.89%



TOTAL PROBATE COURT

				FY 2017-18	FY 2017-18	FY 2017-18		
				Department's	Administrator's	Commission		
Account	Expenditure	FY 2015-16	FY 2016-17	Requested	Recommended	Approved		
Number	Description	Actual	Budget	Budget	Budget	Budget		
					3.5			
PERSONAL SERVICES								
404 511100	REGULAR EMPLOYEES SALARIES	104,643.56	281,502.00	284,256.00	287,869.00	287,869.00		
404 511101	REGULAR HOURLY EMPLOYEES	132,213.80	=	=	-	-		
	PART-TIME SALARIES	20,523.99	-	-	-	-		
	VACATION PAY	11,817.25	-	-	-	-		
	SICK PAY	1,786.27	-	-	-	-		
	HOLIDAY PAY	5,758.76	-	-	-	-		
	LONGEVITY PAY	1,245.00	1,315.00	1,390.00	1,390.00	1,390.00		
	OTHER PAY	1,284.48	-	-	-	-		
	GROUP INSURANCE	77,419.62	94,054.00	95,935.00	95,935.00	95,935.00		
	FICA CONTRIBUTIONS	21,242.44	22,220.00	22,436.00	22,725.00	22,725.00		
	RETIREMENT CONTRIBUTIONS	7,748.36	7,636.00	7,635.00	7,788.00	7,788.00		
TOTAL PERS	ONAL SERVICES	385,683.53	406,727.00	411,652.00	415,707.00	415,707.00		
	D SERVICES							
	ATTORNEY	31,209.00	28,000.00	40,000.00	40,000.00	40,000.00		
	R&M-BUILDINGS	-	-	-	-	-		
	R&M-MACHINERY	575.00	3,675.00	3,675.00	3,675.00	3,675.00		
	R&M-FURNITURE & FIXTURES	-	300.00	300.00	300.00	300.00		
	RENTAL OF EQUIPMENT & VEHICLES	2,286.67	2,500.00	2,500.00	2,500.00	2,500.00		
	COMMTELEPHONE	3,364.61	3,500.00	3,500.00	3,500.00	3,500.00		
	COMMPOSTAGE PRINTING AND BINDING	1,168.92 440.00	1,400.00 750.00	1,400.00 750.00	1,400.00 750.00	1,400.00 750.00		
	TRAVEL	2.049.80	1,600.00	3,200.00	3,200.00	3,200.00		
404 523601		525.00	450.00	450.00	450.00	450.00		
	WITNESS FEES	525.00	300.00	300.00	300.00	300.00		
	EDUCATION AND TRAINING	634.64	2,500.00	1,500.00	1,500.00	1,500.00		
101	HASED SERVICES	42.253.64	44,975.00	57.575.00	57.575.00	57,575.00		
SUPPLIES		,		,,,,,,,,,,,,,,,,,,,,,,,,,,,,,,,,,,,,,,,	. ,,			
	OFFICE SUPPLIES OPERATIONAL SUPPLIES	2,529.86	3,100.00	3,100.00	3,100.00	3,100.00		
	BOOKS AND PERIODICALS	84.96	500.00 500.00	500.00 1.400.00	500.00 1.400.00	500.00		
	SMALL EQUIPMENT	1,625.69 10,269.06	2,000.00	1,400.00 2,000.00	,	1,400.00 2,000.00		
	SMALL EQUIPMENT-COMPUTER	10,269.06	2,000.00 875.00	2,000.00 875.00	2,000.00 875.00	2,000.00 875.00		
	OTHER SUPPLIES	510.93	700.00	700.00	700.00	700.00		
TOTAL SUPP		15,833.24	7.675.00	8,575.00	8,575.00			
CAPITAL O		15,833.24	7,075.00	6,575.00	6,575.00	8,575.00		
		-	=	-	-	-		
TOTAL CAPIT	AL OUTLAY	-	-	-	-	-		

443,770.41

459,377.00

477,802.00

481,857.00

481,857.00



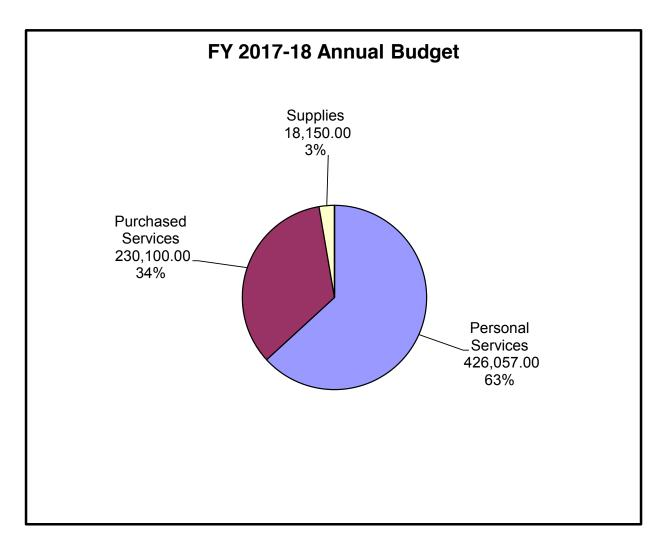
The four Superior Court Judges appoint the Judge of the Juvenile Court that is a branch of the Superior Court for a four year term. The Juvenile Court is responsible for hearing juvenile delinquency cases, child abuse and neglect cases, and juvenile traffic offense cases. In addition, the Judge of the Juvenile Court is the chairman of the Child Abuse Protocol, which is an organization that attempts to have all child abuse cases reported and prosecuted. This court also administers CASA, (Court Appointed Special Advocate) which is a state and privately funded organization of private volunteer citizens appointed by the Juvenile Court Judge who monitors, evaluates, and provides reports about a child's case.

Position Title	FY 2015-16	FY 2016-17	FY 2017-18
Juvenile Court Judge (Part-time)	1	1	1
Court Administrator	1	1	1
Senior Probation Officer	1	1	1
Probation Officer (Part-time)	1	1	1
Clerk	2	2	2
Deputy Clerk For CASA	1	1	1
TOTAL POSITIONS	7	7	7

FY 2017-18 BUDGET HIGHLIGHTS

No significant change from the previous fiscal year budget.

			FY 2017-18	FY 2017-18	
			Administrator's	Commission	% Change
Expenditure	FY 2015-16	FY 2016-17	Recommended	Approved	From
Description	Actual	Budget	Budget	Budget	FY 2016-17
Personal Services	407,929.14	417,673.00	426,057.00	426,057.00	2.01%
Purchased Services	143,245.80	229,450.00	230,100.00	230,100.00	0.28%
Supplies	5,807.01	18,600.00	18,150.00	18,150.00	-2.42%
Capital Outlay	-	ı	-	ı	-
TOTAL EXPENDITURES	556,981.95	665,723.00	674,307.00	674,307.00	1.29%



				E) / 00 17 10	E) (00 4 7 4 0 1	E)/ 00.47 40	
				FY 2017-18	FY 2017-18	FY 2017-18	
				Department's	Administrator's	Commission	
Account	Expenditure	FY 2015-16	FY 2016-17	Requested	Recommended	Approved	
Number	Description	Actual	Budget	Budget	Budget	Budget	
PERSONAL	PERSONAL SERVICES						
	REGULAR EMPLOYEES SALARIES	272,446.07	297,569.00	297,568.00	303,487.00	303,487.00	
	VACATION PAY	15,074.33	-	-	-	-	
	SICK PAY	5,006.25	-	-	-	-	
	HOLIDAY PAY	7,973.49	-	- 4 070 00	-	- 4.070.00	
	LONGEVITY PAY OTHER PAY	1,680.00 1.640.52	1,875.00	1,973.00	1,973.00	1,973.00	
	GROUP INSURANCE	73,584.72	83,720.00	85,395.00	85,395.00	85,395.00	
	FICA CONTRIBUTIONS	23,124.88	23,732.00	23,740.00	24,209.00	24,209.00	
	RETIREMENT CONTRIBUTIONS	7,398.88	10,777.00	10,777.00	10,993.00	10,993.00	
	ONAL SERVICES	407,929.14	417,673.00	419,453.00	426,057.00	426,057.00	
TOTALTERIO	SHAL CLITTICLS	401,020.14	417,070.00	410,400.00	420,007.00	420,007.00	
	D SERVICES						
	ATTORNEY-INDIGENT	98,575.10	160,000.00	160,000.00	160,000.00	160,000.00	
	MEDICAL COURT DEPORTING	-	1,500.00	1,500.00	1,500.00	1,500.00	
	COURT REPORTING INTERPRETING	760.32 5,844.29	5,000.00 6,500.00	5,000.00 6,500.00	5,000.00 6,500.00	5,000.00 6,500.00	
	R&M-MACHINERY	5,844.29	2,500.00	2.500.00	2,500.00	2,500.00	
	R&M-VEHICLES	699.81	2,500.00	2,500.00	2,500.00	2,500.00	
	RENTAL OF EQUIPMENT & VEHICLES	1.666.80	2,500.00	2,500.00	2,500.00	2,500.00	
	COMMTELEPHONE	746.42	1,500.00	1,500.00	1,500.00	1,500.00	
	COMMPOSTAGE	1,138.13	2,500.00	2,500.00	2,500.00	2.500.00	
	ADVERTISING		500.00	500.00	500.00	500.00	
	PRINTING AND BINDING	809.84	1,200.00	1,200.00	1,200.00	1,200.00	
	TRAVEL	6,897.78	7,000.00	7,500.00	7,500.00	7,500.00	
405 523540	TRAVEL-CASA	623.68	2,500.00	2,500.00	2,500.00	2,500.00	
405 523601		782.00	1,250.00	1,400.00	1,400.00	1,400.00	
	WITNESS FEES	125.00	1,000.00	1,000.00	1,000.00	1,000.00	
	EDUCATION AND TRAINING	1,276.63	4,000.00	4,000.00	4,000.00	4,000.00	
	CONTRACT LABOR-GENERAL	20,000.00	20,000.00	20,000.00	20,000.00	20,000.00	
	CONTRACT LABOR-JUDGE PRO TEMP	3,300.00	7,500.00	7,500.00	7,500.00	7,500.00	
TOTAL PURC	HASED SERVICES	143,245.80	229,450.00	230,100.00	230,100.00	230,100.00	
SUPPLIES							
	OFFICE SUPPLIES	2,628.05	5,000.00	5,000.00	5,000.00	5,000.00	
	OPERATIONAL SUPPLIES	1,162.15	2,150.00	2,150.00	2,150.00	2,150.00	
	OPER. SUPPLIES-COMM SERV/WRK DETAIL	-	1,000.00	1,000.00	1,000.00	1,000.00	
	TIRES/TUBES	-	600.00	600.00	600.00	600.00	
	GASOLINE/DIESEL BOOKS AND PERIODICALS	481.11	2,000.00	1,500.00 1,000.00	1,500.00	1,500.00	
	SMALL EQUIPMENT	849.14	1,000.00 3,500.00	1,000.00 3,500.00	1,000.00 3,500.00	1,000.00 3,500.00	
	SMALL EQUIPMENT-COMPUTERS	-	1,750.00	1,750.00	3,500.00 1,750.00	1,750.00	
	OTHER SUPPLIES	<u> </u>	1,750.00	50.00	50.00	50.00	
	SPECIAL GEAR	-	100.00	100.00	100.00	100.00	
	OTHER SUPPLIES-CASA	686.56	1,500.00	1,500.00	1,500.00	1,500.00	
TOTAL SUPPL		5,807.01	18,600.00	18,150.00	18,150.00	18,150.00	
CAPITAL OL		3,301.101	10,000.00	10,100.00	10,100.00	10,100.00	
405 - 100	lo o vernoreo	i			<u> </u>		
	C.OVEHICLES	-	-	-	-	-	
TOTAL CAPIT	AL UUTLAY	-	-	-	-	-	
TOTAL JUVEN	NILE COURT	556,981.95	665,723.00	667,703.00	674,307.00	674,307.00	



ADJUST - Alternative to Detention of Juveniles Using Supervision and Treatment

ADJUST is a program of the Juvenile Court of Gordon County which provides a safe and accessible focal point for juveniles diverted from incarceration to be rehabilitated through an array of community services. It is based in the Gordon County Social Services Building where youth are required to meet three days a week from 3:00pm until 9:00pm. On Saturdays the youth are required to participate in community service which is supervised by ADJUST staff.

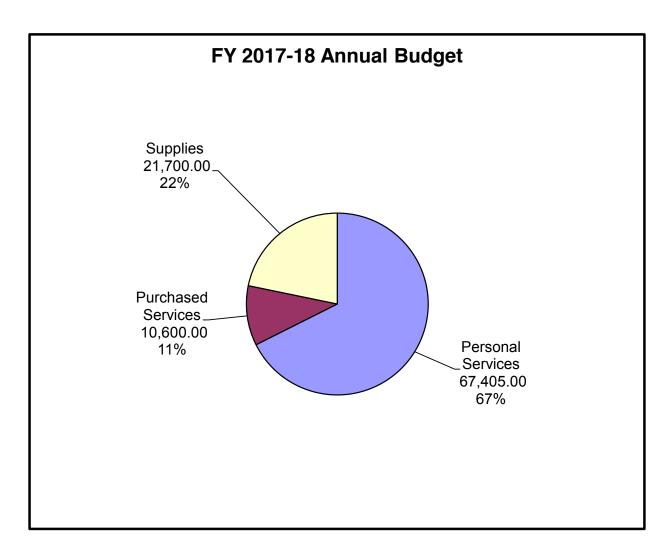
STAFFING PLAN

Position Title	FY 2015-16	FY 2016-17	FY 2017-18
Program Director (Part-time)	1	1	1
Assistant Program Director	1	1	1
TOTAL POSITIONS	2	2	2

FY 2017-18 BUDGET HIGHLIGHTS

• No significant change from the previous fiscal year budget.

			FY 2017-18	FY 2017-18	
			Administrator's	Commission	% Change
Expenditure	FY 2015-16	FY 2016-17	Recommended	Approved	From
Description	Actual	Budget	Budget	Budget	FY 2016-17
Personal Services	49,042.83	66,083.00	67,405.00	67,405.00	2.00%
Purchased Services	6,666.10	10,600.00	10,600.00	10,600.00	0.00%
Supplies	11,150.77	21,700.00	21,700.00	21,700.00	0.00%
Capital Outlay	-	ı	-	ı	-
TOTAL EXPENDITURES	66,859.70	98,383.00	99,705.00	99,705.00	1.34%



Account Expenditure Description Actual Budget					FY 2017-18	FY 2017-18	FY 2017-18
Number Description Actual Budget Budget Budget Budget Budget Budget PERSONAL SERVICES					Department's	Administrator's	Commission
### PERSONAL SERVICES 449		·					
449 511100 REGULAR EMPLOYEES SALARIES 17,866.76 46,170.00 47,089.00 47,089.00 47,089.00 47,089.00 449 511110 PART-TIME SALARIES 16,392.86	Number	Description	Actual	Budget	Budget	Budget	Budget
449 51110 PART-TIME SALARIES 16,392.86	PERSONAL	SERVICES					
449 511400 VACATION PAY			,	46,170.00	46,170.00	47,089.00	47,089.00
449 511500 SICK PAY						-	-
449 511600 HOLIDAY PAY 1,263.57				-	-	-	-
449 511700 LONGEVITY PAY	449 511500	SICK PAY	1,421.47	-	-	-	-
449 512100 GROUP INSURANCE 7,061.23 13,761.00 14,036.00 14,036.00 14,036.00 14,036.00 14,036.00 14,036.00 14,036.00 14,036.00 14,036.00 14,036.00 14,036.00 14,036.00 14,036.00 14,036.00 14,036.00 14,036.00 14,036.00 3,793.00 3,793.00 3,793.00 3,793.00 3,793.00 3,793.00 3,793.00 3,793.00 3,793.00 3,793.00 2,298.00 2,298.00 2,344.00 2,			1,263.57	ī	-	-	-
449 52210 DISPOSAL 340.00 1,100.00 1,100.00 1,100.00 1,000.00				135.00	143.00	143.00	143.00
449 512200 FICA CONTRIBUTIONS 2,932.69 3,719.00 3,719.00 3,793.00 3,793.00 3,793.00 3,793.00 3,793.00 3,793.00 2,344.00 2,344.00 2,344.00 2,344.00 2,344.00 2,344.00 2,344.00 2,344.00 2,344.00 2,344.00 2,344.00 2,344.00 2,344.00 2,344.00 2,344.00 2,344.00 2,344.00 2,344.00 3,793.00 66,366.00 67,405.0				=	-	-	-
449 52210 DISPOSAL 340.00 1,100.00 1,100.00 1,100.00 1,100.00 1,100.00 1,000.00 1,409 522210 R&M-BUILDINGS - 2,300.00							,
### TOTAL PERSONAL SERVICES ### 100			2,932.69		,	,	,
### PURCHASED SERVICES ### 522110 DISPOSAL			40.040.00				
449 522110 DISPOSAL 340.00	TOTAL PERS	UNAL SERVICES	49,042.83	66,083.00	66,366.00	67,405.00	67,405.00
449 522210 R&M-BUILDINGS - 3,000.00			340.00	1 100 00	1 100 00	1 100 00 I	1 100 00
449 523201 COMMTELEPHONE 6,326.10 6,500.00 8,000.00 8,000.00 8,000.00 449 523500 TRAVEL 2,500.00 1,000.00 1			-		-	- 1,100.00	-
449 523500 TRAVEL			6,326.10	,	8,000.00	8,000.00	8,000.00
### TOTAL PURCHASED SERVICES			-	-	2,500.00	1,000.00	1,000.00
SUPPLIES 449 531101 OFFICE SUPPLIES 1,191.79 2,000.00 2,000.00 2,000.00 2,000.00 449 531210 OPERATIONAL SUPPLIES 1,191.46 2,000.00 3,000.00 3,000.00 3,000.00 3,000.00 3,000.00 3,000.00 3,200.00 3,200.00 3,200.00 3,200.00 7,000.00 7,000.00 7,000.00 7,000.00 7,000.00 7,000.00 3,000.00 <t< th=""><td></td><td></td><td>-</td><td>-</td><td>1,000.00</td><td>500.00</td><td>500.00</td></t<>			-	-	1,000.00	500.00	500.00
449 531101 OFFICE SUPPLIES 1,191.79 2,000.00 3,000.00 3,000.00 3,000.00 3,000.00 3,000.00 3,000.00 3,000.00 3,000.00 3,000.00 3,000.00 3,000.00 2,000.00 3,000.00	TOTAL PURC	HASED SERVICES	6,666.10	10,600.00	12,600.00	10,600.00	10,600.00
449 531110 OPERATIONAL SUPPLIES 1,191.46 2,000.00 2,000.00 2,000.00 2,000.00 449 531210 WATER/SEWER 528.44 3,000.00 3,000.00 3,000.00 3,000.00 449 531220 NATURAL GAS 722.01 3,200.00 3,200.00 3,200.00 3,200.00 449 531230 ELECTRICITY 5,891.59 7,000.00 7,000.00 7,000.00 7,000.00 7,000.00 7,000.00 3							
449 531210 WATER/SEWER 528.44 3,000.00 3,000.00 3,000.00 3,000.00 3,000.00 3,000.00 3,000.00 3,000.00 3,000.00 3,200.00 3,200.00 3,200.00 3,200.00 3,200.00 3,200.00 3,200.00 3,200.00 3,200.00 7,000.00 7,000.00 7,000.00 7,000.00 7,000.00 7,000.00 7,000.00 7,000.00 7,000.00 3,000	449 531101	OFFICE SUPPLIES					2,000.00
449 531220 NATURAL GAS 722.01 3,200.00 3,200.00 3,200.00 3,200.00 449 531230 ELECTRICITY 5,891.59 7,000.00			,	,	,	,	,
449 531230 ELECTRICITY 5,891.59 7,000.00 7,000.00 7,000.00 7,000.00 7,000.00 7,000.00 7,000.00 7,000.00 7,000.00 3,000.00 3,000.00 3,000.00 3,000.00 3,000.00 3,000.00 1,500.00 1,500.00 1,500.00 1,500.00 1,500.00 1,500.00 21,700.00							
449 531600 SMALL EQUIPMENT 1,625.48 3,000.00 3,000.00 3,000.00 3,000.00 3,000.00 3,000.00 3,000.00 3,000.00 1,500.00 1,500.00 1,500.00 1,500.00 1,500.00 21,700.00							
449 531700 OTHER SUPPLIES - 1,500.00 1,500.00 1,500.00 1,500.00 TOTAL SUPPLIES 11,150.77 21,700.00 21,700.00 21,700.00 CAPITAL OUTLAY - - - - TOTAL CAPITAL OUTLAY - - TOTAL CAPI	449 531230	ELECTRICITY SMALL FOLIDMENT		,			,
TOTAL SUPPLIES 11,150.77 21,700.00 21,700.00 21,700.00 21,700.00 CAPITAL OUTLAY			1,025.46				
CAPITAL OUTLAY			11 150 77				
- - - - - -	TOTAL SOFF	LILU	11,130.77	21,700.00	21,700.00	21,700.00	21,700.00
TOTAL CAPITAL OUTLAY	CAPITAL O	UTLAY					
		<u> </u>	-	-	-	-	-
TOTAL JUVENILE COURT - ADJUST 66,859.70 98,383.00 100,666.00 99,705.00 99,705.00	TOTAL CAPIT	AL OUTLAY	-	-	-	-	-
TOTAL JUVENILE COURT - ADJUST 66,859.70 98,383.00 100,666.00 99,705.00 99,705.00							
	TOTAL JUVE	NILE COURT - ADJUST	66,859.70	98,383.00	100,666.00	99,705.00	99,705.00



The Superior Court, in the Cherokee Judicial Circuit that consists of Bartow and Gordon Counties, is the highest ranking court in the county with original and general trial jurisdiction. This court has original, exclusive, or concurrent jurisdiction of all civil and criminal cases. Specifically, the Superior Court has exclusive jurisdiction in felony and domestic relations cases, cases concerning title to land, adoptions except for such authority granted to juvenile courts, and equity cases. The Superior Court judges also conduct probation revocation hearings and validate voter approved bond issues. The Superior Court possesses appellate jurisdiction from judgments of the Probate and Magistrate Courts and this court is empowered to exercise general supervision over all inferior courts and to review and correct their judgments. Gordon County has four Superior Court judges elected to four year terms.

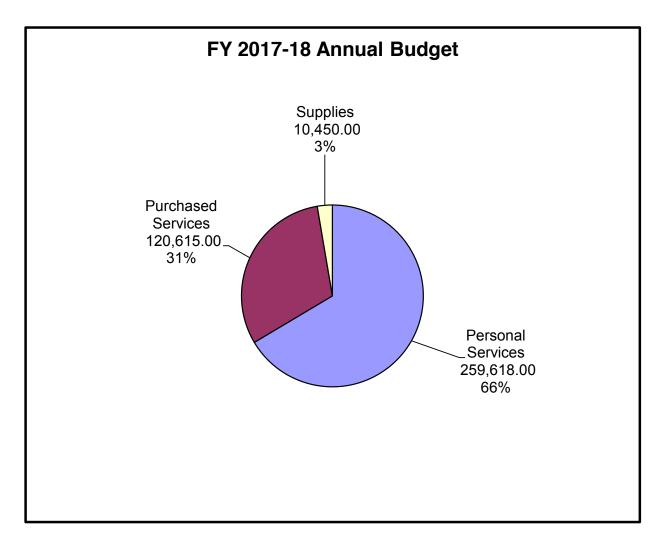
STAFFING PLAN

Position Title	FY 2015-16	FY 2016-17	FY 2017-18
Superior Court Judge (Elected)	4	4	4
Court Reporter (Part-time)	4	4	4
Judicial Assistant (Full-time)	1	1	1
Law Clerk (Part-time)	1	1	1
Typist (Part-time)	1	1	1
Bailiff (Part-time per diem)	8	8	8
TOTAL POSITIONS	19	19	19

FY 2017-18 BUDGET HIGHLIGHTS

No significant change from the previous fiscal year budget.

			FY 2017-18	FY 2017-18	
			Administrator's	Commission	% Change
Expenditure	FY 2015-16	FY 2016-17	Recommended	Approved	From
Description	Actual	Budget	Budget	Budget	FY 2016-17
Personal Services	265,771.10	256,494.00	259,618.00	259,618.00	1.22%
Purchased Services	85,880.21	121,515.00	120,615.00	120,615.00	-0.74%
Supplies	5,827.95	14,135.00	10,450.00	10,450.00	-26.07%
Capital Outlay	-	ı	-	ı	-
TOTAL EXPENDITURES	357,479.26	392,144.00	390,683.00	390,683.00	-0.37%



TOTAL SUPERIOR COURT

				EV 0047 40	L EV 0047 40	EV 2047 42
				FY 2017-18		FY 2017-18
					Administrator's	
Account	Expenditure	FY 2015-16	FY 2016-17	Requested	Recommended	
Number	Description	Actual	Budget	Budget	Budget	Budget
PERSONAL				-		
	REGULAR EMPLOYEES SALARIES	159,451.39	188,220.00	188,221.00	190,393.00	190,393.00
	OTHER PAY	14,896.95	-	-	-	-
	GROUP INSURANCE	65,666.17	38,950.00	39,730.00	39,730.00	39,730.00
	FICA CONTRIBUTIONS	13,403.69	14,645.00	14,645.00	14,816.00	14,816.00
	RETIREMENT CONTRIBUTIONS	12,352.90	14,679.00	14,679.00	14,679.00	14,679.00
TOTAL PERS	ONAL SERVICES	265,771.10	256,494.00	257,275.00	259,618.00	259,618.00
	D SERVICES ICOURT REPORTING	3.004.85	11,500.00	11,500.00	11,500.00	11,500.00
	INTERPRETING	6.857.46	7.500.00	7.500.00	7.500.00	7.500.00
	R&M-BUILDINGS		565.00	565.00	565.00	565.00
	R&M-MACHINERY	_	750.00	750.00	750.00	750.00
	RENTAL OF EQUIPMENT AND VEHICLES	4.743.74	5.500.00	5.500.00	5.500.00	5,500.00
	GPS INMATE MONITORING PROGRAM	- 1,7 10.7 1	1.000.00	1.000.00	1.000.00	1.000.00
	COMMTELEPHONE	1,673.34	4,000.00	4,000.00	4,000.00	4,000.00
	COMMPOSTAGE	1,015.35	1,800.00	1,800.00	1.800.00	1.800.00
406 523601		1,626.00	2,000.00	2,000.00	2,000.00	2,000.00
	WITNESS FEES	463.43	3,000.00	3,000.00	3,000.00	3,000.00
	GRAND JURY FEES	12,750.00	13,000.00	13,000.00	13,000.00	13,000.00
	TRAVERSE JURY FEES	48.210.00	60.900.00	60.000.00	60.000.00	60,000.00
	JURY COMMISSIONER FEES	-	-	-	-	-
	EDUCATION AND TRAINING	5,536.04	10,000.00	10,000.00	10,000.00	10,000.00
	HASED SERVICES	85,880.21	121,515.00	120,615.00	120,615.00	120,615.00
SUPPLIES 406 531101	OFFICE SUPPLIES	2.278.04	1,735.00	1,750.00	1,750.00	1,750.00
	OFFICE SUPPLIES OFFICE SUPPLIES-COURT REPORTER	312.52	2,000.00	2,000.00	2,000.00	2.000.00
	OPERATIONAL SUPPLIES	485.94	1,200.00	1,500.00	1,500.00	1,500.00
	BOOKS AND PERIODICALS	1,157.98	2.000.00	2.400.00	2,400.00	2,400.00
	SMALL EQUIPMENT	1,157.96	6,400.00	2,400.00	2,400.00	2,000.00
	OTHER SUPPLIES	378.50	400.00	400.00	400.00	400.00
	UNIFORMS	370.30	400.00	400.00	400.00	400.00
TOTAL SUPP		5,827.95	14,135.00	10,450.00	10,450.00	10,450.00
CAPITAL OL		3,027.100	11,100.00	10, 100.00	10,100100	10,100.00
		-	-	-	-	-
TOTAL CAPIT	AL OUTLAY	-	-	-	-	-

357,479.26

392,144.00

388,340.00

390,683.00 390,683.00



The voters elect the Chief Magistrate of the Magistrate Court for four year terms. The Magistrate Court has criminal and civil jurisdictions. The **criminal** jurisdiction's responsibilities include issuing arrest and search warrants as well as good behavior bonds, conducting first appearance, setting bonds, extradition, committal, and warrant application hearings, presiding over and conducting trials for county ordinance violations, misdemeanor bad check, criminal trespass, alcohol beverage violations involving persons under 21 years of age, shoplifting, and possession of marijuana less than one ounce. The **civil** jurisdiction's responsibilities include the trial and adjudication of civil claims for \$15,000 or less, dispossessory and distress warrant proceedings, abandoned motor vehicles, foreclosures, and garnishments.

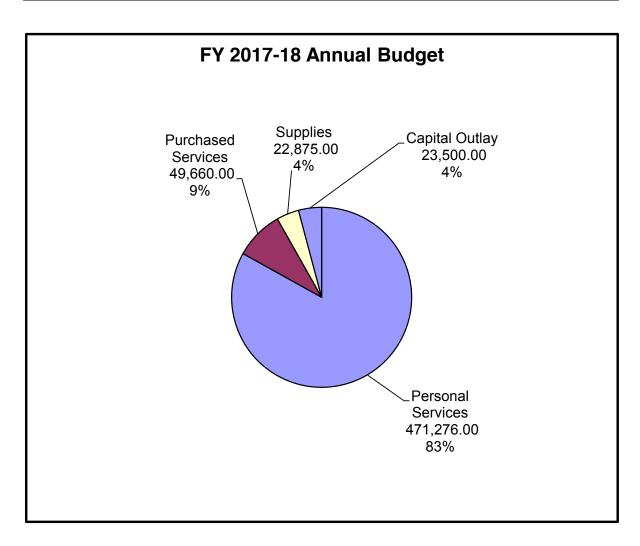
STAFFING PLAN

Position Title	FY 2015-16	FY 2016-17	FY 2017-18
Chief Magistrate (Elected)	1	1	1
Assistant Magistrate	1	1	1
Assistant Magistrate (On-Call)	2	2	2
Constable	1	1	1
Constable (Part-time)	1	1	1
Clerk	3	3	3
Clerk (Part-time)	1	2	2
TOTAL POSITIONS	10	11	11

FY 2017-18 BUDGET HIGHLIGHTS

- Attorney fees expenditure increased to be more consistent with other court practices-\$15,000.
- C.O. Vehicle expenditure increased in order to fund a replacement vehicle \$23,500

			FY 2017-18	FY 2017-18	
			Administrator's	Commission	% Change
Expenditure	FY 2015-16	FY 2016-17	Recommended	Approved	From
Description	Actual	Budget	Budget	Budget	FY 2016-17
Personal Services	429,080.84	485,001.00	469,984.00	471,276.00	-2.83%
Purchased Services	21,549.13	33,360.00	49,660.00	49,660.00	48.86%
Supplies	16,113.20	20,975.00	20,675.00	22,875.00	9.06%
Capital Outlay	24,485.00	ı	23,500.00	23,500.00	-
TOTAL EXPENDITURES	491,228.17	539,336.00	563,819.00	567,311.00	5.19%



Account	Evnonditura	EV 2015 16	FY 2016-17	FY 2017-18 Department's	FY 2017-18 Administrator's	FY 2017-18 Commission Approved		
Number	Expenditure Description	FY 2015-16 Actual	Budget	Requested Budget	Recommended Budget	Budget		
Number	Description	Actual	Duaget	Daaget	Duaget	Duaget		
PERSONAL	PERSONAL SERVICES							
	REGULAR EMPLOYEES SALARIES	188,270.98	323,380.00	317,405.00	321,790.00	321,790.00		
	REGULAR HOURLY EMPLOYEES	45,327.03	-	-	-	-		
	PART-TIME SALARIES OVERTIME	36,718.22 1,657.74	1,224.00	1,200.00	1.200.00	1,200.00		
	VACATION PAY	8,434.85	1,224.00	1,200.00	1,200.00	1,200.00		
	SICK PAY	3,555.25	-	=	-	-		
407 511600	HOLIDAY PAY	6,889.26	-	-	-	-		
	LONGEVITY PAY	435.00	755.00	335.00	335.00	335.00		
	OTHER PAY	27,649.86	26,870.00	40,470.00	-	1,292.00		
	GROUP INSURANCE	76,521.73	94,054.00	108,222.00	108,222.00	108,222.00		
	FICA CONTRIBUTIONS RETIREMENT CONTRIBUTIONS	24,418.13 9,202.79	25,873.00 12,845.00	25,359.00 12,549.00	25,710.00 12,727.00	25,710.00 12,727.00		
	ONAL SERVICES	429,080.84	485.001.00	505,540.00	469,984.00	471,276.00		
TOTALTERIO	ONAL CENTICES	423,000.04	403,001.00	303,340.00	403,304.00	47 1,27 0.00		
PURCHASE	D SERVICES							
	ATTORNEY	-	-	15,000.00	15,000.00	15,000.00		
	INTERPRETING	911.25	1,500.00	1,500.00	1,500.00	1,500.00		
	DATA PROCESSING	6,000.00	6,000.00	6,000.00	6,000.00	6,000.00		
	R&M-BUILDINGS R&M-VEHICLES	676.00	1,000.00 2.000.00	1,000.00	1,000.00	1,000.00		
	R&M-COMPUTERS	1,553.24 69.27	700.00	2,000.00 700.00	2,000.00 700.00	2,000.00 700.00		
	RENTAL OF EQUIPMENT & VEHICLES	2,505.96	3,150.00	3,150.00	3,150.00	3,150.00		
	COMMTELEPHONE	2,870.33	6,000.00	6,000.00	6,000.00	6,000.00		
	COMMPOSTAGE	2,319.85	3,000.00	3,000.00	3,000.00	3,000.00		
407 523300	ADVERTISING	209.80	1,100.00	1,100.00	1,100.00	1,100.00		
	PRINTING AND BINDING	485.88	2,500.00	2,500.00	2,500.00	2,500.00		
	TRAVEL	2,867.55	3,700.00	5,000.00	5,000.00	5,000.00		
407 523601		200.00	700.00	700.00	700.00	700.00		
	WITNESS FEES EDUCATION AND TRAINING	880.00	500.00 1,510.00	500.00 1,510.00	500.00 1,510.00	500.00 1,510.00		
	HASED SERVICES	21,549.13	33,360.00	49,660.00	49,660.00	49,660.00		
SUPPLIES			,	·		·		
	OFFICE SUPPLIES OPERATIONAL SUPPLIES	4,344.69 189.97	4,500.00 300.00	4,500.00 300.00	4,500.00 300.00	4,500.00 300.00		
	GASOLINE/DIESEL	3,438.84	6,600.00	6,600.00	6,600.00	6,600.00		
	BOOKS AND PERIODICALS	2.413.08	2 500 00	2.500.00		2,500.00		
	SMALL EQUIPMENT	2,870.96	4,575.00	3,275.00	3,275.00	3,275.00		
	SMALL EQUIPMENT-COMPUTERS	1,625.48	-	1,000.00	1,000.00	1,000.00		
407 531700	OTHER SUPPLIES	670.15	700.00	700.00	700.00	700.00		
	UNIFORMS	560.03	1,800.00	3,600.00	1,800.00	4,000.00		
TOTAL SUPPI	LIES	16,113.20	20,975.00	22,475.00	20,675.00	22,875.00		
CAPITAL OU	JTLAY							
407 542200	C.OVEHICLES	24,485.00	-	23,500.00	23,500.00	23,500.00		
TOTAL CAPIT		24,485.00	-	23,500.00	23,500.00	23,500.00		
TOTAL MAGIS	STRATE COURT	491,228.17	539,336.00	601,175.00	563,819.00	567,311.00		



The Clerk of Superior Court is elected by the voters for four year terms. The Clerk of the Superior Court is responsible for maintaining court records, recording real estate transactions such as warranty deeds, quit claim deeds, security deeds, assignments, right-of-way deeds, easements, and property plats. In addition, this elected official is also responsible for recording fi fas, military discharges, trade names, and UCCs (Uniform Commercial Code), collecting probation fines, child support payments, and property transfer taxes. This department is also responsible for filing criminal cases and maintaining criminal warrants, filing civil cases such as divorces/annulments, adoptions, name changes, habeas corpus cases, suits for damages, garnishments, and repossessions. Lastly, this department also issues notary appointments, jury management, keeps election ballots for the statutory time limit of two years, and assists the general public with obtaining various court records. During 2011, the Georgia General Assembly assigned this elected office with the duties of providing administrative support to the Board of Equalization that was previously in the Tax Assessor's Office.

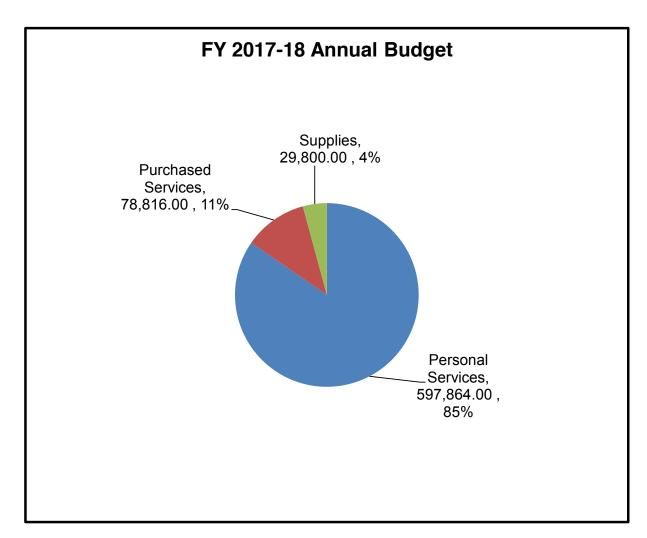
STAFFING PLAN

Position Title	FY 2015-16	FY 2016-17	FY 2017-18
Clerk of Court (Elected)	1	1	1
Clerk	8	8	8
Clerk (Part-time)	2	2	2
Intern (Part-time)	-	-	-
TOTAL POSITIONS	11	11	11

FY 2017-18 BUDGET HIGHLIGHTS

 Total personal services expenditures decreased mainly due to the replacement of a retired employee with a part-time employee without benefits - \$50,168.

			FY 2017-18	FY 2017-18	
			Administrator's	Commission	% Change
Expenditure	FY 2015-16	FY 2016-17	Recommended	Approved	From
Description	Actual	Budget	Budget	Budget	FY 2016-17
Personal Services	549,591.69	648,032.00	597,864.00	597,864.00	-7.74%
Purchased Services	69,932.92	78,966.00	78,816.00	78,816.00	-0.19%
Supplies	22,905.64	29,650.00	29,800.00	29,800.00	0.51%
Capital Outlay	-	ı	-	ı	-
TOTAL EXPENDITURES	642,430.25	756,648.00	706,480.00	706,480.00	-6.63%



400								
				FY 2017-18	FY 2017-18	FY 2017-18		
				Department's	Administrator's	Commission		
Account	Expenditure	FY 2015-16	FY 2016-17	Requested	Recommended	Approved		
Number	Description	Actual	Budget	Budget	Budget	Budget		
PERSONAL	PERSONAL SERVICES							
	REGULAR EMPLOYEES SALARIES	95,482.79	394,859.00	397,866.00	403,547.00	403,547.00		
	REGULAR HOURLY EMPLOYEES	224,912.44	-	-	-	-		
	PART-TIME SALARIES	28,495.22	-	-	-	-		
	OVERTIME	5.04	1,224.00	1,200.00	1,224.00	1,224.00		
	VACATION PAY	18,096.54	-	-	-	-		
	SICK PAY	6,536.05	-	-	-	-		
	HOLIDAY PAY	9,764.96						
-	LONGEVITY PAY	2,400.00	2,550.00	2,370.00	2,370.00	2,370.00		
	OTHER PAY	877.68	50,130.00	3,884.00	-	-		
	GROUP INSURANCE	120,719.13	154,840.00	145,650.00	145,650.00	145,650.00		
	FICA CONTRIBUTIONS	29,444.04	31,486.00	31,681.00	32,137.00	32,137.00		
	RETIREMENT CONTRIBUTIONS	12,857.80	12,943.00	12,682.00	12,936.00	12,936.00		
TOTAL PERSO	ONAL SERVICES	549,591.69	648,032.00	595,333.00	597,864.00	597,864.00		
PURCHASEL								
	PROFESSIONAL SERVICES	15,483.91	15,975.00	15,975.00	15,975.00	15,975.00		
	DATA PROCESSING	23,108.34	24,600.00	24,600.00	24,600.00	24,600.00		
	R&M-BUILDINGS	-	-	-	-	-		
	R&M-MACHINERY	-	-	-	-	- 0.100.00		
	R&M-COMPUTERS	-	2,100.00	2,100.00	2,100.00	2,100.00		
	RENTAL OF EQUIPMENT & VEHICLES COMMTELEPHONE	5,208.69	6,700.00	6,700.00	6,700.00	6,700.00		
	COMMPOSTAGE	1,647.31 7,254.28	3,116.00 7,500.00	3,116.00 7,500.00	3,116.00 7,500.00	3,116.00 7,500.00		
	COMMPOSTAGE - BOE	618.71	850.00	1,850.00	1,850.00	1,850.00		
	ADVERTISING	010.71	100.00	100.00	100.00	100.00		
	ADVERTISING - BOE	241.20	200.00	200.00	200.00	200.00		
	PRINTING AND BINDING	9,077.86	9,000.00	9,000.00	9,000.00	9,000.00		
	PRINTING AND BINDING - BOE	-	150.00	300.00	300.00	300.00		
	TRAVEL	3,099.86	3,800.00	3,800.00	3,800.00	3,800.00		
	TRAVEL - BOE	2,609.52	2,550.00	1,250.00	1,250.00	1,250.00		
408 523601		725.00	725.00	725.00	725.00	725.00		
	EDUCATION AND TRAINING	550.00	1,200.00	1,200.00	1,200.00	1,200.00		
408 523700	EDUCATION AND TRAINING - BOE	308.24	400.00	400.00	400.00	400.00		
TOTAL PURC	HASED SERVICES	69,932.92	78,966.00	78,816.00	78,816.00	78,816.00		
SUPPLIES								
	OFFICE SUPPLIES	8,476.79	10,133.00	9,000.00	9,000.00	9,000.00		
	OFFICE SUPPLIES - BOE	220.00	150.00	300.00	300.00	300.00		
	OPERATIONAL SUPPLIES	1,406.61	1,500.00	1,500.00	1,500.00	1,500.00		
	BOOKS AND PERIODICALS SMALL EQUIPMENT	9,841.72 2,960.52	14,000.00 3,867.00	14,000.00	14,000.00	14,000.00		
TOTAL SUPPL		2,960.52 22,905.64	29,650.00	5,000.00 29,800.00	5,000.00 29,800.00	5,000.00 29,800.00		
CAPITAL OUTLAY								
		_	_		_ 1			
TOTAL CAPIT	I OUTLAY	-		_	-	-		
TOTAL CAPIT	AL OUTLAT	•	•	•	•	_		

TOTAL CLERK OF SUPERIOR COURT	642,430.25	756,648.00	703,949.00	706,480.00	706,480.00



The District Attorney is elected by the voters of the Cherokee Judicial Circuit that consists of Bartow and Gordon Counties for four year terms. The District Attorney represents the state in all criminal cases in Superior Court and in all cases taken up from the Superior Court to the Court of Appeals and the Supreme Court. The District Attorney advises grand juries in relation to matters of law, prepares indictments or presentments when requested by the grand jury, prosecutes all indictable offenses, argues criminal cases on appeal, and assists the attorney general when certain prosecutions are moved to a U.S. District Court. The District Attorney also supervises the county's Victim – Witness Assistance Program.

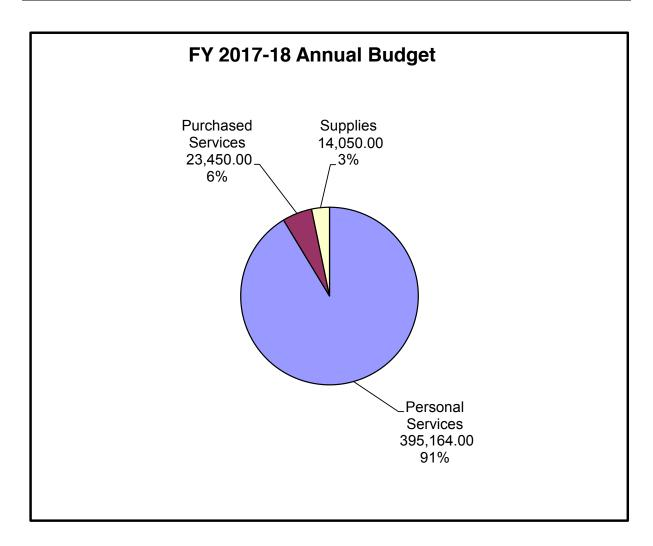
STAFFING PLAN

Position Title	FY 2015-16	FY 2016-17	FY 2017-18
District Attorney (Elected)	1	1	1
Assistant Attorney	8	8	8
Investigator	1	1	1
Part-time Secretary	1	1	1
Secretary	3	3	3
TOTAL POSITIONS	14	14	14

FY 2017-18 BUDGET HIGHLIGHTS

No significant change from the previous fiscal year budget.

			FY 2017-18	FY 2017-18	
			Administrator's	Commission	% Change
Expenditure	FY 2015-16	FY 2016-17	Recommended	Approved	From
Description	Actual	Budget	Budget	Budget	FY 2016-17
Personal Services	355,662.10	391,500.00	395,164.00	395,164.00	0.94%
Purchased Services	20,096.11	23,450.00	23,450.00	23,450.00	0.00%
Supplies	11,924.92	14,050.00	14,050.00	14,050.00	0.00%
Capital Outlay	-	-	-		-
TOTAL EXPENDITURES	387,683.13	429,000.00	432,664.00	432,664.00	0.85%



				EV 2047 40	L EV 0047 40	EV 2047 40
				FY 2017-18	FY 2017-18	FY 2017-18
A	E 171	FV 0045 40	EV 0040 47	Department's	Administrator's	Commission
Account	Expenditure	FY 2015-16	FY 2016-17	Requested	Recommended	Approved
Number	Description	Actual	Budget	Budget	Budget	Budget
PERSONAL	SERVICES					
	REGULAR EMPLOYEES SALARIES	164,972.73	262,847.00	264,178.00	273,789.00	273,789.00
	REGULAR HOURLY EMPLOYEES	61,336.42	-	-	-	-
	PART-TIME SALARIES	15,658.36	-	-	-	-
	VACATION PAY	4,663.88	-	-	-	-
	SICK PAY HOLIDAY PAY	2,116.59	-	-	-	-
	LONGEVITY PAY	3,329.44 405.00	465.00	525.00	525.00	525.00
	OTHER PAY	405.00	3,436.00	10,575.00	525.00	525.00
	GROUP INSURANCE	60,732.57	71,672.00	72,464.00	73,347.00	73,347.00
	FICA CONTRIBUTIONS	17,400.62	22,484.00	22,591.00	21,341.00	21,341.00
	RETIREMENT CONTRIBUTIONS	25,046.49	30,596.00	30,596.00	26,162.00	26,162.00
TOTAL PERS	ONAL SERVICES	355,662.10	391,500.00	400,929.00	395,164.00	395,164.00
	D SERVICES	1	300.00	200.00	1 200 00 I	200.00
	COURT REPORTING R&M-MACHINERY	112.50	500.00	300.00 500.00	300.00 500.00	300.00 500.00
	R&M-VEHICLES	632.97	300.00	300.00	300.00	300.00
	R&M-COMPUTERS	032.91	300.00	300.00	300.00	300.00
	RENTAL OF EQUIPMENT & VEHICLES	3,848.57	3,600.00	3,600.00	3,600.00	3,600.00
	COMMTELEPHONE	5,970.02	3.700.00	3,700.00	3,700.00	3,700.00
	COMMPOSTAGE	2,138.66	2,500.00	2,500.00		2,500.00
409 523300	ADVERTISING	367.38	500.00	500.00	500.00	500.00
	PRINTING AND BINDING	3,996.67	3,500.00	3,500.00		3,500.00
	TRAVEL	900.34	2,000.00	2,000.00	2,000.00	2,000.00
409 523601		1,154.00	1,500.00	1,500.00	1,500.00	1,500.00
	WITNESS FEES	-	-	4 000 00	-	4 000 00
	EXPERT WITNESS FEES EDUCATION AND TRAINING	975.00	4,000.00 750.00	4,000.00 750.00	4,000.00 750.00	4,000.00 750.00
	CHASED SERVICES	20.096.11	23,450.00	23,450.00	23.450.00	23,450.00
SUPPLIES		2,72.2	,	·	,	,
	OFFICE SUPPLIES	7,697.27	7,500.00	7,500.00	7,500.00	7,500.00
	OPERATIONAL SUPPLIES	194.64	300.00	300.00		300.00
	GASOLINE/DIESEL BOOKS AND PERIODICALS	781.57 1.376.33	2,000.00	2,000.00 1.500.00	2,000.00	2,000.00
	SMALL EQUIPMENT	1,376.33	1,500.00 2,000.00	2,000.00	1,500.00 2,000.00	1,500.00 2,000.00
		1,111.93	2,000.00	2,000.00	2,000.00	2,000.00
	OTHER SUPPLIES	763.18	750.00	750.00	750.00	750.00
TOTAL SUPP		11,924.92	14,050.00	14,050.00	14,050.00	14,050.00
CAPITAL O	UTLAY		·	,,	1 ,,,,,,,,,,	,
	C.OVEHICLES	-	-	-	-	-
TOTAL CAPIT	IAL OUTLAY	-	-	-	-	-
TOTAL DISTR	RICT ATTORNEY	387,683.13	429,000.00	438,429.00	432,664.00	432,664.00



The Tax Commissioner is elected by the voters for four year terms. The Tax Commissioner is responsible for mailing out approximately 28,000 property tax bills and 90,000 motor vehicle tag pre-bills to county residents and collecting all county, County Board of Education, and state property taxes. This elected official is also responsible for receiving property tax exemption applications, issuing executions against delinquent taxpayers, selling county and city motor vehicle license plates, transferring vehicle titles, and issuing county and city mobile home decals. The Tax Commissioner has a satellite office in Plainville to sell motor vehicle license plate tags.

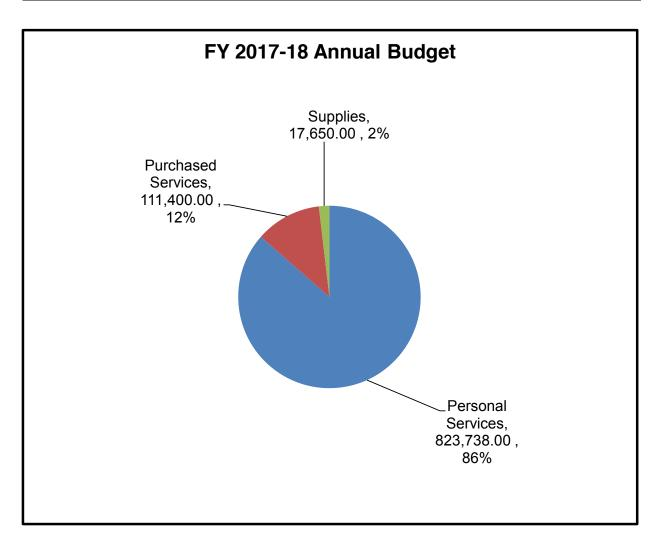
STAFFING PLAN

Position Title	FY 2015-16	FY 2016-17	FY 2017-18
Tax Commissioner (Elected)	1	1	1
Senior Clerk	1	1	1
Deputy Clerk	1	1	1
Part-time Clerk	1	1	1
Clerk	9	9	9
Bookkeeper	1	1	1
TOTAL POSITIONS	14	14	14

FY 2017-18 BUDGET HIGHLIGHTS

- Small equipment expenditure decreased due to the purchase of teller chairs in previous budget year \$5,000.
- Group insurance expenditure decreased due to an employee changing from family to single coverage \$7,252.

			FY 2017-18	FY 2017-18	
			Administrator's	Commission	% Change
Expenditure	FY 2015-16	FY 2016-17	Recommended	Approved	From
Description	Actual	Budget	Budget	Budget	FY 2016-17
Personal Services	692,067.07	818,637.00	823,738.00	823,738.00	0.62%
Purchased Services	87,812.83	110,800.00	111,400.00	111,400.00	0.54%
Supplies	15,228.43	22,650.00	17,650.00	17,650.00	-22.08%
Capital Outlay		ı	-	ı	-
TOTAL EXPENDITURES	795,108.33	952,087.00	952,788.00	952,788.00	0.07%



TOTAL TAX COMMISSIONER

				=)/.00:=		= 1.00:= :-
				FY 2017-18	FY 2017-18	FY 2017-18
				Department's	Administrator's	Commission
Account	Expenditure	FY 2015-16	FY 2016-17	Requested	Recommended	Approved
Number	Description	Actual	Budget	Budget	Budget	Budget
	·		Ü	J		J .
PERSONAL	SERVICES					
	REGULAR EMPLOYEES SALARIES	108,858.08	497,947.00	500,904.00	508,848.00	508,848.00
	REGULAR HOURLY EMPLOYEES	309,530.36	-	=	-	-
	OVERTIME	1,516.77	1,224.00	1,200.00	1,224.00	1,224.00
	VACATION PAY	29,179.09	-	ī	-	-
	SICK PAY	8,290.45	-	-	-	-
	HOLIDAY PAY	13,784.64	-	-	-	-
	LONGEVITY PAY	3,375.00	3,415.00	3,460.00	3,460.00	3,460.00
	OTHER PAY	1,590.34	-	-	-	-
	GROUP INSURANCE	166,149.87	251,767.00	244,515.00	244,515.00	244,515.00
	FICA CONTRIBUTIONS RETIREMENT CONTRIBUTIONS	35,607.84 14,184.63	40,284.00 24,000.00	40,523.00 24,148.00	41,162.00 24,529.00	41,162.00 24,529.00
	ONAL SERVICES	692,067.07	818.637.00	24,148.00 814,750.00	823.738.00	823,738.00
TOTAL PERS	ONAL SERVICES	092,007.07	010,037.00	614,750.00	623,736.00	023,730.00
PURCHASE	D SERVICES					
	AUDITING FEES	8,500.00	8,500.00	8,500.00	8,500.00	8,500.00
415 521305	DATA PROCESSING	5,501.12	5,000.00	5,000.00	5,000.00	5,000.00
	R&M-MACHINERY	-	500.00	500.00	500.00	500.00
	R&M-COMPUTERS	12,892.21	12,500.00	12,500.00	12,500.00	12,500.00
	RENTAL OF EQUIPMENT & VEHICLES	1,498.62	2,100.00	2,100.00	2,100.00	2,100.00
	COMMTELEPHONE	3,043.92	5,400.00	6,000.00	6,000.00	6,000.00
	COMMPOSTAGE	34,194.29	38,200.00	38,200.00	38,200.00	38,200.00
	ADVERTISING	1,270.00	4,500.00	4,500.00	4,500.00	4,500.00
	PRINTING AND BINDING	17,176.77	28,000.00	28,000.00	28,000.00	28,000.00
	TRAVEL	1,763.90	3,000.00	3,000.00	3,000.00	3,000.00
415 523601		712.00	600.00	600.00	600.00	600.00
	EDUCATION AND TRAINING HASED SERVICES	1,260.00	2,500.00 110.800.00	2,500.00 111.400.00	2,500.00 111.400.00	2,500.00
	HASED SERVICES	87,812.83	110,800.00	111,400.00	111,400.00	111,400.00
SUPPLIES						
	OFFICE SUPPLIES	8,231.44	7,500.00	7,500.00	7,500.00	7,500.00
	OPERATIONAL SUPPLIES	356.12	450.00	450.00	450.00	450.00
	BOOKS AND PERIODICALS	- 4.454.40	175.00	175.00	175.00	175.00
	SMALL EQUIPMENT	1,454.43	7,500.00	7,500.00	2,500.00	2,500.00
	SMALL EQUIPMENT-COMPUTERS	4,876.44	6,125.00	6,125.00	6,125.00	6,125.00
	OTHER SUPPLIES	310.00	900.00	900.00	900.00	900.00
TOTAL SUPP	LIES	15,228.43	22,650.00	22,650.00	17,650.00	17,650.00
CAPITAL OU	UTLAY					
	1	<u> </u>	_	_	_ I	
TOTAL CAPIT	I FAL OUTLAY	-	-	-	-	-
TOTAL DAPIT	TAL VVIERI	-	-	_	-	-

795,108.33

952,087.00

948,800.00

952,788.00

952,788.00



The voters elect the Coroner for four year terms. The Coroner, with the assistance from the Georgia Bureau of Investigations and other state and local agencies, is responsible for investigating the cause and manner of death where a person dies under four situations: (1) as a result of violence, suicide, or accident, (2) suddenly when in apparent good health, (3) when unattended by a physician, or (4) in any suspicious or unusual manner.

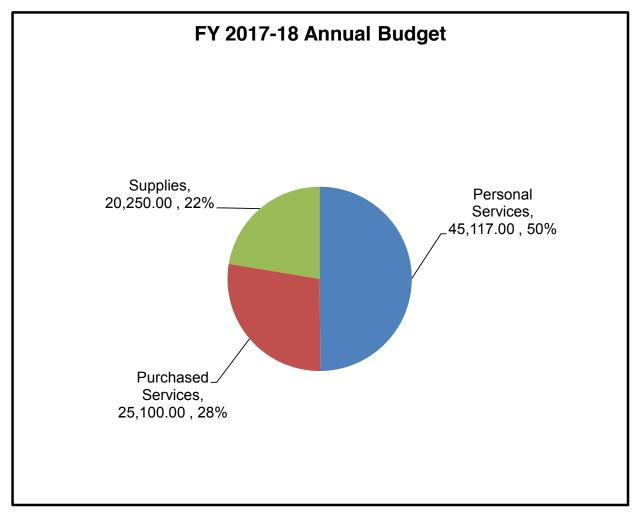
STAFFING PLAN

Position Title	FY 2015-16	FY 2016-17	FY 2017-18
Coroner (Elected)	1	1	1
Deputy Coroner	2	2	2
TOTAL POSITIONS	3	3	3

FY 2017-18 BUDGET HIGHLIGHTS

No significant change from the previous fiscal year budget.

			FY 2017-18	FY 2017-18	
			Administrator's	Commission	% Change
Expenditure	FY 2015-16	FY 2016-17	Recommended	Approved	From
Description	Actual	Budget	Budget	Budget	FY 2016-17
Personal Services	46,819.75	44,479.00	45,117.00	45,117.00	1.43%
Purchased Services	15,535.55	25,100.00	25,100.00	25,100.00	0.00%
Supplies	10,642.30	20,250.00	20,250.00	20,250.00	0.00%
Capital Outlay	ı	ı	-	ı	-
TOTAL EXPENDITURES	72,997.60	89,829.00	90,467.00	90,467.00	0.71%



Account Number					FY 2017-18	FY 2017-18	FY 2017-18
Account Expenditure Description Actual Budget							
Number	Account	Evnanditura	EV 2015 16	EV 2016 17	•		
### \$11100 REGULAR EMPLOYEES SALARIES					•		
418	Number	Description	Actual	Budget	Budget	Budget	Budget
418 51110 PART-TIME SALARIES 21,507.00	PERSONAL	SERVICES					
418 511900 OTHER PAY 3.250.00				32,796.00	33,218.00	33,218.00	33,218.00
418 512100 GROUP INSURANCE 8.678.39 9.174.00 9.357.00 45.117.00 4			,	-	ı	-	-
418 51220 FICA CONTRIBUTIONS 2,683.67 2,599.00 2,542.00 2,542.00 2,542.00 2,542.00 2,542.00 2,542.00 2,542.00 2,542.00 2,542.00 2,542.00 2,542.00 2,542.00 2,542.00 2,542.00 45,117.00 40,00.00 40,00.00 40,00.00 40,00.00 40,00.00 40,00.00 40,00.00 40,00.00 40,00.00 40,00.00 40,00.00 40,00.00 41,0				-	-	-	-
A			,	,		- ,	9,357.00
### \$21220 MEDICAL ### \$21221 MEDICAL ### \$21221 MEDICAL ### \$21221 MEDICAL EXAMINER ### \$21221 MEDICAL EXAMINER ### \$21221 MEDICAL EXAMINER ### \$21220 AMBULANCE SERVICE ### 9,300.00 10,000.00 10,					· · · · · · · · · · · · · · · · · · ·		2,542.00
### \$21220 MEDICAL	TOTAL PERSO	ONAL SERVICES	46,819.75	44,479.00	45,117.00	45,117.00	45,117.00
418 521221 MEDICAL EXAMINER				400.00	400.00	I 400 00 I	400.00
418 521320 AMBULANCE SERVICE			-				
418 522261 R8M-VEHICLES 926.99 3.000.00 3.000.00 3.000.00 3.000.00 418 523800 INQUESTS - 1,000.00 1,000.00 1,000.00 1,000.00 1,000.00 1,000.00 1,000.00 1,000.00 1,000.00 2,500.00 2,500.00 2,500.00 2,500.00 2,500.00 2,500.00 2,500.00 2,500.00 2,500.00 2,500.00 2,500.00 2,500.00 2,500.00 2,500.00 418 523200 COMM-POSTAGE 536.00 600.00 600.00 600.00 600.00 600.00 600.00 418 523400 PRINTING AND BINDING 117.97 900.00 900.00 900.00 600.00 600.00 418 523500 TRAVEL 440.00 2,500.00 2,500.00 2,500.00 2,500.00 418 523500 TRAVEL 440.00 2,500.00 750.00			9 300 00				
418 523080 NQUESTS			,				
418 523201 COMMTELEPHONE 699.59 2,500.00 2,500.00 2,500.00 2,500.00 2,500.00 418 523220 COMMPOSTAGE 536.00 600.00 600.00 600.00 600.00 600.00 600.00 418 523400 PRINTING AND BINDING 117.97 900.00 2,500.00 418 523601 DUES 425.00 750.00			-	,		,	1.000.00
418 523220 COMMPOSTAGE 536.00 600.00 750.00			699 59	,	,	,	,
418 523400 PRINTING AND BINDING				,			600.00
418 523500 TRAVEL							600.00
418 523601 DUES							2,500.00
418 523700 EDUCATION AND TRAINING 2,040.00 2,000.00 3,000.00 2,000.00 2,000.00 418 574002 CREMATION 1,050.00 700.00 1,000.00				,			750.00
TOTAL PURCHASED SERVICES 15,535.55 25,100.00 26,400.00 25,100.00 2							2,000.00
A18 531101 OFFICE SUPPLIES 1,159.01 1,500.00 1,000.00	418 574002	CREMATION	1,050.00	700.00	1,000.00	1,000.00	1,000.00
418 531101 OFFICE SUPPLIES 1,159.01 1,500.00	TOTAL PURC	HASED SERVICES	15,535.55	25,100.00	26,400.00	25,100.00	25,100.00
418 531110 OPERATIONAL SUPPLIES 5,569.57 9,500.00 9,500.00 9,500.00 9,500.00 418 531270 GASOLINE/DIESEL 1,981.97 5,000.00 5,000.00 5,000.00 5,000.00 418 531400 BOOKS AND PERIODICALS - 300.00 300.00 300.00 300.00 418 531600 SMALL EQUIPMENT 916.65 2,000.00 2,000.00 2,000.00 2,000.00 2,000.00 418 531701 OTHER SUPPLIES 147.18 450.00 450.00 450.00 450.00 450.00 450.00 450.00 450.00 1,000.00 1,000.00 1,000.00 1,000.00 1,000.00 1,000.00 1,000.00 1,000.00 500.00			4.450.04	4 500 00 1	4.500.00	I 4 500 00 I	4 500 00
418 531270 GASOLINE/DIESEL 1,981.97 5,000.00 5,000.00 5,000.00 5,000.00 418 531400 BOOKS AND PERIODICALS - 300.00 300.00 300.00 300.00 418 531600 SMALL EQUIPMENT 916.65 2,000.00 2,000.00 2,000.00 2,000.00 418 531700 OTHER SUPPLIES 147.18 450.00 450.00 450.00 450.00 418 531701 UNIFORMS 867.92 1,000.00 1,000.00 1,000.00 1,000.00 1,000.00 500.00 TOTAL SUPPLIES 10,642.30 20,250.00				,		,	,
418 531400 BOOKS AND PERIODICALS - 300.00 300.00 300.00 300.00 300.00 300.00 300.00 300.00 300.00 300.00 300.00 300.00 300.00 300.00 300.00 300.00 2,000.00 2,000.00 2,000.00 2,000.00 2,000.00 2,000.00 2,000.00 2,000.00 2,000.00 450.00 <td< td=""><td></td><td></td><td></td><td></td><td>- ,</td><td></td><td>- ,</td></td<>					- ,		- ,
418 531600 SMALL EQUIPMENT 916.65 2,000.00 2,000.00 2,000.00 2,000.00 2,000.00 2,000.00 2,000.00 2,000.00 2,000.00 2,000.00 2,000.00 2,000.00 2,000.00 2,000.00 450.00			1,901.97		,	,	
418 531700 OTHER SUPPLIES 147.18 450.00 450.00 450.00 450.00 450.00 450.00 450.00 450.00 450.00 450.00 450.00 450.00 450.00 450.00 450.00 450.00 1,000.00 1,000.00 1,000.00 1,000.00 1,000.00 1,000.00 500.00<			016.65				
418 531701 UNIFORMS 867.92 1,000.00 1,000.00 1,000.00 1,000.00 1,000.00 1,000.00 1,000.00 500.00 500.00 500.00 500.00 500.00 500.00 500.00 500.00 500.00 20,250.0				,			
418 531702 SHOES/BOOTS - 500.00 500.00 500.00 500.00 500.00 500.00 500.00 500.00 500.00 500.00 20,250							
TOTAL SUPPLIES 10,642.30 20,250.00 2			007.92	,			
418 541000 C.OPROP -			10 642 30				
TOTAL CAPITAL OUTLAY - 30,000.00	CAPITAL OU	JTLAY	7,	.,	,	,,	
TOTAL CAPITAL OUTLAY - 30,000.00			_	_	30 000 00	_	_
			-	_			-
TOTAL CORONER 72,997.60 89,829.00 121,767.00 90,467.00 90,467.0	. O I / LE O/Ai II				- 53,000.00		
	TOTAL CORO	NER	72,997.60	89,829.00	121,767.00	90,467.00	90,467.00



The voters elect the Sheriff for four-year terms. The Sheriff and his office consist of two bureaus – the Enforcement Bureau that consist of patrol and criminal investigations and the Judicial Bureau that consists of the jail and court services. This office is responsible for enforcing all state and county laws enacted for the protection of the lives, property, health, and welfare of the county citizens. The Sheriff's Office provides security for all courts, processes court orders, patrols county neighborhoods, manages the community service program, provides code enforcement, and operates the 376 bed county jail.

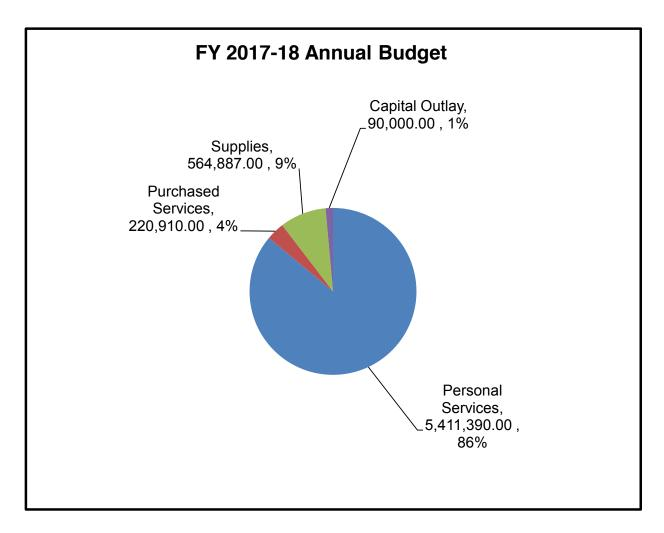
STAFFING PLAN

Position Title	FY 2015-16	FY 2016-17	FY 2017-18
Sheriff (Elected)	1	1	1
Chief Deputy	1	1	1
Administrative Assistant/Clerical	7	7	7
Patrol Officer	30	30	30
Ordinance Enforcement	-	-	-
Major Crime Unit Officer	4	4	4
Major Crime Unit Officer (Part-time)	1	1	1
Criminal Investigation Division	9	9	9
GCIC Coordinator	1	1	1
Court Services	20	20	20
Litter Control (Part-time)	2	2	2
TOTAL POSITIONS	76	76	76

FY 2017-18 BUDGET HIGHLIGHTS

• Capital outlay vehicles expenditure includes funding for the purchase of three new vehicles - \$90,000.

			FY 2017-18	FY 2017-18	
			Administrator's	Commission	% Change
Expenditure	FY 2015-16	FY 2016-17	Recommended	Approved	From
Description	Actual	Budget	Budget	Budget	FY 2016-17
Personal Services	4,937,643.93	5,387,695.00	5,411,390.00	5,411,390.00	0.44%
Purchased Services	201,506.82	220,885.00	220,910.00	220,910.00	0.01%
Supplies	428,490.01	558,676.00	564,887.00	564,887.00	1.11%
Capital Outlay	-	168,000.00	90,000.00	90,000.00	-46.43%
Debt Service	-	ı	-	ı	-
TOTAL EXPENDITURES	5,567,640.76	6,335,256.00	6,287,187.00	6,287,187.00	-0.76%



Account Expenditure FY 2015-16 FY 2016-17 Requested Recommended Approved					FY 2017-18	FY 2017-18	FY 2017-18
					Department's	Administrator's	Commission
Number Description Actual Budget Budget Budget Budget	Account	Expenditure	FY 2015-16	FY 2016-17	Requested	Recommended	Approved
	Number	Description	Actual	Budget	Budget	Budget	Budget

PERSONAL SERVICES

420	511100 REGULAR EMPLOYEES SALARIES	594,582.80	3,106,431.00	3,105,079.00	3,164,964.00	3,164,964.00
420	511101 REGULAR HOURLY EMPLOYEES	2,145,407.82	-	-	-	-
420	511110 PART-TIME SALARIES	7,216.39	-	-	-	-
420	511300 OVERTIME	353,277.57	392,544.00	432,000.00	440,640.00	440,640.00
420	511400 VACATION PAY	198,771.79	-	-	-	-
420	511500 SICK PAY	63,755.24	-	-	-	-
420	511600 HOLIDAY PAY	115,663.49	136,159.00	125,000.00	127,500.00	127,500.00
420	511700 LONGEVITY PAY	11,535.00	12,525.00	11,685.00	11,685.00	11,685.00
420	511900 OTHER PAY	3,139.73	-	-	-	-
420	512100 GROUP INSURANCE	1,044,975.32	1,305,252.00	1,223,700.00	1,223,700.00	1,223,700.00
420	512200 FICA CONTRIBUTIONS	267,944.15	290,114.00	291,941.00	297,593.00	297,593.00
420	512400 RETIREMENT CONTRIBUTIONS	131,374.63	144,670.00	142,459.00	145,308.00	145,308.00
TOTA	AL PERSONAL SERVICES	4,937,643.93	5,387,695.00	5,331,864.00	5,411,390.00	5,411,390.00

PURCHASED SERVICES

420	521220 MEDICAL	171.33	1,100.00	1,100.00	1,100.00	1,100.00
420	521305 DATA PROCESSING	6,236.64	5,450.00	5,450.00	5,450.00	5,450.00
420	521307 OTHER TECHNICAL SERVICES	-	121.00	121.00	121.00	121.00
420	522210 R&M-BUILDINGS	2,866.65	3,512.00	3,512.00	3,512.00	3,512.00
420	522210 R&M-BUILDINGS-MCU	-	410.00	410.00	410.00	410.00
420	522230 R&M-MACHINERY	1,696.24	2,192.00	2,192.00	2,192.00	2,192.00
420	522230 R&M-MACHINERY-MCU	-	500.00	500.00	500.00	500.00
420	522250 R&M-VEHICLES	122,692.97	122,900.00	109,900.00	109,900.00	109,900.00
420	522250 R&M-VEHICLES-MCU	1,124.52	3,000.00	11,000.00	11,000.00	11,000.00
420	522320 RENTAL OF EQUIPMENT & VEHICLES	9,029.32	7,500.00	7,500.00	7,500.00	7,500.00
420	522320 RENTAL OF EQUIPMENT & VEHICLES	-	3,000.00	3,000.00	3,000.00	3,000.00
420	523019 TOWING SERVICES	700.00	1,500.00	1,500.00	1,500.00	1,500.00
420	523019 TOWING SERVICES-MCU	-	1,500.00	1,500.00	1,500.00	1,500.00
420	523201 COMMTELEPHONE	38,647.20	41,900.00	47,000.00	47,000.00	47,000.00
420	523210 COMM-INTERNET	-	-	-	-	-
420	523220 COMMPOSTAGE	940.23	1,350.00	1,350.00	1,350.00	1,350.00
420	523300 ADVERTISING	1,815.00	3,000.00	2,925.00	2,925.00	2,925.00
420	523300 ADVERTISING-MCU	-	500.00	500.00	500.00	500.00
420	523400 PRINTING AND BINDING	-	1,000.00	1,000.00	1,000.00	1,000.00
420	523500 TRAVEL	7,091.13	10,250.00	10,250.00	10,250.00	10,250.00
420	523601 DUES	1,972.00	1,700.00	1,700.00	1,700.00	1,700.00
420	523700 EDUCATION AND TRAINING	6,523.59	6,500.00	6,500.00	6,500.00	6,500.00
420	523700 EDUCATION AND TRAINING-MCU	-	2,000.00	2,000.00	2,000.00	2,000.00
TOTA	AL PURCHASED SERVICES	201,506.82	220,885.00	220,910.00	220,910.00	220,910.00

				FY 2017-18	FY 2017-18	FY 2017-18
				Department's	Administrator's	Commission
Account	Expenditure	FY 2015-16	FY 2016-17	Requested	Recommended	Approved
Number	Description	Actual	Budget	Budget	Budget	Budget
Hambon	Bocompaion	, totaai	Baagot	Daagot	Baagot	Daagot
SUPPLIES						
420 531101	OFFICE SUPPLIES	10,514.38	12.000.00	10,000.00	10,000.00	10,000.00
	OFFICE SUPPLIES-MCU	343.60	1,908.00	3.908.00	3.908.00	3.908.00
420 531110	OPERATIONAL SUPPLIES	31,084.77	31,000.00	31,000.00	31,000.00	31,000.00
	OPERATIONAL SUPPLIES-MCU	2,026.40	2,900.00	2,900.00	2,900.00	2,900.00
	EDUCATIONAL MATERIALS-MCU	-	500.00	500.00	500.00	500.00
420 531150	AUTOMOTIVE/MACHINERY SUPPLIES	347.87	500.00	500.00	500.00	500.00
	WATER/SEWER	5,166.27	6,000.00	6,000.00	6,000.00	6,000.00
	NATURAL GAS	6,493.60	8.000.00	8,000.00	8,000.00	8.000.00
	ELECTRICITY	34,781.70	45,000.00	45,000.00	45,000.00	45,000.00
	GASOLINE/DIESEL	175,129.64	295,600.00	330,100.00	330,100.00	330,100.00
	BOOKS AND PERIODICALS	4,767.58	3,468.00	3,468.00	3,468.00	3,468.00
	SMALL EQUIPMENT	39,472.35	36,700.00	22,911.00	22,911.00	22,911.00
	SMALL EQUIPMENT-MCU	1,184.31	2,500.00	2,500.00	2,500.00	2,500.00
	SMALL EQUIPMENT-COMPUTERS	14,839.46	23,000.00	17,500.00	17,500.00	17,500.00
	SE LIFESAVER	3,400.47		-	-	-
420 531700	OTHER SUPPLIES	8,470.82	7,750.00	7,750.00	7,750.00	7,750.00
	UNIFORMS	74,036.39	58,800.00	58,800.00	58,800.00	58,800.00
	SHOES/BOOTS	4,926,71	5,000.00	5,000.00	5,000.00	5,000.00
	SPECIAL GEAR	11,503.69	18,050.00	9,050.00	9,050.00	9,050.00
TOTAL SUPP		428,490.01	558,676.00	564,887.00	564,887.00	564,887.00
CAPITAL OU 420 542100	UTLAY C.OMACHINERY	- 1		53,570.00		
	C.OVEHICLES	_	168,000.00	90,000.00	90,000.00	90,000.00
	C.OCOMPUTERS	_	100,000.00	30,496.00	30,000.00	30,000.00
TOTAL CAPIT		-	168,000.00	174,066.00	90,000.00	90,000.00
DEBT SERV			100,000.00	174,000.00	30,000.00	30,000.00
	PRINCIPAL-OTHER DEBT	-	-	-	-	-
	INTEREST-OTHER DEBT	-	-	-	-	-
TOTAL DEBT	SERVICE	-	-	-	-	-
TOTAL SHER	IFF'S OFFICE	5,567,640.76	6,335,256.00	6,291,727.00	6,287,187.00	6,287,187.00

The Sheriff Office's Judicial Bureau manages the 376 bed county jail. The jail is primarily a holding facility for men and women charged with a criminal offense waiting for a court appearance and for persons already sentenced but waiting for a transfer to a state or federal facility. The county jail also holds persons found guilty of certain misdemeanors and sentenced to one year or less. The county jail does not hold juveniles; they are transferred to a juvenile detention center in Rome or Dalton. This bureau also performs litter control along county and state rights-of-ways using county inmate labor.

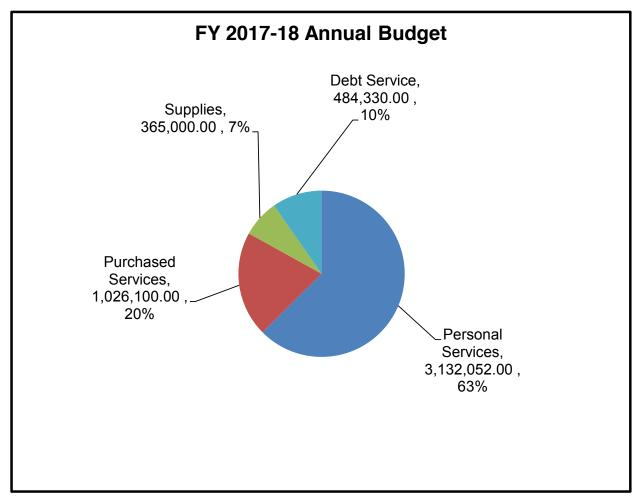
STAFFING PLAN

Position Title	FY 2015-16	FY 2016-17	FY 2017-18
Jail Administrator	1	1	1
Detention Personnel	44	44	44
Detention Personnel (Part-time)	1	1	1
Training Officer	1	1	1
Maintenance Officer	1	1	1
TOTAL POSITIONS	48	48	48

FY 2017-18 BUDGET HIGHLIGHTS

- Building repairs and maintenance expenditure increased to fund a maintenance contract for the jail security controls \$10,000.
- Total debt service expenditures decreased due to bond refunding \$717,643.

			FY 2017-18	FY 2017-18	
			Administrator's	Commission	% Change
Expenditure	FY 2015-16	FY 2016-17	Recommended	Approved	From
Description	Actual	Budget	Budget	Budget	FY 2016-17
Personal Services	2,564,268.28	2,915,456.00	3,132,052.00	3,132,052.00	7.43%
Purchased Services	966,359.34	991,100.00	1,026,100.00	1,026,100.00	3.53%
Supplies	324,858.51	357,679.00	365,000.00	365,000.00	2.05%
Capital Outlay	-	ı	-	ı	-
Debt Service	-	1,201,973.00	484,330.00	484,330.00	-59.71%
TOTAL EXPENDITURES	3,855,486.13	5,466,208.00	5,007,482.00	5,007,482.00	-8.39%



				FY 2017-18	FY 2017-18	FY 2017-18
				Department's	Administrator's	Commission
Account	Expenditure	FY 2015-16	FY 2016-17	Requested	Recommended	Approved
Number	Description	Actual	Budget	Budget	Budget	Budget

PERSONAL SERVICES

421	511100 REGULAR EMPLOYEES SALARIES	558,435.95	1,637,091.00	1,643,197.00	1,675,958.00	1,675,958.00
421	511101 REGULAR HOURLY EMPLOYEES	823,927.05	-	-	-	-
421	511300 OVERTIME	274,245.04	206,725.00	301,445.00	307,474.00	307,474.00
421	511400 VACATION PAY	73,817.12	-	-	-	-
421	511500 SICK PAY	38,562.34	-	-	-	-
421	511600 HOLIDAY PAY	69,274.16	78,229.00	76,695.00	78,229.00	78,229.00
421	511700 LONGEVITY PAY	2,700.00	3,615.00	3,540.00	3,540.00	3,540.00
421	511900 OTHER PAY	1,468.68	-	-	-	-
421	512100 GROUP INSURANCE	525,801.39	756,406.00	820,685.00	820,685.00	820,685.00
421	512200 FICA CONTRIBUTIONS	141,041.65	153,430.00	161,047.00	164,254.00	164,254.00
421	512400 RETIREMENT CONTRIBUTIONS	54,994.90	79,960.00	80,305.00	81,912.00	81,912.00
TOTA	AL PERSONAL SERVICES	2,564,268.28	2,915,456.00	3,086,914.00	3,132,052.00	3,132,052.00

PURCHASED SERVICES

_						
421	521222 MEDICAL-INMATES	509,529.37	435,000.00	460,000.00	460,000.00	460,000.00
421	521305 DATA PROCESSING	8,675.96	12,000.00	12,000.00	12,000.00	12,000.00
421	522110 DISPOSAL	5,215.49	6,000.00	6,000.00	6,000.00	6,000.00
421	522210 R&M-BUILDINGS	83,101.67	93,000.00	103,000.00	103,000.00	103,000.00
421	522230 R&M-MACHINERY	9,449.90	11,000.00	11,000.00	11,000.00	11,000.00
421	522250 R&M-VEHICLES	9,990.32	11,500.00	6,500.00	6,500.00	6,500.00
421	522290 EXTERMINATING	2,215.00	2,000.00	2,000.00	2,000.00	2,000.00
421	522320 RENTAL OF EQUIPMENT & VEHICLES	6,368.70	5,000.00	5,000.00	5,000.00	5,000.00
421	523005 INMATE HOUSING	-	5,000.00	5,000.00	5,000.00	5,000.00
421	523010 INMATE FOOD SERVICES	315,704.75	370,000.00	375,000.00	375,000.00	375,000.00
421	523015 PRISONER TRANSPORT	-	2,000.00	2,000.00	2,000.00	2,000.00
421	523201 COMMTELEPHONE	7,740.70	25,000.00	25,000.00	25,000.00	25,000.00
421	523220 COMMPOSTAGE	344.11	500.00	500.00	500.00	500.00
421	523300 ADVERTISING	-	-	-	-	-
421	523400 PRINTING AND BINDING	-	100.00	100.00	100.00	100.00
421	523500 TRAVEL	4,934.29	8,000.00	8,000.00	8,000.00	8,000.00
421	523601 DUES	35.00	-	-	-	-
421	523700 EDUCATION AND TRAINING	3,054.08	5,000.00	5,000.00	5,000.00	5,000.00
TOTA	AL PURCHASED SERVICES	966,359.34	991,100.00	1,026,100.00	1,026,100.00	1,026,100.00

				FY 2017-18	FY 2017-18	FY 2017-18
				Department's	Administrator's	Commission
Account	Expenditure	FY 2015-16	FY 2016-17	Requested	Recommended	Approved
Number	Description	Actual	Budget	Budget	Budget	Budget
Number	Description	Actual	buugei	Buuget	Buugei	Buuget
SUPPLIES						
	OFFICE SUPPLIES	7,396.00	10,000.00	10,000.00	10,000.00	10,000.00
	OPERATIONAL SUPPLIES	7,438.10	12,179.00	12,000.00	12,000.00	12,000.00
	PRISONER SUPPLIES	26,020.72	18,000.00	18,000.00	18,000.00	18,000.00
	JANITORIAL SUPPLIES	33,124.61	40,000.00	40,000.00	40,000.00	40,000.00
	AUTOMOTIVE/MACHINERY SUPPLIES	1,279.20	2,000.00	2,000.00	2,000.00	2,000.00
	WATER/SEWER	51,317.49	45,000.00	45,000.00	45,000.00	45,000.00
	NATURAL GAS	14,159.17	20,000.00	20,000.00	20,000.00	20,000.00
	ELECTRICITY	136,972.96	150,000.00	150,000.00	150,000.00	150,000.00
	GASOLINE/DIESEL	2,455.24	4,000.00	4,000.00	4,000.00	4,000.00
	SMALL EQUIPMENT	17,169.97	24,000.00	24,000.00	24,000.00	24,000.00
	OTHER SUPPLIES	4,354.05	5,000.00	5,000.00	5,000.00	5,000.00
	UNIFORMS	18,576.82	26,000.00	30,000.00	30,000.00	30,000.00
	SPECIAL GEAR	4,594.18	1,500.00	5,000.00	5,000.00	5,000.00
TOTAL SUPP	LIES	324,858.51	357,679.00	365,000.00	365,000.00	365,000.00
CAPITAL O						
	C.OMACHINERY	-	-	-	-	-
	C.O. VEHICLES	-	-	-	-	-
TOTAL CAPIT	TAL OUTLAY	-	-	-	-	-
DEBT SERV						
	PRINCIPAL-JAIL ADMIN	-	1,122,921.00	370,000.00		370,000.00
	INTEREST-JAIL ADMIN	-	79,052.00	114,330.00	114,330.00	114,330.00
TOTAL DEBT	SERVICE	-	1,201,973.00	484,330.00	484,330.00	484,330.00
TOTAL COUN	ITY JAIL	3,855,486.13	5,466,208.00	4,962,344.00	5,007,482.00	5,007,482.00

This department consists of several large expenditures that are not contained in any other departmental budgets including retired employee health insurance premiums, county-wide unemployment insurance, county-wide workers' compensation insurance, and the contingency accounts. In addition, this department also includes property and liability insurance for all county facilities, special project expenses, potential claims and judgements against the county, and indigent burial expenses. This department also includes debt payments for the DFACS building and the BB&T building.

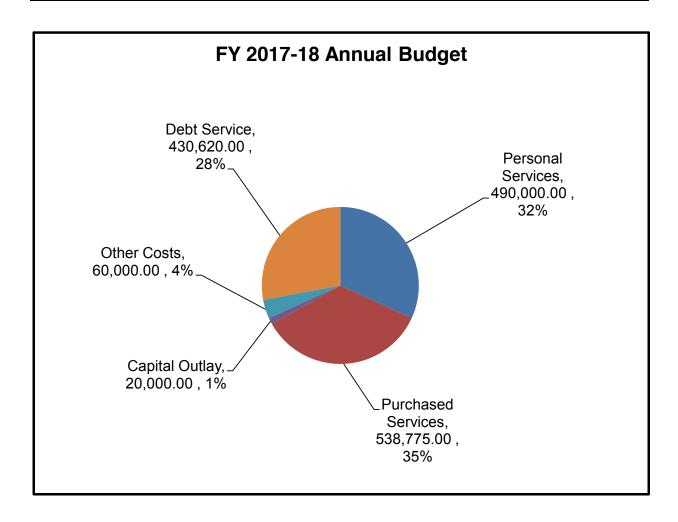
STAFFING PLAN

Position Title	FY 2015-16	FY 2016-17	FY 2017-18
No positions in this department	-	-	-
TOTAL POSITIONS	-	-	

FY 2017-18 BUDGET HIGHLIGHTS

- Total capital outlay expenditures decreased due to the completion of the Gordon County Government Plaza and George Chambers building renovations \$1,208,000.
- Total debt service expenditures decreased due to bond refunding \$535,865.
- Continuation of the contingency account to fund unforeseen expenditures \$50,000.
- Worker's compensation expenses \$445,000.
- Property insurance expenditures \$360,000.

			FY 2017-18	FY 2017-18	
			Administrator's	Commission	% Change
Expenditure	FY 2015-16	FY 2016-17	Recommended	Approved	From
Description	Actual	Budget	Budget	Budget	FY 2016-17
Personal Services	452,082.72	475,000.00	490,000.00	490,000.00	3.16%
Purchased Services	476,222.35	538,775.00	538,775.00	538,775.00	0.00%
Supplies	817.98	-	-	-	-
Capital Outlay	1,690,823.87	1,208,000.00	-	20,000.00	-98.34%
Other Costs	12,700.00	60,000.00	60,000.00	60,000.00	0.00%
Debt Service	445,854.08	966,485.00	430,620.00	430,620.00	-55.44%
TOTAL EXPENDITURES	3,078,501.00	3,248,260.00	1,519,395.00	1,539,395.00	-52.61%



				FY 2017-18	FY 2017-18	FY 2017-18
				Department's	Administrator's	Commission
Account	Expenditure	FY 2015-16	FY 2016-17	Requested	Recommended	Approved
Number	Description	Actual	Budget	Budget	Budget	Budget
PERSONAL SE	·	9,535.72	15,000.00	30,000.00	30,000.00	30,000.00
	UNEMPLOYMENT INSURANCE	9,000.72	15,000.00	15,000.00	15,000.00	15,000.00
	WORKERS COMPENSATION	442,547.00	445,000.00	445,000.00	445,000.00	445,000.00
TOTAL PERSON		452,082.72	475,000.00	490,000.00	490,000.00	490,000.00
PURCHASED S			·	·		·
	ATTORNEY EXPENSES	-	=	-	-	-
	ATTORNEY	7,500.00	-	-	-	-
	CONTINGENCY	(5,257.36)	50,000.00	50,000.00	50,000.00	50,000.00
	CONSULTING	-	19,000.00	19,000.00	19,000.00	19,000.00
	RENTAL OF LAND & BLDGS	-	2,500.00	2,500.00	2,500.00	2,500.00
	INSURANCE, OTHER THAN EMPLOY COMMINTERNET	360,151.33 104,461.57	360,000.00 95,000.00	360,000.00 95,000.00	360,000.00 95,000.00	360,000.00 95,000.00
	POSTAGE	164.00	250.00	250.00	250.00	250.00
	BANK TRANSACTION FEES	9,202.81	12,000.00	12,000.00	12,000.00	12,000.00
	BAD CHECK FEES	9,202.61	25.00	25.00	25.00	25.00
TOTAL PURCHA		476,222,35	538,775.00	538,775.00	538,775.00	538,775.00
1017121 01101171	010 01.111010	11 0,222.00	000,110.00	000,110.00	000,110.00	000,110.00
SUPPLIES						
	SMALL EQUIPMENT-COMPUTER	817.98	-	-	-	-
	OTHER SUPPLIES	-	-	-	-	-
TOTAL SUPPLIE	S	817.98	-	-	-	-
CAPITAL OUTL			40,000,00			
	C.O. SITE IMPROVEMENTS C.O. BUILDINGS	2,400.00	10,000.00	-	-	-
	C.O. BUILDINGS C.O. BUILDING -CDBG-VAC	508,144.86	-	-	-	-
	C.O. BUILDING-GDBG-VAC	506,144.60	-	-	-	-
	C.O. BUILDING-AG CENTER C.O. BUILDING -CDBG-GEORGE CHAMBERS		100,000.00		-	
	C.O. BB&T BUILDING	1,095,407.93	100,000.00			
	C.O. BB&T RENOVATION	84,871.08	1,098,000.00	-	_	20,000.00
	C.O OTHER	-	-	-	-	-
TOTAL CAPITAL		1,690,823.87	1,208,000.00	-	-	20,000.00
OTHER COSTS		•	•			
	CLAIMS & JUDGMENTS	-	30,000.00			30,000.00
	INDIGENT FUNERAL	12,700.00	30,000.00	30,000.00	30,000.00	30,000.00
	TORNADO RELIEF EXPENSES	-	-	-	-	-
TOTAL OTHER C	COSTS	12,700.00	60,000.00	60,000.00	60,000.00	60,000.00
DEBT SERVICE						
	PRINCIPAL-CL-BB&T-FOREMOST	-	=	=	-	-
	PRINCIPAL-DFACS	170,772.85	179,369.00	188,398.00	188,398.00	188,398.00
	PRINCIPAL-2015 REVENUE BOND	72,485.73	476,139.00	90,000.00	90,000.00	90,000.00
	NTEREST-CL-BB&T-FOREMOST	-		-	-	
	INTEREST-DFACS	140,122.21	131,529.00	122,503.00	122,503.00	122,503.00
	INTEREST-2015 REVENUE BOND	38,906.61	49,464.00	29,719.00	29,719.00	29,719.00
100100 582305						
	DEBT ISSUANCE COST	23,566.68	129,984.00	-	-	-
TOTAL DEBT SE		23,566.68 445,854.08	129,984.00 966,485.00	430,620.00	430,620.00	430,620.00
	RVICE			430,620.00	430,620.00	430,620.00 1,539,395.00



The Board of County Commissioners is composed of five members elected by the voters through at-large elections for four year staggered terms. The Board, as the county's governing authority, is responsible for establishing policy for county operations, enacting ordinances and resolutions to promote the county's health, safety, and welfare, and approving the annual budget and millage rate which funds the operations of the constitutional officers as well as the departments under the Board's jurisdiction. The Board appoints a county administrator to supervise the day-to-day operations of the county.

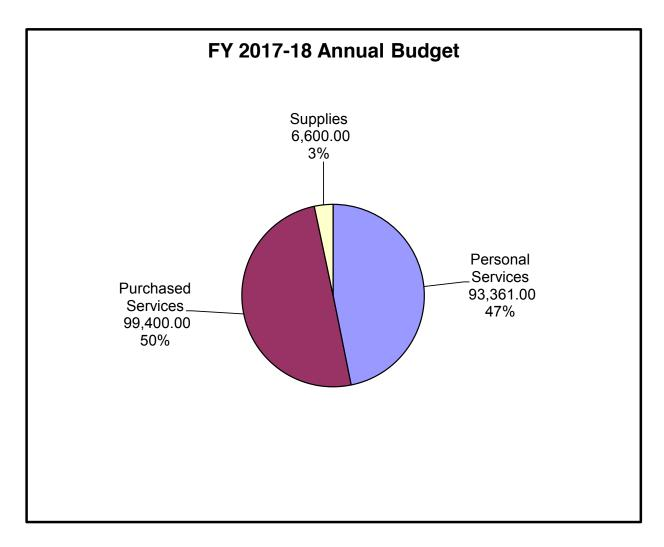
STAFFING PLAN

Position Title	FY 2015-16	FY 2016-17	FY 2017-18
County Commissioners (Elected)	5	5	5
TOTAL POSITIONS	5	5	5

FY 2017-18 BUDGET HIGHLIGHTS

• Group insurance expenditure decreased due to commissioner declining coverage - \$20,371.

			FY 2017-18	FY 2017-18	
			Administrator's	Commission	% Change
Expenditure	FY 2015-16	FY 2016-17	Recommended	Approved	From
Description	Actual	Budget	Budget	Budget	FY 2016-17
Personal Services	116,837.14	114,727.00	93,361.00	93,361.00	-18.62%
Purchased Services	69,943.97	99,400.00	99,400.00	99,400.00	0.00%
Supplies	5,721.09	6,600.00	6,600.00	6,600.00	0.00%
Capital Outlay	-	ı	-	-	-
TOTAL EXPENDITURES	192,502.20	220,727.00	199,361.00	199,361.00	-9.68%



TOTAL BOARD OF COUNTY COMMISSIONERS

				FY 2017-18	FY 2017-18	FY 2017-18
				Department's	Administrator's	Commission
Account	Expenditure	FY 2015-16	FY 2016-17	Requested	Recommended	Approved
	Description			· ·		
Number	Description	Actual	Budget	Budget	Budget	Budget
PERSONAL	SERVICES					
400 511100	REGULAR EMPLOYEES SALARIES	47,630.86	46,443.00	46,513.00	46,513.00	46,513.00
400 511900	OTHER PAY	13,390.00	-	-	-	-
	GROUP INSURANCE	51,588.23	63,660.00	43,289.00	43,289.00	43,289.00
	FICA CONTRIBUTIONS	4,228.05	4,624.00	3,559.00	3,559.00	3,559.00
TOTAL PERSO	ONAL SERVICES	116,837.14	114,727.00	93,361.00	93,361.00	93,361.00
PURCHASEL						
	OTHER TECHNICAL SERVICES	-	1,500.00	1,500.00	1,500.00	1,500.00
	R&M-VEHICLES	26.51	500.00	500.00	500.00	500.00
	COMMTELEPHONE	1,755.97	3,100.00	3,100.00	3,100.00	3,100.00
	COMMPOSTAGE	60.75	300.00	300.00	300.00	300.00
	ADVERTISING	2,913.21	6,500.00	6,500.00	6,500.00	6,500.00
	PRINTING AND BINDING TRAVEL	456.36	500.00 17.000.00	500.00 17.000.00	500.00 17.000.00	500.00 17.000.00
		6,196.64	,	,	,	,
400 523601 400 523700		50,740.76 7,793.77	55,000.00	55,000.00 15,000.00	55,000.00	55,000.00
	EDUCATION AND TRAINING HASED SERVICES	69,943.97	15,000.00 99.400.00	99.400.00	15,000.00 99.400.00	15,000.00 99,400.00
TOTAL PUNC	HASED SERVICES	09,943.97	33,400.00	33,400.00	99,400.00	33,400.00
SUPPLIES						
	OFFICE SUPPLIES	107.38	150.00	150.00	150.00	150.00
	OPERATIONAL SUPPLIES	627.30	1,000.00	1,000.00	1,000.00	1,000.00
	GASOLINE/DIESEL	107.76	600.00	600.00	600.00	600.00
	BOOKS AND PERIODICALS	126.84	450.00	450.00	450.00	450.00
		45.00	100.00	100.00	100.00	100.00
	SMALL EQUIPMENT SMALL EQUIPMENT-COMPUTERS	-	-	-	-	-
	OTHER SUPPLIES	4.706.81	4,200.00	4,200.00	4,200.00	4,200.00
	AWARDS	4,700.01	100.00	100.00	100.00	100.00
TOTAL SUPPL		5,721.09	6,600.00	6,600.00	6,600.00	6,600.00
TOTAL SUPPL	LILO	5,721.09	0,000.00	0,000.00	0,000.00	0,000.00
CAPITAL OU	JTLAY					
		-	-	-	-	-
TOTAL CAPIT	AL OUTLAY	-	-	-	-	-
		•				

192,502.20

220,727.00

199,361.00

199,361.00

199,361.00



The County Attorney is appointed by and is directly responsible to the Board of County Commissioners. This position provides legal research, representations, and opinions to the Board of Commissioners, constitutional officers, county departments, and Board appointed commissions and committees. This position also prepares ordinances, contracts and other legal documents, conducts property acquisitions and closings for property transactions, and responds to insurance carrier questions regarding claims against the county. In addition, this position also represents the county commissioners, county officials, and employees in court proceedings, and attends commission and other meetings where county business is conducted.

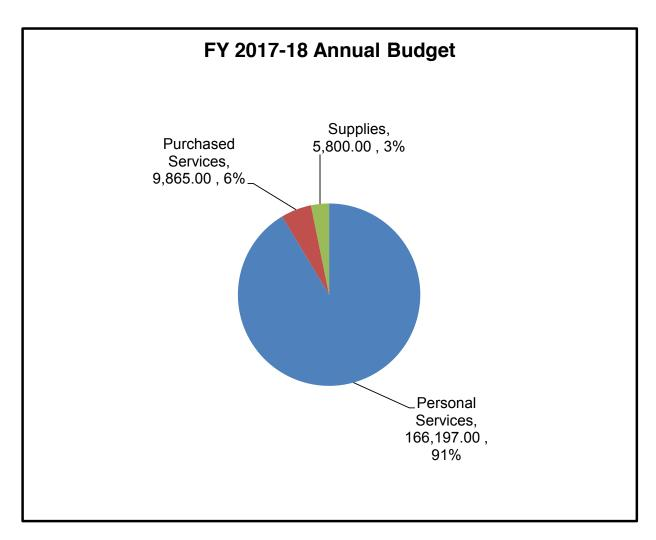
STAFFING PLAN

Position Title	FY 2015-16	FY 2016-17	FY 2017-18
County Attorney	1	1	1
TOTAL POSITIONS	1	1	1

FY 2017-18 BUDGET HIGHLIGHTS

 Personal services expenditures increased due to the County Attorney performing additional duties as the Interim County Administrator - \$16,955.

			FY 2017-18	FY 2017-18	
			Administrator's	Commission	% Change
Expenditure	FY 2015-16	FY 2016-17	Recommended	Approved	From
Description	Actual	Budget	Budget	Budget	FY 2016-17
Personal Services	107,636.60	146,428.00	166,197.00	166,197.00	13.50%
Purchased Services	8,352.00	9,865.00	9,865.00	9,865.00	0.00%
Supplies	2,677.12	5,800.00	5,800.00	5,800.00	0.00%
Capital Outlay	-	ı	-	-	-
TOTAL EXPENDITURES	118,665.72	162,093.00	181,862.00	181,862.00	12.20%



				EV 0047.40	E)/ 0047 40	E)/ 0047 40
				FY 2017-18	FY 2017-18	FY 2017-18
				Department's	Administrator's	Commission
Account	Expenditure	FY 2015-16	FY 2016-17	Requested	Recommended	Approved
Number	Description	Actual	Budget	Budget	Budget	Budget
PERSONAL	SERVICES					
401 511100	REGULAR EMPLOYEES SALARIES	74,198.09	111,033.00	111,034.00	128,132.00	128,132.00
401 511400	VACATION PAY	3,560.78	=	-	-	-
	SICK PAY	197.82	ı	ı	-	-
	HOLIDAY PAY	3,165.14	-	-	-	-
	LONGEVITY PAY	-	30.00	45.00	45.00	45.00
	OTHER PAY	5,000.00	-	-	-	-
	GROUP INSURANCE	12,092.28	21,220.00	21,645.00	21,645.00	21,645.00
	FICA CONTRIBUTIONS	6,653.01	8,898.00	8,899.00	10,273.00	10,273.00
	RETIREMENT CONTRIBUTIONS	2,769.48	5,247.00	5,247.00	6,102.00	6,102.00
TOTAL PERSO	ONAL SERVICES	107,636.60	146,428.00	146,870.00	166,197.00	166,197.00
PURCHASEI		,	4 400 00	4 400 00	4 400 00 1	4 400 00 1
	RENTAL OF EQUIPMENT & VEHICLES	-	1,100.00	1,100.00	1,100.00	1,100.00
	COMMTELEPHONE	-	2,250.00	2,250.00	2,250.00	2,250.00
	COMMPOSTAGE TRAVEL	594.00	265.00 2.500.00	265.00 2.500.00	265.00 2.500.00	265.00 2.500.00
401 523601		258.00	1,250.00	1,250.00	1,250.00	1,250.00
	EDUCATION AND TRAINING	7.500.00	2.500.00	2.500.00	2.500.00	2.500.00
	HASED SERVICES	8.352.00	9.865.00	9.865.00	9.865.00	9.865.00
SUPPLIES		-,	,,,,,,,,,,,,,,,,,,,,,,,,,,,,,,,,,,,,,,,	,	,,	,,,,,,,,,,,,,,,,,,,,,,,,,,,,,,,,,,,,,,,
	OFFICE SUPPLIES	977.12	1,200.00	1,200.00	1,200.00	1,200.00
	BOOKS AND PERIODICALS	1 700 00	2,000.00	2,000.00	2,000.00	2,000.00
	SMALL EQUIPMENT	1,700.00	2,500.00	2,500.00	2,500.00	2,500.00
401 531700 TOTAL SUPPI	OTHER SUPPLIES	0.677.10	100.00	100.00 5.800.00	100.00 5.800.00	100.00 5.800.00
TOTAL SUPPL	LIES	2,677.12	5,800.00	5,800.00	5,800.00	5,800.00
CAPITAL OU	JTLAY					
		-	1	ı	-	-
TOTAL CAPIT	AL OUTLAY	-	-	-	-	-
T0T41 06:***						
TOTAL COUN	TY ATTORNEY	118,665.72	162,093.00	162,535.00	181,862.00	181,862.00



The County Clerk is appointed by and is directly responsible to the Board of County Commissioners. This position serves as clerk to the Board of Commissioners and prepares the commission agendas, notifies the media of all Board meetings, records all commission meetings, prepares commission meeting minutes, maintains all county records, and responds to open records requests. In addition, this department also arranges training and travel plans for the Board members, maintains all renewals and new applications for beer and wine licenses, receives citizens' complaints and refers them to the appropriate department for resolution.

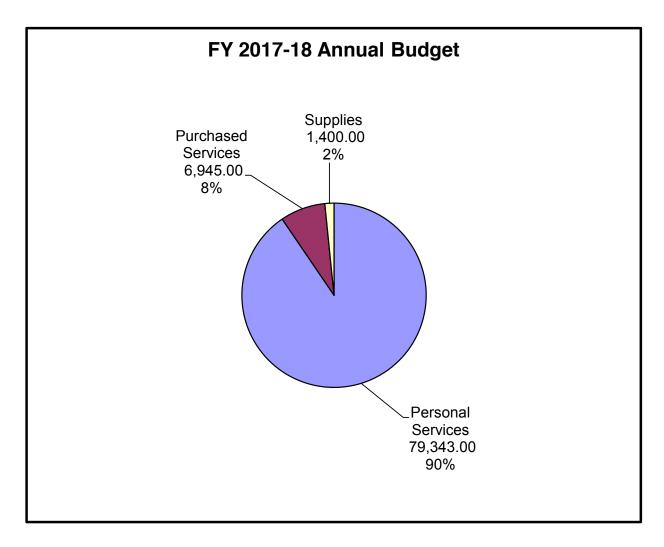
STAFFING PLAN

Position Title	FY 2015-16	FY 2016-17	FY 2017-18
County Clerk	1	1	1
TOTAL POSITIONS	1	1	1

FY 2017-18 BUDGET HIGHLIGHTS

• No significant change from the previous fiscal year budget.

			FY 2017-18	FY 2017-18	
			Administrator's	Commission	% Change
Expenditure	FY 2015-16	FY 2016-17	Recommended	Approved	From
Description	Actual	Budget	Budget	Budget	FY 2016-17
Personal Services	76,858.79	77,780.00	79,343.00	79,343.00	2.01%
Purchased Services	3,441.51	6,945.00	6,945.00	6,945.00	0.00%
Supplies	490.15	1,400.00	1,400.00	1,400.00	0.00%
Capital Outlay	-	ı	-	-	-
TOTAL EXPENDITURES	80,790.45	86,125.00	87,688.00	87,688.00	1.81%



				FY 2017-18	FY 2017-18	FY 2017-18
				Department's	Administrator's	Commission
Account	Expenditure	FY 2015-16	FY 2016-17	Requested	Recommended	Approved
Number	Description	Actual	Budget	Budget	Budget	Budget
Hamber	Becomption	7 totaai	Daaget	Budget	Daaget	Budget
PERSONAL	SERVICES					
402 511100	REGULAR EMPLOYEES SALARIES	51,959.44	60,414.00	60,415.00	61,621.00	61,621.00
	VACATION PAY	5,087.95	-	-	-	-
	SICK PAY	653.77	-	-	-	-
	HOLIDAY PAY	2,273.98	-	=	-	=
	LONGEVITY PAY	285.00	300.00	315.00	315.00	315.00
	OTHER PAY	-	-	-	-	-
	GROUP INSURANCE	8,710.36	9,174.00	9,357.00	9,357.00	9,357.00
	FICA CONTRIBUTIONS	4,818.39	4,876.00	4,877.00	4,974.00	4,974.00
	RETIREMENT CONTRIBUTIONS	3,069.90	3,016.00	3,016.00	3,076.00	3,076.00
TOTAL PERSO	ONAL SERVICES	76,858.79	77,780.00	77,980.00	79,343.00	79,343.00
PURCHASE						
	RENTAL OF EQUIPMENT & VEHICLES	1,358.18	1,100.00	1,400.00	1,400.00	1,400.00
	COMMTELEPHONE	360.40	1,020.00	720.00	720.00	720.00
	COMMPOSTAGE	31.51	500.00	500.00	500.00	500.00
	PRINTING AND BINDING	1,666.42	3,000.00	3,000.00	3,000.00	3,000.00
402 523500 402 523601	TRAVEL	25.00	950.00 25.00	950.00 25.00	950.00 25.00	950.00 25.00
	EDUCATION AND TRAINING	25.00	350.00	350.00	350.00	350.00
	HASED SERVICES	3.441.51	6,945.00	6,945.00	6,945.00	6,945.00
TOTAL PURC	HASED SERVICES	3,441.51	6,945.00	6,945.00	0,945.00	6,945.00
SUPPLIES						
	OFFICE SUPPLIES	390.15	1,200.00	1,200.00	1,200.00	1,200.00
	OPERATIONAL SUPPLIES	-	100.00	100.00	100.00	100.00
	SMALL EQUIPMENT	100.00	100.00	100.00	100.00	100.00
TOTAL SUPPI	LIES	490.15	1,400.00	1,400.00	1,400.00	1,400.00
CAPITAL OU	JTLAY					
		-	-	-	-	-
TOTAL CAPIT	AL OUTLAY	-	-	-	-	-
TOTAL COUN	TY CLERK	80,790.45	86,125.00	86,325.00	87,688.00	87,688.00



The Human Resources Department is responsible for recruiting and selecting employees for all county departments and assisting the constitutional officers in their recruitment and selection process. This department also prepares all payroll documents and other required reports, maintains all employee records, administers all employee benefits including health, dental, and retirement, and assists all employees with their benefit questions and concerns. In addition, this department conducts in-house employee training on various topics including safety, retirement, and harassment issues, performs pre-employment and random drug testing, and oversees the county's risk management program and workers' compensation program.

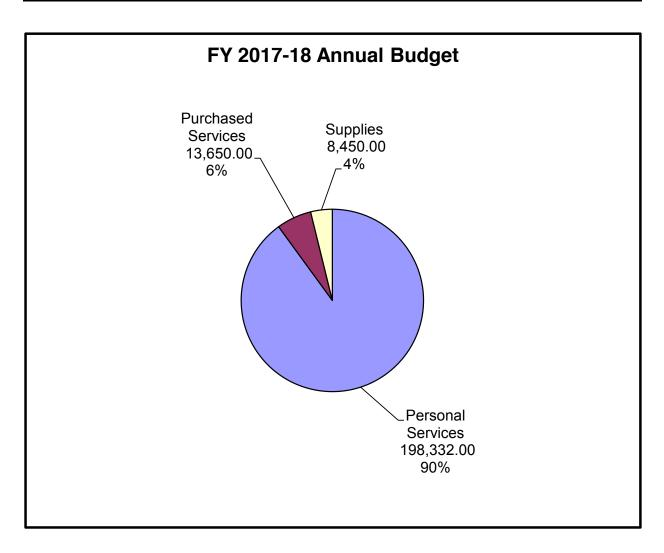
STAFFING PLAN

Position Title	FY 2015-16	FY 2016-17	FY 2017-18
Human Resources Director	1	1	1
Risk Manager	1	1	1
TOTAL POSITIONS	2	2	2

FY 2017-18 BUDGET HIGHLIGHTS

No significant change from the previous fiscal year budget.

			FY 2017-18	FY 2017-18	
			Administrator's	Commission	% Change
Expenditure	FY 2015-16	FY 2016-17	Recommended	Approved	From
Description	Actual	Budget	Budget	Budget	FY 2016-17
Personal Services	185,102.08	194,444.00	198,332.00	198,332.00	2.00%
Purchased Services	9,031.28	12,650.00	13,650.00	13,650.00	7.91%
Supplies	6,316.69	8,200.00	8,450.00	8,450.00	3.05%
Capital Outlay	-	ı	-	-	-
TOTAL EXPENDITURES	200,450.05	215,294.00	220,432.00	220,432.00	2.39%



				FY 2017-18	FY 2017-18	FY 2017-18
				Department's	Administrator's	Commission
Account	Expenditure	FY 2015-16	FY 2016-17	Requested	Recommended	Approved
Number	Description	Actual	Budget	Budget	Budget	Budget
Number	Description	Actual	Duaget	Duaget	Duaget	Duuget
PERSONAL	SERVICES					
403 511100	REGULAR EMPLOYEES SALARIES	113,463.36	133,745.00	133,735.00	136,405.00	136,405.00
	VACATION PAY	12,140.67	-	-	-	-
	SICK PAY	1,447.50	_	-	_	-
	HOLIDAY PAY	5,035.00	_	_	_	_
	LONGEVITY PAY	750.00	780.00	810.00	810.00	810.00
	OTHER PAY	628.75	-	-	-	-
	GROUP INSURANCE	34,398.07	42,440.00	43,289.00	43,289.00	43,289.00
	FICA CONTRIBUTIONS	10,441.48	10,802.00	10,804.00	11,018.00	11,018.00
	RETIREMENT CONTRIBUTIONS	6,797.25	6,677.00	6,676.00	6,810.00	6,810.00
	ONAL SERVICES	185,102.08	194,444.00	195,314.00	198,332.00	198,332.00
	D SERVICES					
	DATA PROCESSING	-	600.00	-	-	-
	OTHER TECHNICAL SERVICES	6,788.00	6,900.00	8,500.00	8,500.00	8,500.00
	RENTAL OF EQUIPMENT & VEHICLES	1,358.18	1,200.00	1,200.00	1,200.00	1,200.00
	COMMTELEPHONE	649.01	1,500.00	1,500.00	1,500.00	1,500.00
	COMMPOSTAGE	79.03	500.00	500.00	500.00	500.00
	ADVERTISING	-	600.00	-	-	-
	PRINTING AND BINDING	-	-	600.00	600.00	600.00
	TRAVEL	-	200.00	200.00	200.00	200.00
403 523601		100.00	150.00	150.00	150.00	150.00
	EDUCATION AND TRAINING	57.06	1,000.00	1,000.00	1,000.00	1,000.00
TOTAL PURC	CHASED SERVICES	9,031.28	12,650.00	13,650.00	13,650.00	13,650.00
SUPPLIES						
	OFFICE SUPPLIES	1,813.33	2,900.00	4,000.00	4,000.00	4,000.00
	OPERATIONAL SUPPLIES	-	100.00	100.00	100.00	100.00
	BOOKS AND PERIODICALS	-	500.00	250.00	250.00	250.00
	SMALL EQUIPMENT	2,208.56	1,200.00	600.00	600.00	600.00
	AWARDS	2,294.80	3,500.00	3,500.00	3,500.00	3,500.00
TOTAL SUPP	LIES	6,316.69	8,200.00	8,450.00	8,450.00	8,450.00
CAPITAL O	UTLAY					
	<u> </u>	-	-	-	-	-
TOTAL CAPIT	TAL OUTLAY	-	-	-	-	-
TOTAL HUMA	AN RESOURCES	200,450.05	215,294.00	217,414.00	220,432.00	220,432.00



The Finance Department is responsible for the total accounting and finance functions for the county including processing and recording account receivables and account payables, maintaining fixed asset records, preparing and monitoring the annual budget, and maintaining and adjusting the general ledger. This department is also responsible for preparing the annual financial statements and notes to the financial statements, coordinating the annual audit, preparing all financial reports required by federal, state, and other regulatory agencies, and ensuring compliance with all financial related legal requirements. The Finance Department is also responsible for all purchasing functions, such as processing requisitions, issuing and maintaining the purchase order and encumbrance system, ensuring adherence to county-issued contracts, developing specifications and soliciting for bids and proposals for various purchases in accordance with legal and economic requirements to ensure fair and open competition, and maintaining vendor relations. In addition, this department is in charge of the **records retention** program that provides for the security, maintenance, retrieval, archival, and disposition of records for all county departments in accordance with state guidelines.

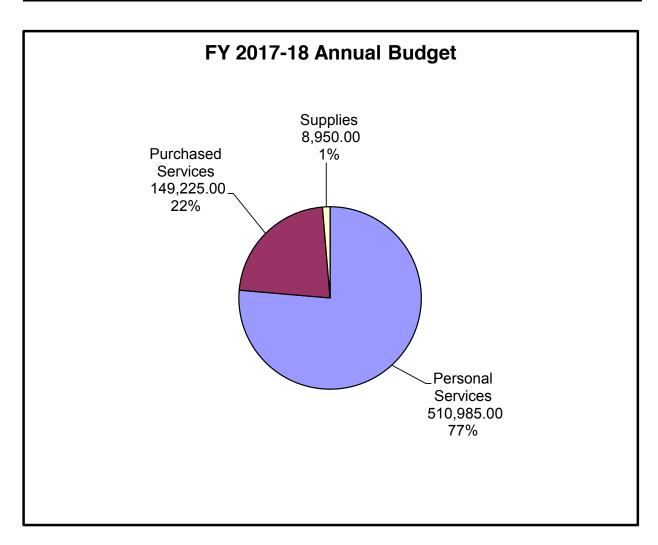
STAFFING PLAN

Position Title	FY 2015-16	FY 2016-17	FY 2017-18
Finance Director	1	1	1
Controller	1	1	1
Accountant	1	1	1
Senior Accounting Technician & Financial Asst.	1	1	1
Accounting Technician	1	1	1
Purchasing Director	1	1	1
Records Manager	1	1	1
TOTAL POSITIONS	7	7	7

FY 2017-18 BUDGET HIGHLIGHTS

No significant change from the previous fiscal year budget.

			FY 2017-18	FY 2017-18	
			Administrator's	Commission	% Change
Expenditure	FY 2015-16	FY 2016-17	Recommended	Approved	From
Description	Actual	Budget	Budget	Budget	FY 2016-17
Personal Services	466,382.38	508,350.00	510,985.00	510,985.00	0.52%
Purchased Services	109,541.33	146,725.00	149,225.00	149,225.00	1.70%
Supplies	11,224.83	11,450.00	8,950.00	8,950.00	-21.83%
Capital Outlay	-	ı	-	-	-
TOTAL EXPENDITURES	587,148.54	666,525.00	669,160.00	669,160.00	0.40%



TOTAL FINANCE DEPARTMENT

				FY 2017-18	FY 2017-18	FY 2017-18
			=> < 0.0 < 0.4 =	Department's	Administrator's	Commission
Account	Expenditure	FY 2015-16	FY 2016-17	Requested	Recommended	Approved
Number	Description	Actual	Budget	Budget	Budget	Budget
PERSONAL	SERVICES					
	REGULAR EMPLOYEES SALARIES	289,088.62	337,306.00	349,654.00	356,632.00	356,632.00
	OVERTIME	298.43	-	=	-	-
	VACATION PAY	21,803.38	-	-	-	-
	SICK PAY	10,772.28	-	-	-	-
	HOLIDAY PAY	12,632.44	-	-	-	-
	LONGEVITY PAY	2,235.00	2,340.00	2,490.00	2,490.00	2,490.00
	OTHER PAY	79.58	21,461.00	-	-	-
	GROUP INSURANCE	86,112.13	103,227.00	105,292.00	105,292.00	105,292.00
	FICA CONTRIBUTIONS RETIREMENT CONTRIBUTIONS	26,347.81 17,012.71	27,265.00 16,751.00	28,270.00 17,393.00	28,830.00 17,741.00	28,830.00 17,741.00
	ONAL SERVICES	466,382.38	508,350.00	503,099.00	510,985.00	510,985.00
. OTAL I LITO		400,002.00	000,000.00	555,555.00	010,000.00	010,303.00
PURCHASE			000.00			202.00
	ACCOUNTING FEES	-	200.00	200.00	200.00	200.00
	AUDITING FEES	44,900.00	52,500.00	55,000.00 15,000.00	55,000.00	55,000.00
	CONSULTING DATA PROCESSING	9,935.00 39,590.25	15,000.00 58,500.00	58,500.00	15,000.00 58,500.00	15,000.00 58,500.00
	DISPOSAL	1,577.35	2,500.00	2,500.00	2,500.00	2,500.00
	R&M-MACHINERY	1,577.35	100.00	100.00	100.00	100.00
	R&M-COMPUTERS	-	100.00	100.00	100.00	100.00
	RENTAL OF EQUIPMENT & VEHICLES	4,464.53	5,000.00	5,000.00	5,000.00	5,000.00
	COMMTELEPHONE	2,377.41	3,000.00	3,000.00	3,000.00	3,000.00
	COMMPOSTAGE	2,558.66	3,100.00	3,100.00	3,100.00	3,100.00
	ADVERTISING	-	150.00	150.00	150.00	150.00
	PRINTING AND BINDING	759.33	1,000.00	1,000.00	1,000.00	1,000.00
	TRAVEL	1,180.80	1,800.00	1,800.00	1,800.00	1,800.00
410 523601		970.00	1,000.00	1,000.00	1,000.00	1,000.00
	ESCROW SERVICE FEES	275.00	275.00	275.00	275.00	275.00
	EDUCATION AND TRAINING	953.00	2,500.00	2,500.00	2,500.00	2,500.00
TOTAL PURC	HASED SERVICES	109,541.33	146,725.00	149,225.00	149,225.00	149,225.00
SUPPLIES			,			
	OFFICE SUPPLIES	6,125.62	6,200.00	6,200.00	6,200.00	6,200.00
410 531110	OPERATIONAL SUPPLIES	1,006.97	1,000.00	1,000.00	1,000.00	1,000.00
	BOOKS AND PERIODICALS	683.09	500.00	500.00	500.00	500.00
	SMALL EQUIPMENT	3,154.55	3,500.00	1,000.00		1,000.00
	OTHER SUPPLIES	254.60	250.00	250.00	250.00	250.00
TOTAL SUPPL	LIES	11,224.83	11,450.00	8,950.00	8,950.00	8,950.00
CAPITAL OU	JTLAY					
		-	-	-	-	-
TOTAL CAPIT	AL OUTLAY	-	-	-	-	-

587,148.54 666,525.00

661,274.00

669,160.00

669,160.00



The Information Technology Department is responsible for the acquisition, implementation, and maintenance of the county's Local Area Network (LAN), Wide Area Network (WAN), and wireless networks. This department maintains 40 virtual servers, over 350 desktop and laptop computers, multi-building security camera system, network electronics, and other related items such as printers. The IT Department also maintains the county's high speed Internet connection, all county software including e-mail, voice-mail, back-ups, court programs, and network security software. This department also maintains two websites, an inmate information site, all social media services, the county-wide VOIP telephone system, and court video system.

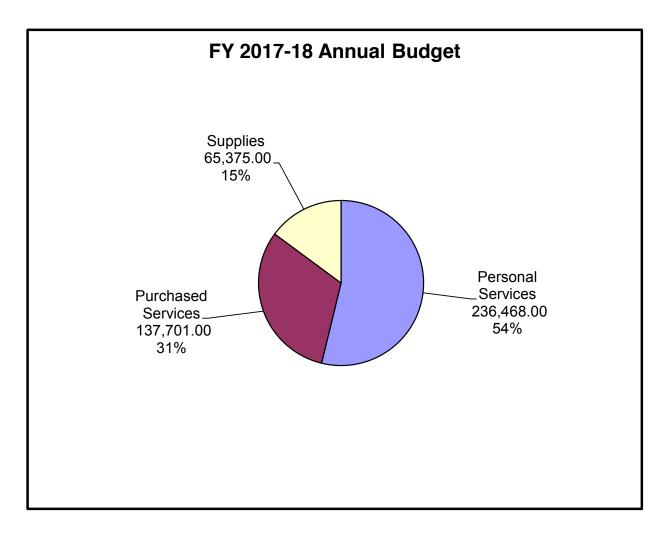
STAFFING PLAN

Position Title	FY 2015-16	FY 2016-17	FY 2017-18
Information Technology Director	1	1	1
Network Specialist	2	2	2
TOTAL POSITIONS	3	3	3

FY 2017-18 BUDGET HIGHLIGHTS

- Group insurance increased due to an employee changing from single to family coverage-\$13,320.
- Rental of equipment expenditures increased \$13,726 due to a life cycle replacement of data servers using a 48 month lease agreement.
- Small equipment expenditure increased due to the age of data switches and routers-\$9,875.

			FY 2017-18	FY 2017-18	
			Administrator's	Commission	% Change
Expenditure	FY 2015-16	FY 2016-17	Recommended	Approved	From
Description	Actual	Budget	Budget	Budget	FY 2016-17
Personal Services	207,256.98	219,800.00	236,468.00	236,468.00	7.58%
Purchased Services	97,799.09	126,975.00	137,701.00	137,701.00	8.45%
Supplies	62,716.48	55,500.00	65,375.00	65,375.00	17.79%
Capital Outlay	-	ı	-	-	-
Debt Service	-	ı	-	-	-
TOTAL EXPENDITURES	367,772.55	402,275.00	439,544.00	439,544.00	9.26%



				FY 2017-18	FY 2017-18	FY 2017-18		
				Department's	Administrator's	Commission		
Account	Expenditure	FY 2015-16	FY 2016-17	Requested	Recommended	Approved		
Number	Description	Actual	Budget	Budget	Budget	Budget		
						<u></u>		
PERSONAL SERVICES								
411 511100	REGULAR EMPLOYEES SALARIES	52,646.29	146,723.00	146,714.00	149,642.00	149,642.00		
	REGULAR HOURLY EMPLOYEES	74,372.50	-	-	-	-		
	OVERTIME	1,220.42	1,576.00	1,545.00	1,576.00	1,576.00		
	VACATION PAY	9,228.31	-	-	-	-		
	SICK PAY	3,931.51	-	-	-	-		
	HOLIDAY PAY	5,520.30	-	-	-	-		
	LONGEVITY PAY	570.00	615.00	660.00	660.00	660.00		
	OTHER PAY	164.00	-	-	-	-		
	GROUP INSURANCE	43,081.48	51,614.00	64,934.00	64,934.00	64,934.00		
	FICA CONTRIBUTIONS	11,300.74	11,952.00	11,953.00	12,190.00	12,190.00		
	RETIREMENT CONTRIBUTIONS	5,221.43	7,320.00	7,320.00	7,466.00	7,466.00		
TOTAL PERS	ONAL SERVICES	207,256.98	219,800.00	233,126.00	236,468.00	236,468.00		
	D SERVICES							
	CONSULTING	26,184.23	30,000.00	30,000.00	30,000.00	30,000.00		
	R&M-MACHINERY	-	2,500.00	2,500.00	2,500.00	2,500.00		
	R&M-VEHICLES	235.99	1,500.00	1,500.00	1,500.00	1,500.00		
	RENTAL OF EQUIPMENT & VEHICLES	24,775.10	40,000.00	60,180.00	53,726.00	53,726.00		
	COMMTELEPHONE	6,439.16	12,000.00	12,000.00	9,000.00	9,000.00		
	COMMPOSTAGE ADVERTISING	9.55	100.00	100.00	100.00	100.00		
	TRAVEL	-	25.00	25.00	25.00	25.00		
411 523500 411 523601		37.00	100.00 250.00	100.00 250.00	100.00 250.00	100.00 250.00		
	EDUCATION AND TRAINING	37.00	500.00	500.00	500.00	500.00		
	LICENSES	40,118.06	40,000.00	40,000.00	40,000.00	40,000.00		
	HASED SERVICES	97,799.09	126,975.00	147,155.00	137,701.00	137,701.00		
SUPPLIES				,	,	,		
	OFFICE SUPPLIES	3,528.46	3,500.00	4,000.00	3,500.00	3,500.00		
	OPERATIONAL SUPPLIES	85.07	500.00	750.00	500.00	500.00		
	GASOLINE/DIESEL	381.48	1,000.00	1,000.00	1,000.00	1,000.00		
	SMALL EQUIPMENT	58,721.47	50,000.00	75,000.00	59,875.00	59,875.00		
	OTHER SUPPLIES UNIFORMS	-	500.00	500.00	500.00	500.00		
411 531701 TOTAL SUPP		60.716.40	- EE E00.00	1,000.00	- 65 275 00	- 65 275 00		
TOTAL SUPPL	LIES	62,716.48	55,500.00	82,250.00	65,375.00	65,375.00		
CAPITAL OL	JTLAY							
411 542100	C.O. MACHINERY	-	-	44,000.00	- 1	-		
TOTAL CAPIT		-	-	44,000.00	-	-		
DEBT SERV	_							
		-	-	-	-	=		
TOTAL DEBT	SERVICE	-	-	-	-	-		
TOTAL INFOR	RMATION TECHNOLOGY DEPARTMENT	367,772.55	402,275.00	506,531.00	439,544.00	439,544.00		



The County Administrator is appointed by and directly responsible to the Board of County Commissioners. This position supervises the daily operations of thirteen departments and coordinates the activities among those departments, elected officials, and outside agencies. The County Administrator implements Board policy, serves as the hiring authority of all department directors under the Board's jurisdiction, prepares the annual budget and bi-monthly commission agendas, and oversees grant applications and grant administration. This department also responds to citizen complaints that cannot be resolved by department directors, informs the Board of the county's financial condition, monitors and ensures that all departments are complying with personnel policies, and attends all county commission meetings.

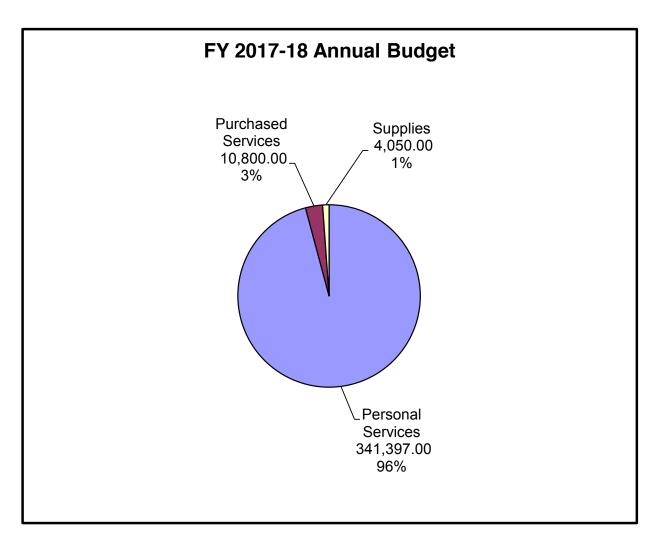
STAFFING PLAN

Position Title	FY 2015-16	FY 2016-17	FY 2017-18
County Administrator	1	1	1
Administrative Assistant (Part-time)	-	1	1
Receptionist (Part-time)	2	2	2
TOTAL POSITIONS	3	4	4

FY 2017-18 BUDGET HIGHLIGHTS

No significant change from the previous fiscal year budget.

			FY 2017-18	FY 2017-18	
			Administrator's	Commission	% Change
Expenditure	FY 2015-16	FY 2016-17	Recommended	Approved	From
Description	Actual	Budget	Budget	Budget	FY 2016-17
Personal Services	169,957.72	214,543.00	218,792.00	341,397.00	59.13%
Purchased Services	5,534.38	10,800.00	10,800.00	10,800.00	0.00%
Supplies	3,169.94	4,050.00	4,050.00	4,050.00	0.00%
Capital Outlay	-	ı	-	ı	-
TOTAL EXPENDITURES	178,662.04	229,393.00	233,642.00	356,247.00	55.30%



				FY 2017-18	FY 2017-18	FY 2017-18
					Administrator's	Commission
Account	Even am distring	EV 2015 16	FY 2016-17	Department's		
Account	Expenditure	FY 2015-16		Requested	Recommended	Approved
Number	Description	Actual	Budget	Budget	Budget	Budget
PERSONAL	SERVICES					
413 511100	REGULAR EMPLOYEES SALARIES	118,702.63	149,236.00	174,253.00	177,613.00	177,613.00
	OVERTIME	55.35	-	ı	-	-
	VACATION PAY	6,416.79	-	-	-	-
	SICK PAY	-	-	-	-	-
	HOLIDAY PAY	4,958.90	-	-	-	-
	LONGEVITY PAY	45.00	90.00	120.00	120.00	120.00
	OTHER PAY GROUP INSURANCE	6,500.00 17,164.12	26,870.00 21,220.00	21,645.00	- 21,645.00	122,605.00 21,645.00
	FICA CONTRIBUTIONS	10.721.94	11,829.00	13,745.00	14.010.00	14,010.00
****	RETIREMENT CONTRIBUTIONS	5.392.99	5,298.00	5,298.00	5.404.00	5,404.00
****	ONAL SERVICES	169,957.72	214,543.00	215,061.00	218,792.00	341,397.00
	ED SERVICES RENTAL OF EQUIPMENT & VEHICLES	1,358.10	1,100.00	1,100.00	1,100.00	1,100.00
	COMMTELEPHONE	798.53	3.000.00	3.000.00	3.000.00	3.000.00
	COMMPOSTAGE	-	350.00	350.00	350.00	350.00
413 523300	ADVERTISING	-	100.00	100.00	100.00	100.00
413 523500	TRAVEL	1,032.75	2,500.00	2,500.00	2,500.00	2,500.00
	1 DUES	1,045.00	1,250.00	1,250.00	1,250.00	1,250.00
	EDUCATION AND TRAINING	1,300.00	2,500.00	2,500.00	2,500.00	2,500.00
TOTAL PURC	CHASED SERVICES	5,534.38	10,800.00	10,800.00	10,800.00	10,800.00
SUPPLIES						
	OFFICE SUPPLIES	739.64	1,200.00	1,200.00	1,200.00	1,200.00
	BOOKS AND PERIODICALS SMALL EQUIPMENT	112.35 2.259.95	250.00 2.500.00	250.00 2.500.00	250.00 2.500.00	250.00 2.500.00
	OTHER SUPPLIES	2,259.95	2,500.00	2,500.00	2,500.00	2,500.00
TOTAL SUPP		3,169,94	4.050.00	4.050.00	4.050.00	4,050.00
TOTAL SUFF	LILO	3,109.94	4,030.00	4,030.00	4,030.00	4,030.00
CAPITAL O	UTLAY					
		-	-	-	-	-
	TAL OUTLAV	-	-	-	-	_
TOTAL CAPIT	IAL OUTLAT					
	NTY ADMINISTRATOR					



The Board of Elections & Voter Registration consists of five members, all of which are appointed by the Board of County Commissioners. One serves as Chairman, two represent the Republican Party, and two represent the Democratic Party for four year terms. This Board is responsible for registering citizens to vote, maintaining voter registration records, mailing out absentee ballots, and training poll workers. In addition, this department also prepares for and conducts all county elections as well as election for the cities of Calhoun, Plainville, Resaca, and Fairmount on a contractual basis whereby each city pays for the cost of their city elections. Lastly, this department keeps abreast of all state laws pertaining to elections and voter registration.

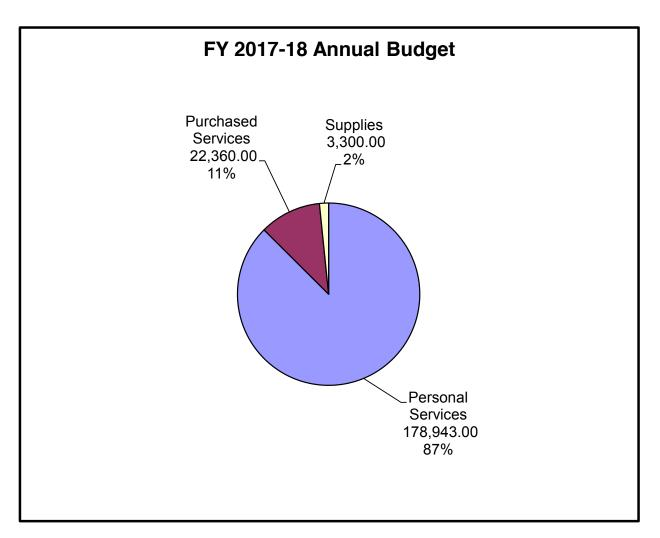
STAFFING PLAN

Position Title	FY 2015-16	FY 2016-17	FY 2017-18
BOE Chairperson	1	1	1
Board Members (Part-time)	4	4	4
Clerk	1	1	1
Poll Workers (as needed)	56	56	56
TOTAL POSITIONS (Full-time)	2	2	2

FY 2017-18 BUDGET HIGHLIGHTS

 Other pay expenditures have decreased from the previous fiscal year due to fewer elections in the current fiscal year - \$11,790.

			FY 2017-18	FY 2017-18	
			Administrator's	Commission	% Change
Expenditure	FY 2015-16	FY 2016-17	Recommended	Approved	From
Description	Actual	Budget	Budget	Budget	FY 2016-17
Personal Services	151,955.45	191,825.00	178,943.00	178,943.00	-6.72%
Purchased Services	12,680.98	20,984.00	22,360.00	22,360.00	6.56%
Supplies	6,600.72	6,576.00	3,300.00	3,300.00	-49.82%
Capital Outlay	-	ı	-	ı	-
TOTAL EXPENDITURES	171,237.15	219,385.00	204,603.00	204,603.00	-6.74%



				FY 2017-18	FY 2017-18	FY 2017-18
				Department's	Administrator's	Commission
Account	Expenditure	FY 2015-16	FY 2016-17	Requested	Recommended	Approved
Number	Description	Actual	Budget	Budget	Budget	Budget
Hambon	Becompaci	, totaai	Daagot	Baagot	Daagot	Budgot
PERSONAL	SERVICES					
	REGULAR EMPLOYEES SALARIES	49,974.15	91,496.00	91,489.00	93,157.00	93,157.00
	REGULAR HOURLY EMPLOYEES	22,404.87	-	-	-	-
	PART-TIME SALARIES	5,762.50	5,460.00	2,784.00	2,784.00	2,784.00
	OVERTIME VACATION DAY	942.83	1,020.00	1,000.00	1,020.00	1,020.00
	VACATION PAY	5,649.77	-	-	-	-
	SICK PAY	478.09	-	-	-	-
	HOLIDAY PAY	3,138.22	- 045.00	400.00	-	- 400.00
	LONGEVITY PAY	615.00	645.00	420.00	420.00	420.00
	OTHER PAY GROUP INSURANCE	20,429.09	36,365.00 42,440.00	44,114.00	24,575.00	24,575.00
	FICA CONTRIBUTIONS	30,932.47 7,682.09	10,228.00	43,289.00 9,307.00	43,289.00 9,443.00	43,289.00 9,443.00
	RETIREMENT CONTRIBUTIONS	3,946.37	4,171.00	4,171.00	4,255.00	4,255.00
	ONAL SERVICES	151,955.45	191,825.00	196,574.00	178,943.00	178,943.00
TOTAL PENS	ONAL SERVICES	151,955.45	191,025.00	190,574.00	170,943.00	170,943.00
	D SERVICES					
	R&M-MACHINERY	-	3,850.00	5,000.00	5,000.00	5,000.00
	RENTAL OF EQUIPMENT & VEHICLES	2,589.45	3,800.00	3,800.00	3,800.00	3,800.00
	COMMTELEPHONE	493.89	1,500.00	1,000.00	1,000.00	1,000.00
	COMMPOSTAGE	4,162.42	4,500.00	4,000.00	4,000.00	4,000.00
	ADVERTISING	1,139.11	1,500.00	2,000.00	2,000.00	2,000.00
	PRINTING AND BINDING	2,431.28	2,274.00	2,700.00	2,700.00	2,700.00
	TRAVEL	824.83	1,950.00	2,250.00	2,250.00	2,250.00
414 523601		170.00	110.00	110.00	110.00	110.00
	EDUCATION AND TRAINING	870.00	1,500.00	1,500.00	1,500.00	1,500.00
TOTAL PURC	HASED SERVICES	12,680.98	20,984.00	22,360.00	22,360.00	22,360.00
SUPPLIES						
	OFFICE SUPPLIES	1,404.90	1,800.00	1,500.00	1,500.00	1,500.00
	SMALL EQUIPMENT	3,339.06	2,376.00	-	-	-
	SMALL EQUIPMENT-COMPUTERS	812.74	1,250.00	-	-	-
	OTHER SUPPLIES	1,044.02	1,150.00	1,800.00	1,800.00	1,800.00
TOTAL SUPP	LIES	6,600.72	6,576.00	3,300.00	3,300.00	3,300.00
CAPITAL OU	UTLAY					
		-	-	-	-	-
TOTAL CAPIT	TAL OUTLAY	-	-	-	-	-
TOTAL ELEC	TIONS & VOTER REGISTRATION	171,237.15	219,385.00	222,234.00	204,603.00	204,603.00



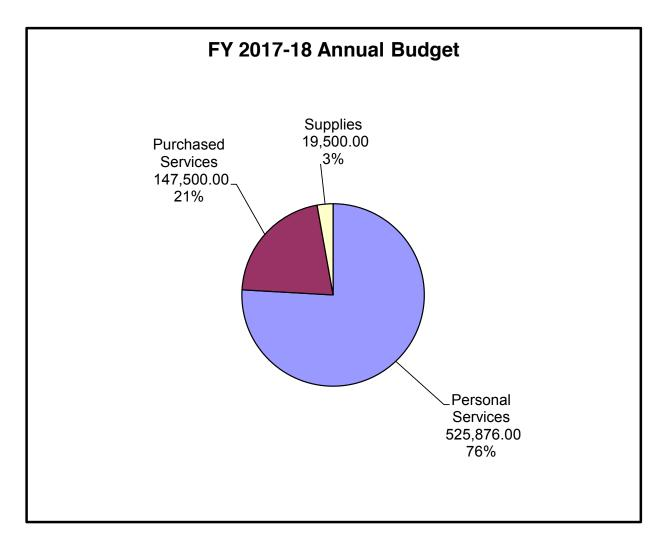
The three member Board of Tax Assessors is appointed by the Board of County Commissioners for six year terms. The Board of Tax Assessors hires the Chief Appraiser. The Chief Appraiser and her staff determines what property in the county is subject to taxation, prepares annual property tax assessments, prepares the annual tax digest, examines and corrects errors in all real and personal property tax returns, ensures that all property is returned for taxes at fair valuation, and that valuations between individual taxpayers are fairly equalized so that each pays, as nearly as possible, only his or her proportionate share of taxes. In addition, this department also hears taxpayer appeals regarding property tax valuations, maintains county tax records and maps, inspects mobile homes located in the county to ensure that the proper decals are attached, compiles building costs, adheres to policies set by the Georgia Department of Revenue, and assists the Board of Tax Assessors.

Position Title	FY 2015-16	FY 2016-17	FY 2017-18
Chief Appraiser	1	1	1
Deputy Chief Appraiser	-	-	-
Senior Appraiser	-	-	-
Appraiser	6	6	6
Administrative Assistant	-	1	1
Receptionist (Part-time)	1	-	-
Board of Tax Assessors (Part-time)	3	3	3
TOTAL POSITIONS	11	11	11

FY 2017-18 BUDGET HIGHLIGHTS

No significant change from the previous fiscal year budget.

			FY 2017-18	FY 2017-18	
			Administrator's	Commission	% Change
Expenditure	FY 2015-16	FY 2016-17	Recommended	Approved	From
Description	Actual	Budget	Budget	Budget	FY 2016-17
Personal Services	403,038.19	522,738.00	525,876.00	525,876.00	0.60%
Purchased Services	149,681.34	146,300.00	147,500.00	147,500.00	0.82%
Supplies	25,426.16	22,000.00	19,500.00	19,500.00	-11.36%
Capital Outlay	-	ı	-	-	-
TOTAL EXPENDITURES	578,145.69	691,038.00	692,876.00	692,876.00	0.27%



TOTAL TAX ASSESSOR

				FY 2017-18	FY 2017-18	FY 2017-18
				Department's	Administrator's	Commission
Account	Expenditure	FY 2015-16	FY 2016-17	Requested	Recommended	Approved
Number	Description	Actual	Budget	Budget	Budget	Budget
PERSONAL						
	REGULAR EMPLOYEES SALARIES	260,871.17	332,809.00	337,516.00	343,949.00	343,949.00
	REGULAR HOURLY EMPLOYEES	6,540.73	-	-	-	-
	PART-TIME SALARIES	-	-	-	-	-
416 511300	OVERTIME	4,052.14	1,530.00	1,500.00	1,530.00	1,530.00
	VACATION PAY	7,714.52	-	-	-	-
	SICK PAY	2,500.50	-	-	-	-
	HOLIDAY PAY	10,771.22	-	-	-	-
	LONGEVITY PAY	285.00	420.00	345.00	345.00	345.00
	OTHER PAY	-	-	-	-	-
	GROUP INSURANCE	78,227.60	145,667.00	136,293.00	136,293.00	136,293.00
	FICA CONTRIBUTIONS	22,479.09	26,796.00	27,167.00	27,686.00	27,686.00
416 512400	RETIREMENT CONTRIBUTIONS	9,596.22	15,516.00	15,758.00	16,073.00	16,073.00
TOTAL PERS	ONAL SERVICES	403,038.19	522,738.00	518,579.00	525,876.00	525,876.00
	D SERVICES ICONSULTING	76,441.37	74,500.00	80,000.00	80,000.00	80,000.00
	R&M-VEHICLES	292.19	1,500.00	1,500.00	1,500.00	1,500.00
	RENTAL OF EQUIPMENT & VEHICLES	9,570.84	8.000.00	8,000.00	8.000.00	8,000.00
	COMMTELEPHONE	11,745.27	9,000.00	9,000.00	9,000.00	9,000.00
	COMMPOSTAGE	18,312.55	20,000.00	20,000.00	20,000.00	20,000.00
	ADVERTISING	538.36	500.00	500.00	500.00	500.00
	PRINTING AND BINDING	330.30	1,500.00	1,500.00	1,500.00	1,500.00
	TRAVEL	23,514.56	24,000.00	20,000.00	20,000.00	20,000.00
416 523601		778.80	1,500.00	1,500.00	1,500.00	1,500.00
	EDUCATION AND TRAINING	8,487.40	5,800.00	5,500.00	5,500.00	5,500.00
	HASED SERVICES	149,681.34	146,300.00	147,500.00	147,500.00	147,500.00
SUPPLIES	OFFICE SUPPLIES	4.827.64	6,500.00	6,000,00	6,000.00	6,000.00
	OPERATIONAL SUPPLIES	1,557.46	1.500.00	1.500.00	1,500.00	1.500.00
	GASOLINE/DIESEL	4,986.61	3,000.00	4,000.00	4,000.00	4,000.00
	BOOKS AND PERIODICALS	1,414.71	1,500.00	1,500.00	1,500.00	1,500.00
	SMALL EQUIPMENT	12,364.74	9.000.00	6,000.00	6,000.00	6.000.00
	OTHER SUPPLIES	275.00	500.00	500.00	500.00	500.00
TOTAL SUPP		25,426.16	22,000.00	19,500.00	19,500.00	19,500.00
CAPITAL OU	UTLAY	25, 22.10	,	10,000.00	15,000.00	,,
	C.OVEHICLES	-	-	-	-	
TOTAL CAPIT	TAL OUTLAY	-	-	-	-	-

578,145.69

691,038.00

685,579.00

692,876.00

692,876.00



This department, under the direction of University of Georgia Extension, distributes updated agricultural research material to local agricultural producers, farmers, and homeowners, assists them with their particular soil, insect, and disease problems, performs pesticide license education, and supervises the state-owned Northwest Georgia Livestock Pavilion. This department also administers the 4-H Youth Development Program, the Family and Consumer Science Program which consists of food safety and nutrition, and the Agriculture and Natural Resource Program which consists of agricultural waste management and environmental issues, horticultural programs, and agricultural awareness. The county contributes utility expenses and performs building and ground maintenance to this state-owned facility.

STAFFING PLAN

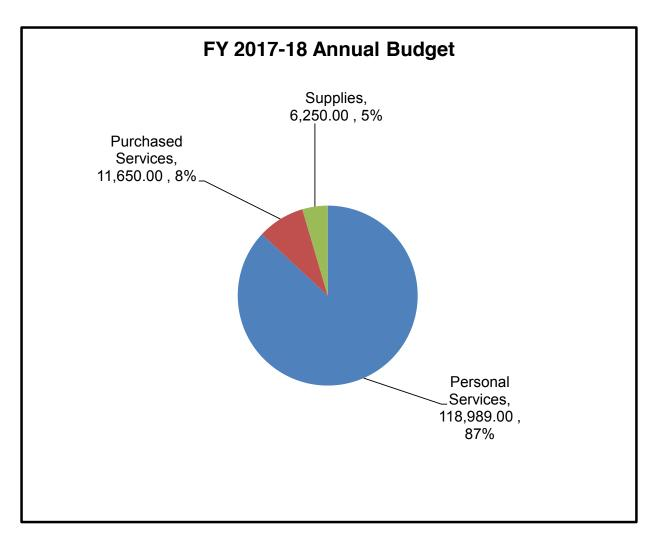
Position Title	FY 2015-16	FY 2016-17	FY 2017-18
Extension Director	1	1	1
Extension Agent	1	1	1
Extension Associate	1	1	1
Program Assistant*	1	1	1
Secretary	1	1	1
TOTAL POSITIONS	5	5	5

^{*}County paid employee

FY 2017-18 BUDGET HIGHLIGHTS

 Group insurance expenditure decreased due to an employee moving from family to single coverage - \$11,863.

			FY 2017-18	FY 2017-18	
			Administrator's	Commission	% Change
Expenditure	FY 2015-16	FY 2016-17	Recommended	Approved	From
Description	Actual	Budget	Budget	Budget	FY 2016-17
Personal Services	121,404.14	127,263.00	118,989.00	118,989.00	-6.50%
Purchased Services	9,432.01	11,650.00	11,650.00	11,650.00	0.00%
Supplies	4,154.65	6,250.00	6,250.00	6,250.00	0.00%
Capital Outlay	-	ı	-	ı	-
TOTAL EXPENDITURES	134,990.80	145,163.00	136,889.00	136,889.00	-5.70%



TOTAL EXTENSION SERVICE

				FY 2017-18	FY 2017-18	FY 2017-18
				Department's	Administrator's	Commission
Account	Evm and it was	FY 2015-16	FY 2016-17			
Account	Expenditure			Requested	Recommended	Approved
Number	Description	Actual	Budget	Budget	Budget	Budget
PERSONAL	SERVICES					
	REGULAR EMPLOYEES SALARIES	56,239.55	86,797.00	89,037.00	90,639.00	90,639.00
	REGULAR HOURLY EMPLOYEES	21,223.31	-	-	-	-
	VACATION PAY	704.48	-	-	-	-
	SICK PAY	-	-	-	-	-
	HOLIDAY PAY	828.80	-	-	-	-
	LONGEVITY PAY	90.00	105.00	120.00	120.00	120.00
	OTHER PAY	9,360.00	2,729.00	517.00	- 0.257.00	0.257.00
	GROUP INSURANCE FICA CONTRIBUTIONS	17,164.12 6,704.72	21,220.00 7,342.00	9,357.00 7,652.00	9,357.00 7,791.00	9,357.00 7,791.00
—	RETIREMENT CONTRIBUTIONS	1,118.88	1,099.00	1,100.00	1,122.00	1,122.00
	RETIREMENT-AG EXT. TEACHERS	7.970.28	7.971.00	9.765.00	9.960.00	9.960.00
	ONAL SERVICES	121,404.14	127,263.00	117,548.00	118,989.00	118,989.00
1017/21 2110	010.12 02.111020	121,10111	121,200.00	111,010.00	110,000.00	110,000.00
	D SERVICES					
	R&M-BUILDINGS	-	-	-	-	-
	R&M-VEHICLES	723.21	1,000.00	1,000.00	1,000.00	1,000.00
	RENTAL OF EQUIPMENT & VEHICLES COMMTELEPHONE	3,588.00 3,850.37	4,100.00 4.400.00	4,100.00 4.400.00	4,100.00 4.400.00	4,100.00 4.400.00
	TRAVEL	720.43	800.00	800.00	800.00	800.00
417 523601		255.00	350.00	350.00	350.00	350.00
417 523700	EDUCATION AND TRAINING	295.00	1,000.00	1,000.00	1,000.00	1,000.00
	HASED SERVICES	9,432.01	11,650.00	11,650.00	11,650.00	11,650.00
1011121 0110		0,102.01	11,000.00	11,000.00	11,000.00	11,000.00
SUPPLIES						
	OFFICE SUPPLIES	3,203.94	3,250.00	3,250.00	3,250.00	3,250.00
	WATER/SEWER	-	-	-	-	-
	NATURAL GAS	-	-	-	-	-
	ELECTRICITY	-	- 0.500.00	- 0.500.00	- 0.500.00	
	GASOLINE/DIESEL	950.71	2,500.00	2,500.00	2,500.00	2,500.00
	SMALL EQUIPMENT OTHER SUPPLIES	-	500.00	500.00	500.00	500.00
TOTAL SUPP		4,154.65	6,250.00	6,250.00	6,250.00	6,250.00
TOTAL SUPP	LILO	4,104.00	0,200.00	0,230.00	0,250.00	0,230.00
CAPITAL OU						
417 542200	C.OVEHICLES	-	-	50,000.00	-	-
TOTAL CAPIT	AL OUTLAY	-	-	50,000.00	-	-

134,990.80 145,163.00

185,448.00

136,889.00

136,889.00



The Buildings & Grounds Department has the responsibility of maintaining approximately 40 county-owned buildings, keeping all interior areas clean with the assistance of community service workers, ordering housekeeping material and supplies, and performing mowing and landscaping duties for all county facilities. This department is also responsible for resolving building related complaints, conducting minor renovation projects to county facilities as needed, assisting with major renovation projects, assisting all departments with transporting public records to and from records retention, and transporting election equipment to the precincts during county elections.

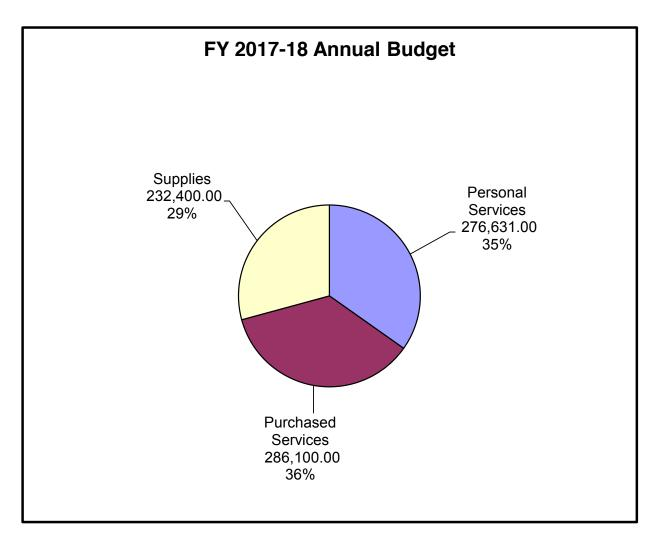
STAFFING PLAN

Position Title	FY 2015-16	FY 2016-17	FY 2017-18
Maintenance Director	1	1	1
Housekeeping/Maintenance	2	2	2
General Laborer	2	2	2
TOTAL POSITIONS	5	5	5

FY 2017-18 BUDGET HIGHLIGHTS

- Other pay expenditure increased due to the promotion of an employee, overtime increase, and a pay adjustment to establish parity between different employees performing similar duties \$6,082.
- Lawn care expenditure increased due to additional mowing and chemical treatments at the new Gordon County Government Plaza \$5,800.
- Building repair and maintenance expenditure increased to replace the windows at the old state patrol building \$25,000.

			FY 2017-18	FY 2017-18	
			Administrator's	Commission	% Change
Expenditure	FY 2015-16	FY 2016-17	Recommended	Approved	From
Description	Actual	Budget	Budget	Budget	FY 2016-17
Personal Services	238,862.34	267,292.00	276,631.00	276,631.00	3.49%
Purchased Services	205,646.00	253,300.00	286,100.00	286,100.00	12.95%
Supplies	181,065.54	232,400.00	232,400.00	232,400.00	0.00%
Capital Outlay	-	-	-	-	-
TOTAL EXPENDITURES	625,573.88	752,992.00	795,131.00	795,131.00	5.60%



				FY 2017-18	FY 2017-18	FY 2017-18
				Department's	Administrator's	Commission
Account	Expenditure	FY 2015-16	FY 2016-17	Requested	Recommended	Approved
Number	Description	Actual	Budget	Budget	Budget	Budget

PERSONAL SERVICES

419	511100 REGULAR EMPLOYEES SALARIES	41,398.82	141,961.00	141,974.00	142,893.00	142,893.00
419	511101 REGULAR HOURLY EMPLOYEES	82,600.40	-	-	-	ı
419	511300 OVERTIME	-	i	ı	-	ı
419	511400 VACATION PAY	8,714.97	'n	ı	-	ı
419	511500 SICK PAY	1,232.92	-	ı	-	ı
419	511600 HOLIDAY PAY	5,260.52	i	ı	-	ı
419	511700 LONGEVITY PAY	645.00	705.00	780.00	780.00	780.00
419	511900 OTHER PAY	588.33	-	53,919.00	6,082.00	6,082.00
419	512100 GROUP INSURANCE	85,820.29	106,100.00	108,222.00	108,222.00	108,222.00
419	512200 FICA CONTRIBUTIONS	10,012.60	11,455.00	11,462.00	11,536.00	11,536.00
419	512400 RETIREMENT CONTRIBUTIONS	2,588.49	7,071.00	7,072.00	7,118.00	7,118.00
TOTA	AL PERSONAL SERVICES	238,862.34	267,292.00	323,429.00	276,631.00	276,631.00

PURCHASED SERVICES

419	522110 DISPOSAL	1,835.60	3,500.00	3,500.00	3,500.00	3,500.00
419	522140 LAWN CARE	29,305.20	36,000.00	41,800.00	41,800.00	41,800.00
419	522201 R&M-SITE IMPROVEMENTS	417.77	8,000.00	8,000.00	8,000.00	8,000.00
419	522210 R&M-BUILDINGS	149,669.31	178,000.00	228,000.00	203,000.00	203,000.00
419	522230 R&M-MACHINERY	125.72	3,500.00	3,500.00	3,500.00	3,500.00
419	522250 R&M-VEHICLES	1,373.10	1,500.00	2,000.00	2,000.00	2,000.00
419	522290 EXTERMINATING	6,900.00	7,500.00	7,500.00	7,500.00	7,500.00
419	522320 RENTAL OF EQUIPMENT & VEHICLES	5,940.00	6,500.00	8,000.00	8,000.00	8,000.00
419	523201 COMMTELEPHONE	10,079.30	8,000.00	8,000.00	8,000.00	8,000.00
419	523220 COMMPOSTAGE	-	300.00	300.00	300.00	300.00
419	523300 ADVERTISING	-	500.00	500.00	500.00	500.00
TOTA	L PURCHASED SERVICES	205,646.00	253,300.00	311,100.00	286,100.00	286,100.00

		_				
				FY 2017-18	FY 2017-18	FY 2017-18
				Department's	Administrator's	Commission
Account	Expenditure	FY 2015-16	FY 2016-17	Requested	Recommended	Approved
Number	Description	Actual	Budget	Budget	Budget	Budget
SUPPLIES						
419 531101	OFFICE SUPPLIES	1,654.80	2,000.00	2,000.00	2,000.00	2,000.00
419 531110	OPERATIONAL SUPPLIES	174.98	4,500.00	4,500.00	4,500.00	4,500.00
419 531140	JANITORIAL SUPPLIES	8,636.31	9,700.00	9,700.00	9,700.00	9,700.00
419 531210	WATER/SEWER	14,143.50	18,000.00	18,000.00	18,000.00	18,000.00
419 531218	BB&T OPERATING EXPENDITURES	17,668.34	ı	-	-	-
419 531220	NATURAL GAS	7,868.27	14,000.00	14,000.00	14,000.00	14,000.00
419 531230	ELECTRICITY	125,413.71	161,000.00	161,000.00	161,000.00	161,000.00
419 531240	BOTTLED GAS	698.38	2,500.00	2,500.00	2,500.00	2,500.00
419 531270	GASOLINE/DIESEL	2,650.38	7,000.00	7,000.00	7,000.00	7,000.00
419 531600	SMALL EQUIPMENT	1,336.59	10,000.00	10,000.00	10,000.00	10,000.00
419 531700	OTHER SUPPLIES	360.58	3,000.00	3,000.00	3,000.00	3,000.00
419 531701	UNIFORMS	255.25	300.00	300.00	300.00	300.00
419 531702	SHOES/BOOTS	204.45	400.00	400.00	400.00	400.00
TOTAL SUPPI	LIES	181,065.54	232,400.00	232,400.00	232,400.00	232,400.00
CAPITAL OU		_				
	C.OSITE IMPROVEMENTS	=	-	-	-	=
	C.OVEHICLES	-	-	-	-	-
TOTAL CAPIT	AL OUTLAY	-	-	-	-	-
TOTAL BUILD	INGS & GROUNDS DEPARTMENT	625,573.88	752,992.00	866,929.00	795,131.00	795,131.00

The Emergency Management Department, under the direction of the EMA Director, is responsible for mitigating, preparing, responding to, and recovering from natural and manmade hazards. This department also assigns home address numbers, maintains and updates the county's local emergency operations plan, conducts a variety of training for public safety agencies, maintains the county-wide public safety communication system, and performs community services such as disaster preparedness seminars for school and civic organizations.

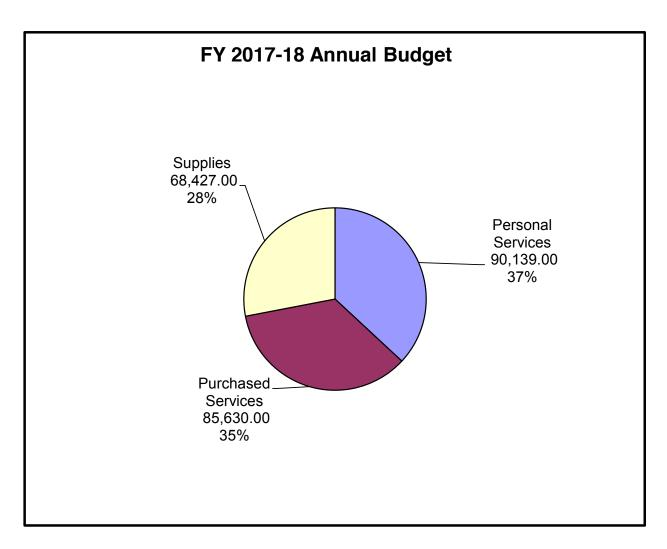
STAFFING PLAN

Position Title	FY 2015-16	FY 2016-17	FY 2017-18
EMA Director	1	1	1
EMA Deputy Director	1	1	-
TOTAL POSITIONS	2	2	1

FY 2017-18 BUDGET HIGHLIGHTS

 Repair and maintenance of machinery increased to purchase repair parts and a maintenance plan for emergency service radio towers - \$22,250.

			FY 2017-18	FY 2017-18	
			Administrator's	Commission	% Change
Expenditure	FY 2015-16	FY 2016-17	Recommended	Approved	From
Description	Actual	Budget	Budget	Budget	FY 2016-17
Personal Services	85,596.97	89,761.00	90,139.00	90,139.00	0.42%
Purchased Services	64,932.38	63,380.00	85,630.00	85,630.00	35.11%
Supplies	32,691.57	46,524.00	46,524.00	68,427.00	47.08%
Capital Outlay	-	ı	-	-	-
TOTAL EXPENDITURES	183,220.92	199,665.00	222,293.00	244,196.00	22.30%



EMERGENCY MANAGEMENT

				FY 2017-18	FY 2017-18	FY 2017-18
				Department's	Administrator's	Commission
Account	Expenditure	FY 2015-16	FY 2016-17	Requested	Recommended	Approved
Number	Description	Actual	Budget	Budget	Budget	Budget

PERSONAL SERVICES

423	511100 REGULAR EMPLOYEES SALARIES	52,129.58	60,686.00	59,401.00	60,587.00	60,587.00
423	511400 VACATION PAY	4,426.91		ı	-	-
423	511500 SICK PAY	2,112.84			-	-
423	511600 HOLIDAY PAY	2,012.22	-		-	-
423	511700 LONGEVITY PAY	300.00	315.00	15.00	15.00	15.00
423	511900 OTHER PAY	-		70,375.00	-	-
423	512100 GROUP INSURANCE	17,164.12	21,220.00	21,645.00	21,645.00	21,645.00
423	512200 FICA CONTRIBUTIONS	4,644.28	4,871.00	4,773.00	4,868.00	4,868.00
423	512400 RETIREMENT CONTRIBUTIONS	2,807.02	2,669.00	2,965.00	3,024.00	3,024.00
TOTA	AL PERSONAL SERVICES	85,596.97	89,761.00	159,174.00	90,139.00	90,139.00

PURCHASED SERVICES

423	521307 OTHER TECHNICAL SERVICES	22,500.00	22,500.00	22,500.00	22,500.00	22,500.00
423	522110 DISPOSAL	180.00	180.00	180.00	180.00	180.00
423	522210 R&M-BUILDINGS	359.88	2,000.00	2,000.00	2,000.00	2,000.00
423	522230 R&M-MACHINERY	2,595.89	10,000.00	10,000.00	32,250.00	32,250.00
423	522250 R&M-VEHICLES	1,163.39	2,000.00	2,000.00	2,000.00	2,000.00
423	522320 RENTAL OF EQUIPMENT & VEHICLES	-	1,000.00	1,000.00	1,000.00	1,000.00
423		13,733.62	20,000.00	20,000.00	20,000.00	20,000.00
423	523210 COMMINTERNET	-	1,200.00	1,200.00	1,200.00	1,200.00
423	523220 COMMPOSTAGE	0.70	100.00	100.00	100.00	100.00
423	523300 ADVERTISING	57.90	200.00	200.00	200.00	200.00
423	523500 TRAVEL	1,991.00	2,500.00	2,500.00	2,500.00	2,500.00
423	523601 DUES	25.00	200.00	200.00	200.00	200.00
423	523700 EDUCATION AND TRAINING	(175.00)	1,500.00	1,500.00	1,500.00	1,500.00
423	531132 FEMA MITIGATION PLAN	22,500.00		ı	-	ı
TOTA	AL PURCHASED SERVICES	64,932.38	63,380.00	63,380.00	85,630.00	85,630.00

				FY 2017-18	FY 2017-18	FY 2017-18		
				Department's	Administrator's	Commission		
Account	Expenditure	FY 2015-16	FY 2016-17	Requested	Recommended	Approved		
Number	Description	Actual	Budget	Budget	Budget	Budget		
SUPPLIES								
423 531101	OFFICE SUPPLIES	527.23	1,200.00	1,200.00	1,200.00	1,200.00		
423 531110	OPERATIONAL SUPPLIES	1,723.68	4,000.00	4,000.00	4,000.00	4,000.00		
423 531110	OPERATIONAL SUPPLIES -GEMA PER PAR	16,556.00	16,524.00	16,524.00	16,524.00	38,427.00		
423 531110	OPERATIONAL SUPPLIES-LEPC	-	-	-	-	-		
423 531110	OPERATIONAL SUPPLIES-CERT	-	=	-	-	=		
423 531140	JANITORIAL SUPPLIES	-	500.00	500.00	500.00	500.00		
423 531150	AUTOMOTIVE/MACHINERY SUPPLIES	-	300.00	300.00	300.00	300.00		
	TIRES/TUBES	-	1,000.00	1,000.00	1,000.00	1,000.00		
	WATER/SEWER	205.77	200.00	200.00	200.00	200.00		
	NATURAL GAS	80.80	200.00	200.00	200.00	200.00		
	ELECTRICITY	9,885.88	12,500.00	12,500.00	12,500.00	12,500.00		
	BOTTLED GAS	-	500.00	500.00	500.00	500.00		
	GASOLINE/DIESEL	1,816.90	5,000.00	5,000.00	5,000.00	5,000.00		
	FOOD	410.11	500.00	500.00	500.00	500.00		
	BOOKS AND PERIODICALS	Ī	350.00	350.00	350.00	350.00		
	SMALL EQUIPMENT	ı	250.00	250.00	250.00	250.00		
	SMALL EQUIPMENT-COMPUTER	812.74	1	-	-	-		
	OTHER SUPPLIES	ı	500.00	500.00	500.00	500.00		
	UNIFORMS	495.49	1,500.00	1,500.00	1,500.00	1,500.00		
423 531702	SHOES/BOOTS	176.97	500.00	500.00	500.00	500.00		
	SPECIAL GEAR		1,000.00	1,000.00	1,000.00	1,000.00		
TOTAL SUPP	LIES	32,691.57	46,524.00	46,524.00	46,524.00	68,427.00		
CAPITAL O	UTLAY							
423 542200	C.OVEHICLES	-		-	-	-		
TOTAL CAPIT		-	-	-	-	-		
					•			
TOTAL EMEF	RGENCY MANAGEMENT	183,220.92	199,665.00	269,078.00	222,293.00	244,196.00		

The Building Inspection Department is responsible for enforcing various county ordinances that regulate and protect public health, safety, and welfare as related to existing buildings and new construction in the unincorporated areas of the county as well as in the cities of Plainville, Ranger, and Resaca. This department serves as the first point of contact for residents and developers seeking assistance with flood plain management, soil and erosion control standards, land disturbing activities, and utility construction. This department issues all construction permits and performs plan reviews to determine code compliance. In addition, this department enforces the following county ordinances: Building Code Ordinance, Wetland Protection Ordinance, Soil Erosion and Sedimentation Control Ordinance, Nuisance Ordinance (unsafe buildings), Manufactured Homes Ordinance, Flood Damage Prevention Ordinance, and the Sign Ordinance. Also, this department assists the Planning & Development Department with reviewing subdivision development plans. This department generates revenue from building inspection and permit fees, land disturbing permit fees, and plat/development plan review fees.

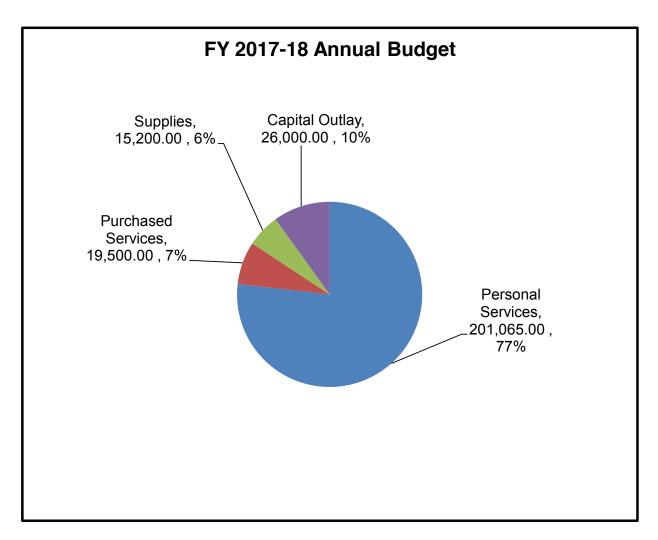
STAFFING PLAN

Position Title	FY 2015-16	FY 2016-17	FY 2017-18
Department Director	1	1	1
Building Inspector	1	1	1
Secretary/Clerk	1	1	1
TOTAL POSITIONS	3	3	3

FY 2017-18 BUDGET HIGHLIGHTS

Capital outlay vehicles increased to purchase a replacement vehicle - \$26,000.

			FY 2017-18	FY 2017-18	
			Administrator's	Commission	% Change
Expenditure	FY 2015-16	FY 2016-17	Recommended	Approved	From
Description	Actual	Budget	Budget	Budget	FY 2016-17
Personal Services	191,651.44	197,151.00	201,065.00	201,065.00	1.99%
Purchased Services	5,325.97	19,310.00	19,500.00	19,500.00	0.98%
Supplies	9,360.36	14,700.00	15,200.00	15,200.00	3.40%
Capital Outlay	-	ı	26,000.00	26,000.00	-
TOTAL EXPENDITURES	206,337.77	231,161.00	261,765.00	261,765.00	13.24%



BUILDING INSPECTION DEPARTMENT

TOTAL BUILDING INSPECTION DEPARTMENT

				FY 2017-18	FY 2017-18	FY 2017-18
				Department's	Administrator's	Commission
Account	Expenditure	FY 2015-16	FY 2016-17	Requested	Recommended	Approved
Number	Description	Actual	Budget	Budget	Budget	Budget
	·					3 - 3
PERSONAL	SERVICES					
425 511100	REGULAR EMPLOYEES SALARIES	102,397.88	149,568.00	149,562.00	152,546.00	152,546.00
	REGULAR HOURLY EMPLOYEES	25,235.64	-	1	-	-
425 511400	VACATION PAY	8,061.29	-	-	-	-
425 511500	SICK PAY	5,642.43	-	-	-	-
	HOLIDAY PAY	5,562.60	-	1	-	-
425 511700	LONGEVITY PAY	570.00	630.00	630.00	630.00	630.00
425 511900	OTHER PAY	1,171.77	-	7,913.00	-	-
	GROUP INSURANCE	26,075.33	27,521.00	28,071.00	28,071.00	28,071.00
425 512200	FICA CONTRIBUTIONS	11,661.67	12,055.00	12,054.00	12,294.00	12,294.00
425 512400	RETIREMENT CONTRIBUTIONS	5,272.83	7,377.00	7,376.00	7,524.00	7,524.00
TOTAL PERS	ONAL SERVICES	191,651.44	197,151.00	205,606.00	201,065.00	201,065.00
PURCHASE	D SERVICES					
425 522230	R&M-MACHINERY	-	2,100.00	2,100.00	2,100.00	2,100.00
	R&M-VEHICLES	708.87	4,000.00	4,000.00	4,000.00	4,000.00
425 522270	R&M-COMPUTERS	-	250.00	250.00	250.00	250.00
	RENTAL OF EQUIPMENT & VEHICLES	1,492.07	2,350.00	2,350.00	2,350.00	2,350.00
425 523201	COMMTELEPHONE	2,012.79	7,750.00	7,750.00	7,750.00	7,750.00
	COMMPOSTAGE	5.70	200.00	200.00	200.00	200.00
425 523300	ADVERTISING	170.28	800.00	800.00	800.00	800.00
425 523400	PRINTING AND BINDING	464.26	500.00	500.00	500.00	500.00
425 523500	TRAVEL	-	300.00	350.00	350.00	350.00
425 523601	DUES	392.00	260.00	400.00	400.00	400.00
425 523700	EDUCATION AND TRAINING	80.00	800.00	800.00	800.00	800.00
TOTAL PURC	HASED SERVICES	5,325.97	19,310.00	19,500.00	19,500.00	19,500.00
SUPPLIES	Torrior cuppuro	4 000 00	4 700 00	4.700.00	4 700 00 1	4 700 00
	OFFICE SUPPLIES	1,288.69	1,700.00	1,700.00	1,700.00	1,700.00
	OPERATIONAL SUPPLIES	63.02	3,500.00	4,000.00	4,000.00	4,000.00
	TIRES/TUBES		200.00	200.00	200.00	200.00
	GASOLINE/DIESEL	1,833.76	4,270.00	4,270.00	4,270.00	4,270.00
	BOOKS AND PERIODICALS	45.00 5.814.90	1,200.00	1,200.00	1,200.00	1,200.00
	SMALL EQUIPMENT	5,814.90	3,210.00	3,210.00	3,210.00	3,210.00
	UNIFORMS	- 044.00	220.00	220.00	220.00	220.00
	SHOES/BOOTS	314.99	400.00	400.00	400.00	400.00
CAPITAL OL		9,360.36	14,700.00	15,200.00	15,200.00	15,200.00
		, , , , , , , , , , , , , , , , , , , 		00.005.55		
	C.OVEHICLES	-	-	26,000.00	26,000.00	26,000.00
TOTAL CAPIT	AL OUTLAY	-	-	26,000.00	26,000.00	26,000.00

206,337.77

231,161.00

266,306.00

261,765.00

261,765.00



This advisory commission, composed of five citizens appointed by the Board of County Commissioners for four year terms, conducts monthly public hearings and makes recommendations to the Board of County Commissioners regarding rezoning of land. In addition, this commission recommends revisions to the Board of Commissioners concerning the county's building and zoning ordinances and future land-use map. This appointed commission also serves as the Board of Appeals to hear appeals when it is alleged that an error has occurred in the interpretation of county building codes and to conduct public hearings and render decisions on variances to the county's zoning ordinance. This advisory commission receives staff support from the Planning & Development Department employees.

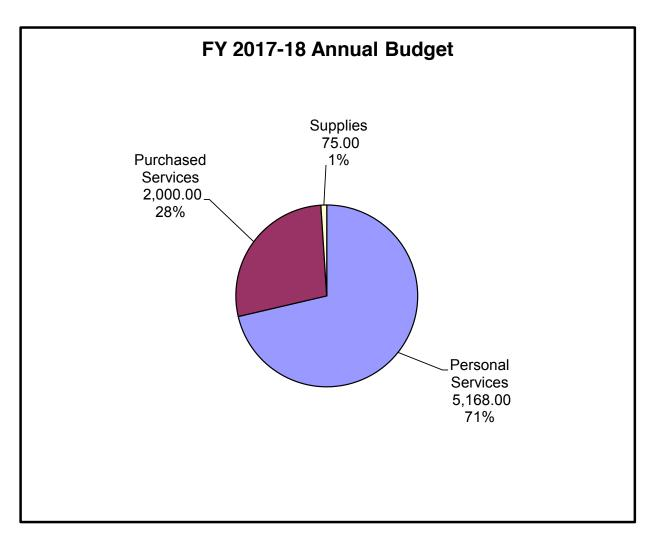
STAFFING PLAN

Position Title	FY 2015-16	FY 2016-17	FY 2017-18
Planning and Zoning Commission Member	5	5	5
Secretary (Existing employee)	1	1	1
TOTAL POSITIONS	6	6	6

FY 2017-18 BUDGET HIGHLIGHTS

No significant change from the previous fiscal year budget.

			FY 2017-18	FY 2017-18	
			Administrator's	Commission	% Change
Expenditure	FY 2015-16	FY 2016-17	Recommended	Approved	From
Description	Actual	Budget	Budget	Budget	FY 2016-17
Personal Services	3,427.58	5,168.00	5,168.00	5,168.00	0.00%
Purchased Services	703.67	1,000.00	2,000.00	2,000.00	100.00%
Supplies	-	75.00	75.00	75.00	0.00%
Capital Outlay	-	ı	-	-	-
TOTAL EXPENDITURES	4,131.25	6,243.00	7,243.00	7,243.00	16.02%



Account Number	Expenditure Description	FY 2015-16 Actual	FY 2016-17 Budget	FY 2017-18 Department's Requested Budget	FY 2017-18 Administrator's Recommended Budget	FY 2017-18 Commission Approved Budget		
PERSONAL	PERSONAL SERVICES							
426 511100	REGULAR EMPLOYEE SALARIES	-	4,800.00	4,800.00	4,800.00	4,800.00		
426 511900	OTHER PAY	3,184.00	, -	-	-	-		
	FICA CONTRIBUTIONS	243.58	368.00	368.00	368.00	368.00		
TOTAL PERS	ONAL SERVICES	3,427.58	5,168.00	5,168.00	5,168.00	5,168.00		
	D SERVICES							
	TRAVEL	703.67	500.00	1,500.00	1,500.00	1,500.00		
426 523601		-	-	-	-	-		
	EDUCATION AND TRAINING HASED SERVICES	700.07	500.00	500.00	500.00	500.00		
TOTAL PURC	HASED SERVICES	703.67	1,000.00	2,000.00	2,000.00	2,000.00		
SUPPLIES								
	OFFICE SUPPLIES	-	75.00	75.00	75.00	75.00		
TOTAL SUPP	LIES	-	75.00	75.00	75.00	75.00		
CAPITAL OU	JTLAY							
		-	-	-	-	-		
TOTAL CAPIT	AL OUTLAY	-	-	-	-	-		
TOTAL PLAN	NING AND ZONING COMMISSION	4,131.25	6,243.00	7,243.00	7,243.00	7,243.00		





New Agricultural Service Center



The Gordon County Agricultural Service Center and the Northwest Georgia Livestock Pavilion are a two building complex. The Agricultural Service Center consists of a county-owned office building that houses the USDA Service Center, County Extension Service, and the Georgia Soil & Water Conservation Commission. This facility also has a community room. The Northwest Georgia Livestock Pavilion, under the jurisdiction of the county's extension coordinator and owned by the University of Georgia, is used for agriculture, horticulture, and livestock purposes. This facility is one of two in the state to be used for the annual bull test station and the annual HERD program which is a heifer evaluation program. The pavilion also hosts various national and regional shows including goat, steer, lamb, master gardener, and lawn and garden shows. The 4-H and FFA clubs use this facility for their programs and shows. The county contributes utility expenses and performs maintenance to this facility.

STAFFING PLAN

Position Title	FY 2015-16	FY 2016-17	FY 2017-18
No positions in this department	-	-	-
TOTAL POSITIONS	-	-	-

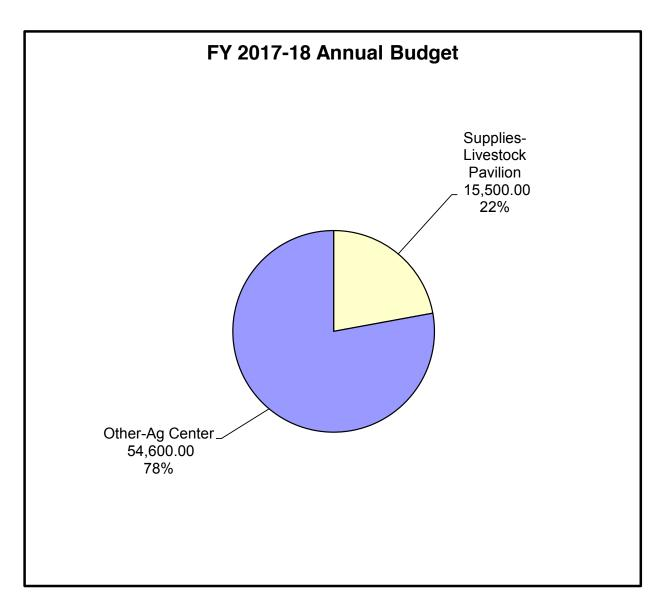
FY 2017-18 BUDGET HIGHLIGHTS

No significant change from the previous fiscal year budget.



NW Georgia Livestock Pavilion

			FY 2017-18	FY 2017-18	
			Administrator's	Commission	% Change
Expenditure	FY 2015-16	FY 2016-17	Recommended	Approved	From
Description	Actual	Budget	Budget	Budget	FY 2016-17
Personal Services	ı	ı	-	ı	-
Purchased Services	ı	ı	-	ı	-
Supplies-Livestock Pavilion	7,617.40	15,300.00	15,500.00	15,500.00	1.31%
Other-Ag Center	39,284.64	54,600.00	54,600.00	54,600.00	0.00%
Capital Outlay	ı	ı	-	ı	-
TOTAL EXPENDITURES	46,902.04	69,900.00	70,100.00	70,100.00	0.29%



				FY 2017-18	FY 2017-18	FY 2017-18
				Department's	Administrator's	Commission
Account	Expenditure	FY 2015-16	FY 2016-17	Requested	Recommended	Approved
	· ·					
Number	Description	Actual	Budget	Budget	Budget	Budget
PERSONAL	SERVICES					
		-	-	-	-	-
TOTAL PERS	ONAL SERVICES	-	-	-	-	-
PURCHASE	D SERVICES					
		-	-	-	-	-
TOTAL PURC	CHASED SERVICES	-	-	-	-	-
SUPPLIES						
	JANITORIAL SUPPLIES	368.55	600.00	800.00	800.00	800.00
	WATER/SEWER	4,272.97	4,400.00	4,400.00	4,400.00	4,400.00
	ELECTRICITY	1,776.76	5,800.00	5,800.00	5,800.00	5,800.00
	BOTTLED GAS	1,199.12	4,500.00	4,500.00	4,500.00	4,500.00
TOTAL SUPP	LIES	7,617.40	15,300.00	15,500.00	15,500.00	15,500.00
OTHER						
	DISP-AG	-	-	-	-	-
	JANITORIAL SERVICES-AG	5,400.00	6,600.00	6,600.00	6,600.00	6,600.00
427 522132	JANITORIAL SUPPLIES-AG	1,058.40	1,500.00	1,500.00	1,500.00	1,500.00
	R&M BUILD-AG	1,576.75	2,500.00	2,500.00	2,500.00	2,500.00
	R&M SITE IMPROVEMENTS-AG	=	1,000.00	1,000.00	1,000.00	1,000.00
427 522297	EXTER-AG	260.00	1,000.00	1,000.00	1,000.00	1,000.00
427 531217	WATER/SEWER-AG	6,448.71	7,000.00	7,000.00	7,000.00	7,000.00
427 531237	ELEC-AG	24,540.78	35,000.00	35,000.00	35,000.00	35,000.00
427 531238	OTHER-AG	-	-	-	-	-
TOTAL OTHE	R	39,284.64	54,600.00	54,600.00	54,600.00	54,600.00
CAPITAL O	UTLAY			_		
TOTAL CAPIT	TAL OUTLAY	_	-	-	-	-
TOTAL AG SI	ERVICE CENTER & LIVESTOCK PAV.	46,902.04	69,900.00	70,100.00	70,100.00	70,100.00
		,	11,113.00	,	,	,



The Animal Control Department enforces the county's animal control ordinance in the unincorporated area of the County and in the Town of Resaca through a contract, assists the other cities with their animal control needs when requested, enforces state laws regarding animal control issues, resolves citizen complaints, picks up stray dogs and cats, and assists law enforcement agencies including the Sheriff Office and Georgia State Police with animal control problems.

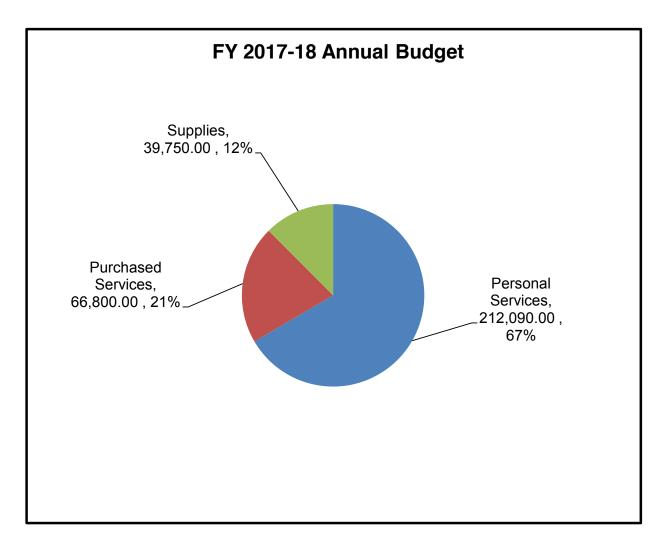
STAFFING PLAN

Position Title	FY 2015-16	FY 2016-17	FY 2017-18
Animal Control Director	1	1	1
Kennel Operator/Animal Control Officer	1	1	1
Kennel Tech/Customer Service	2	2	2
TOTAL POSITIONS	4	4	4

FY 2017-18 BUDGET HIGHLIGHTS

• Group insurance expenditure increased due to an employee moving from single to family coverage - \$13,503.

			FY 2017-18	FY 2017-18	
			Administrator's	Commission	% Change
Expenditure	FY 2015-16	FY 2016-17	Recommended	Approved	From
Description	Actual	Budget	Budget	Budget	FY 2016-17
Personal Services	183,295.35	195,900.00	212,090.00	212,090.00	8.26%
Purchased Services	55,386.71	66,800.00	66,800.00	66,800.00	0.00%
Supplies	32,711.42	36,750.00	39,750.00	39,750.00	8.16%
Capital Outlay	27,619.38	ı	-	ı	-
TOTAL EXPENDITURES	299,012.86	299,450.00	318,640.00	318,640.00	6.41%



				FY 2017-18	FY 2017-18	FY 2017-18
				Department's	Administrator's	Commission
Account	Expenditure	FY 2015-16	FY 2016-17	Requested	Recommended	Approved
Number	Description	Actual	Budget	Budget	Budget	Budget
	<u>'</u>					

PERSONAL SERVICES

428	511100 REGULAR EMPLOYEES SALARIES	57,716.79	113,686.00	116,869.00	119,197.00	119,197.00
428	511101 REGULAR HOURLY EMPLOYEES	46,416.98	-	-	-	-
428	511300 OVERTIME	2,347.88	2,346.00	2,300.00	2,346.00	2,346.00
428	511400 VACATION PAY	4,375.57	· ·	ı	-	-
428	511500 SICK PAY	740.04	1	ı	-	-
428	511600 HOLIDAY PAY	4,425.42	1	ı	-	-
428	511700 LONGEVITY PAY	465.00	540.00	525.00	525.00	525.00
428	511900 OTHER PAY	-	3,527.00	-	-	-
428	512100 GROUP INSURANCE	51,887.02	60,787.00	74,290.00	74,290.00	74,290.00
428	512200 FICA CONTRIBUTIONS	9,144.91	9,351.00	9,602.00	9,793.00	9,793.00
428	512400 RETIREMENT CONTRIBUTIONS	5,775.74	5,663.00	5,822.00	5,939.00	5,939.00
TOTA	L PERSONAL SERVICES	183,295.35	195,900.00	209,408.00	212,090.00	212,090.00

PURCHASED SERVICES

428	521220	VETERINARIAN	42.139.27	50.000.00	50,000.00	50.000.00	50,000.00
			,	/	,	,	
428		R&M-BUILDINGS	1,577.55	3,000.00	3,000.00	3,000.00	3,000.00
428	522230	R&M-MACHINERY	40.72	1,700.00	1,700.00	1,700.00	1,700.00
428	522250	R&M-VEHICLES	1,793.14	2,000.00	2,000.00	2,000.00	2,000.00
428	522270	R&M-COMPUTER	-	-	1	-	ı
428	522320	RENTAL OF EQUIPMENT & VEHICLES	869.51	500.00	500.00	500.00	500.00
428	523201	COMMTELEPHONE	5,372.89	5,300.00	5,300.00	5,300.00	5,300.00
428	523220	COMMPOSTAGE	40.25	50.00	50.00	50.00	50.00
428	523300	ADVERTISING	-	350.00	350.00	350.00	350.00
428	523400	PRINTING AND BINDING	77.90		ı	-	ı
428	523500	TRAVEL	-	1,300.00	1,300.00	1,300.00	1,300.00
428	523601	DUES	1,700.00	1,700.00	1,700.00	1,700.00	1,700.00
428	523670	BANK TRANSACTION FEES	1,225.48	900.00	900.00	900.00	900.00
428	523700	EDUCATION AND TRAINING	550.00	=	-	-	-
TOTA	L PURC	HASED SERVICES	55,386.71	66,800.00	66,800.00	66,800.00	66,800.00

TOTAL ANIMAL CONTROL

Account Number	Expenditure Description	FY 2015-16 Actual	FY 2016-17 Budget	FY 2017-18 Department's Requested Budget	FY 2017-18 Administrator's Recommended Budget	FY 2017-18 Commission Approved Budget
	OFFICE SUPPLIES	77.27	900.00	900.00	900.00	900.00
	OPERATIONAL SUPPLIES	4,354.10	5,200.00	5,200.00	5,200.00	5,200.00
	ANIMAL FEED	5,242.10	2,500.00	5,500.00	5,500.00	5,500.00
	JANITORIAL SUPPLIES	9,564.53	13,500.00	13,500.00	13,500.00	13,500.00
	WATER/SEWER	269.15	350.00	350.00	350.00	350.00
	ELECTRICITY	2,512.17	2,600.00	2,600.00	2,600.00	2,600.00
428 531240	BOTTLED GAS	2,074.50	2,600.00	2,600.00	2,600.00	2,600.00
428 531270	GASOLINE/DIESEL	4,983.64	6,500.00	6,500.00	6,500.00	6,500.00
428 531600	SMALL EQUIPMENT	1,391.20	2,000.00	2,000.00	2,000.00	2,000.00
428 531701	UNIFORMS	2,242.76	600.00	600.00	600.00	600.00
428 531702	SHOES/BOOTS	-	-	-	-	-
TOTAL SUPPL	LIES	32,711.42	36,750.00	39,750.00	39,750.00	39,750.00
CAPITAL OU						
	C.OVEHICLES	27,619.38	-	<u> </u>	-	-
TOTAL CAPIT	AL OUTLAY	27,619.38	-	-	-	-

299,012.86

299,450.00 315,958.00

318,640.00

318,640.00

This department, under the direction of the County Administrator, enforces county codes and ordinances for compliance. The department enforces compliance with county rules, laws, codes and ordinances including, but not limited to; nuisance abatement; zoning compliance; historic preservation; land disturbance; sediment and erosion control; floodplain management, provisions of the Unified Land Development Code; sign ordinance; Manufactured Home ordinances; business licenses; and, solid waste disposal violations. Code Enforcement investigates complaints concerning county ordinance violations and may issue citations to ordinance violators.

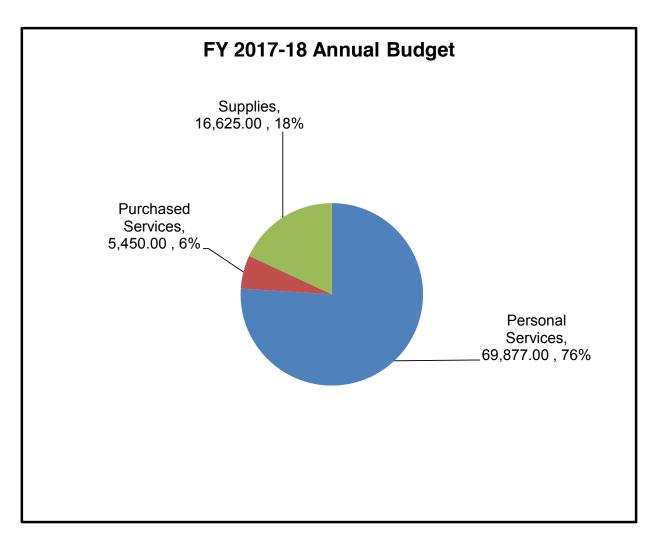
STAFFING PLAN

Position Title	FY 2015-16	FY 2016-17	FY 2017-18
Compliance Officer	1	1	1
TOTAL POSITIONS	1	1	1

FY 2017-18 BUDGET HIGHLIGHTS

• Small equipment expenditure increased to purchase a truck/body camera for the code compliance officer - \$6,000.

			FY 2017-18	FY 2017-18	
			Administrator's	Commission	% Change
Expenditure	FY 2015-16	FY 2016-17	Recommended	Approved	From
Description	Actual	Budget	Budget	Budget	FY 2016-17
Personal Services	43,664.88	68,373.00	69,877.00	69,877.00	2.20%
Purchased Services	2,355.78	5,400.00	5,450.00	5,450.00	0.93%
Supplies	4,105.29	10,175.00	16,625.00	16,625.00	63.39%
Capital Outlay	ı	ı	-	ı	-
TOTAL EXPENDITURES	50,125.95	83,948.00	91,952.00	91,952.00	9.53%



				FY 2017-18	FY 2017-18	FY 2017-18
				Department's	Administrator's	Commission
Account	Expenditure	FY 2015-16	FY 2016-17	Requested	Recommended	Approved
Number	Description	Actual	Budget	Budget	Budget	Budget
Number	Description	Actual	buugei	Buugei	Buuget	Buuget
PERSONAL	SERVICES					
	REGULAR EMPLOYEES SALARIES	25,827.74	41,564.00	41,564.00	42,504.00	42,504.00
	OVERTIME	-	-	-	-	-
	VACATION PAY	964.08	-	-	-	-
	SICK PAY	444.96	-	-	-	-
	HOLIDAY PAY	1,186.56	-	-	-	-
	LONGEVITY PAY	150.00	165.00	180.00	180.00	180.00
	OTHER PAY	- 44 557 40	-	-	-	- 04.045.00
	GROUP INSURANCE	11,557.49	21,220.00	21,645.00 3.188.00	21,645.00 3.428.00	21,645.00 3.428.00
	FICA CONTRIBUTIONS RETIREMENT CONTRIBUTIONS	2,162.09 1,371.96	3,351.00 2,073.00	2,071.00	2,120.00	2,120.00
	ONAL SERVICES	43.664.88	68.373.00	68.648.00	69.877.00	
IUIAL PERS	UNAL SERVICES	43,004.88	08,373.00	68,648.00	09,877.00	69,877.00
	D SERVICES					
	R&M-BUILDINGS	214.82	- 4 475 00	- 0.000.00	- 4 475 00	4 475 00
	R&M-VEHICLES COMMTELEPHONE	358.01 557.95	1,175.00 650.00	2,000.00 700.00	1,175.00 700.00	1,175.00 700.00
	COMMPOSTAGE		250.00	250.00	250.00	250.00
	ADVERTISING	-	250.00	250.00	250.00	250.00
	PRINTING AND BINDING	-	350.00	350.00	350.00	350.00
	TRAVEL	540.00	1,800.00	2,000.00	1,800.00	1,800.00
429 523601		50.00	125.00	125.00	125.00	125.00
	EDUCATION AND TRAINING	635.00	800.00	800.00	800.00	800.00
	HASED SERVICES	2,355.78	5,400.00	6,475.00	5,450.00	5,450.00
SUPPLIES 429 531101	OFFICE SUPPLIES	179.21	600.00	1,200.00	600.00	600.00
429 531110	OPERATIONAL SUPPLIES	-	4,300.00	4,300.00	4,300.00	4,300.00
	TIRES AND TUBES	-	100.00	100.00	100.00	100.00
	GASOLINE/DIESEL	1,183.39	3,925.00	4,500.00	3,925.00	3,925.00
	BOOKS AND PERIODICALS	-	-	1	-	-
	SMALL EQUIPMENT	2,337.69	800.00	9,050.00	6,800.00	6,800.00
	UNIFORMS	255.00	300.00	600.00	600.00	600.00
	SHOES/BOOTS	150.00	150.00	300.00	300.00	300.00
TOTAL SUPP	LIES	4,105.29	10,175.00	20,050.00	16,625.00	16,625.00
CAPITAL O	UTLAY					
429 542200	C.OVEHICLES	-	-	30,000.00	-	
TOTAL CAPIT	TAL OUTLAY	•	-	30,000.00	•	-
TOTAL CODE	COMPLIANCE	50,125.95	83,948.00	125,173.00	91,952.00	91,952.00



The Public Works Department is responsible for paving county roads on the annual paving list (resurfacing, LMIG, and triple surface treatment), performing all needed repairs and maintenance to paved and unpaved county roads, bridges, and rights-of-ways. This department also performs repairs to county properties, storm water drainage lines, ditches, and eight watersheds. This department is also responsible for roadside weed management, assists other county departments with various special projects, issues timber permits, and generates revenue from the sale of driveway culvert pipe.

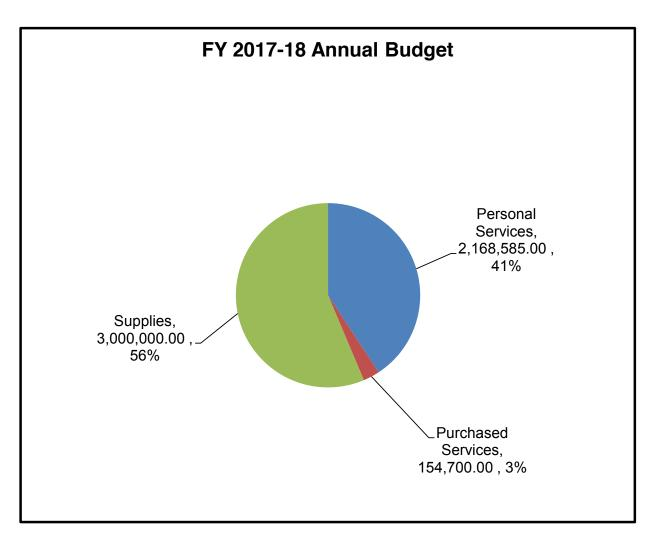
STAFFING PLAN

Position Title	FY 2015-16	FY 2016-17	FY 2017-18
Public Works Director	1	1	1
Project Supervisor	1	1	1
Grading Supervisor	1	1	1
Pipe & Brick Supervisor	1	1	1
Paving Supervisor	1	1	1
Administrative Assistant	1	1	1
Maintenance Operator	4	4	4
Equipment Operator III	4	4	4
Equipment Operator II	15	15	15
Equipment Operator I	7	7	7
TOTAL POSITIONS	36	36	36

FY 2017-18 BUDGET HIGHLIGHTS

- The public works department annual Road Improvement Program consists of approximately 32.61 miles of roads using \$1,865,899 in SPLOST 2012 and \$734,101 in GDOT's Local Maintenance and Improvement Grant (LMIG) funds.
- Uniforms and boots expenditures increased \$7,500 due to providing safety boots for employees and filling 4 vacant positions.
- Repair and maintenance machinery expenditure increased \$11,000 due to anticipated repairs on capital equipment.

			FY 2017-18	FY 2017-18	
			Administrator's	Commission	% Change
Expenditure	FY 2015-16	FY 2016-17	Recommended	Approved	From
Description	Actual	Budget	Budget	Budget	FY 2016-17
Personal Services	1,669,654.95	2,090,723.00	2,168,585.00	2,168,585.00	3.72%
Purchased Services	119,001.71	144,700.00	154,700.00	154,700.00	6.91%
Supplies	2,965,229.48	2,984,500.00	3,000,000.00	3,000,000.00	0.52%
Capital Outlay	-	ı	-	-	-
TOTAL EXPENDITURES	4,753,886.14	5,219,923.00	5,323,285.00	5,323,285.00	1.98%



				FY 2017-18	FY 2017-18	FY 2017-18
				Department's	Administrator's	Commission
Account	Expenditure	FY 2015-16	FY 2016-17	Requested	Recommended	Approved
Number	Description	Actual	Budget	Budget	Budget	Budget
	·				•	

PERSONAL SERVICES

431	511100 REGULAR EMPLOYEES SALARIES	135,421.47	1,239,411.00	1,248,314.00	1,275,930.00	1,275,930.00
431	511101 REGULAR HOURLY EMPLOYEES	815,133.32	-	-	-	-
431	511300 OVERTIME	17,838.86	25,500.00	25,000.00	25,500.00	25,500.00
431	511400 VACATION PAY	65,952.50	· ·	-	-	-
431	511500 SICK PAY	28,458.55	-	-	-	-
431	511600 HOLIDAY PAY	41,860.58	1	-	-	-
431	511700 LONGEVITY PAY	5,460.00	5,505.00	5,580.00	5,580.00	5,580.00
431	511900 OTHER PAY	2,974.90	13,165.00	-	-	-
431	512100 GROUP INSURANCE	432,564.83	643,453.00	693,185.00	693,185.00	693,185.00
431	512200 FICA CONTRIBUTIONS	84,252.31	101,913.00	102,596.00	104,798.00	104,798.00
431	512400 RETIREMENT CONTRIBUTIONS	39,737.63	61,776.00	62,221.00	63,592.00	63,592.00
TOTA	L PERSONAL SERVICES	1,669,654.95	2,090,723.00	2,136,896.00	2,168,585.00	2,168,585.00

PURCHASED SERVICES

431	521230 ENGINEERING	5,460.00	6,100.00	10,000.00	10,000.00	10,000.00
431	521307 OTHER TECHNICAL SERVICES	7,063.00	6,000.00	7,000.00	6,000.00	6,000.00
431	522110 DISPOSAL	1,393.92	1,600.00	1,600.00	1,600.00	1,600.00
431	522201 R&M-SITE IMPROVEMENTS	3,422.60	3,000.00	3,000.00	3,000.00	3,000.00
431	522210 R&M-BUILDINGS	2,757.03	10,000.00	10,000.00	10,000.00	10,000.00
431	522230 R&M-MACHINERY	58,280.39	58,000.00	69,000.00	69,000.00	69,000.00
431	522250 R&M-VEHICLES	25,189.84	30,000.00	30,000.00	30,000.00	30,000.00
431	522320 RENTAL OF EQUIPMENT & VEHICLES	1,723.86	3,000.00	6,600.00	3,000.00	3,000.00
431	523019 TOWING SERVICES	2,050.00	1,000.00	1,000.00	1,000.00	1,000.00
431	523201 COMM.TELEPHONE	4,245.91	8,000.00	8,600.00	8,000.00	8,000.00
431	523210 COMM. INTERNET	-	1,000.00	1,000.00	1,000.00	1,000.00
431	523220 COMMPOSTAGE	26.91	100.00	100.00	100.00	100.00
431	523300 ADVERTISING	164.25	2,000.00	1,000.00	1,000.00	1,000.00
431	523570 HIGHWAY IMPACT FEES	-	3,900.00	ı	-	-
431	523700 EDUCATION AND TRAINING	45.00	1,000.00	1,000.00	1,000.00	1,000.00
431	523972 CONTRACT LABOR-OTHER	7,179.00	10,000.00	10,000.00	10,000.00	10,000.00
TOTA	L PURCHASED SERVICES	119,001.71	144,700.00	159,900.00	154,700.00	154,700.00

				FY 2017-18	FY 2017-18	FY 2017-18		
				Department's	Administrator's	Commission		
Account	Expenditure	FY 2015-16	FY 2016-17	Requested	Recommended	Approved		
Number	Description	Actual	Budget	Budget	Budget	Budget		
Nullibei	Description	Actual	Duugei	Duuget	Duugei	Duugei		
SUPPLIES								
	OFFICE SUPPLIES	1,893.45	2,000.00	2,000.00	2,000.00	2,000.00		
431 531110	OPERATIONAL SUPPLIES	20,668.58	20,000.00	20,000.00	20,000.00	20,000.00		
431 531120	PAVING MATERIALS	2,641,557.03	2,591,000.00	2,600,000.00	2,600,000.00	2,600,000.00		
	PIPE AND LUMBER	33,382.22	39,000.00	38,000.00	38,000.00	38,000.00		
	DE-ICER	804.97	1,571.00	2,000.00	2,000.00	2,000.00		
	VEGETATION CONTROL SUPPLIES	3,989.58	4,429.00	4,000.00	4,000.00	4,000.00		
	ROAD SIGNS	20,575.50	22,000.00	22,000.00	22,000.00	22,000.00		
	CHERT	35,469.46	40,000.00	40,000.00	40,000.00	40,000.00		
	DAMAGE TO PRIVATE PROPERTY	586.26	3,000.00	3,000.00	3,000.00	3,000.00		
	JANITORIAL SUPPLIES	2,132.59	2,500.00	2,500.00	2,500.00	2,500.00		
	AUTOMOTIVE/MACHINERY SUPPLIES	41,731.44	45,000.00	45,000.00	45,000.00	45,000.00		
	TIRES AND TUBES	24,211.20	20,000.00	20,000.00	20,000.00	20,000.00		
	MOTOR OIL	1,505.90	3,000.00	3,000.00	3,000.00	3,000.00		
	WATER/SEWER	3,606.40	4,000.00	4,000.00	4,000.00	4,000.00		
	ELECTRICITY	15,784.98	19,000.00	19,000.00	19,000.00	19,000.00		
	BOTTLED GAS	633.98	1,000.00	1,000.00	1,000.00	1,000.00		
431 531270	GASOLINE/DIESEL	101,819.07	150,000.00	150,000.00	150,000.00	150,000.00		
	SMALL EQUIPMENT	1,187.97	2,000.00	34,800.00	2,000.00	2,000.00		
431 531603	SMALL EQUIPMENT-COMPUTERS	1,437.88	-	3,000.00	-	-		
431 531703	UNIFORMS	9,938.66	12,000.00	13,500.00	13,500.00	13,500.00		
	SHOES/BOOTS	-	-	6,000.00	6,000.00	6,000.00		
	SPECIAL GEAR	2,312.36	3,000.00	3,000.00	3,000.00	3,000.00		
TOTAL SUPP	LIES	2,965,229.48	2,984,500.00	3,035,800.00	3,000,000.00	3,000,000.00		
CAPITAL OUTLAY								
	C.OMACHINERY	-	-	-	-	-		
TOTAL CAPIT	IAL OUTLAY	-	-	-	-	-		
TOTAL PUBL	IC WORKS DEPARTMENT	4,753,886.14	5,219,923.00	5,332,596.00	5,323,285.00	5,323,285.00		

This department, under the direction of the Public Works Director, is responsible for maintaining all county vehicles and heavy equipment. Fleet Management supplies all labor and the appropriate department is billed for the parts.

STAFFING PLAN

Position Title	FY 2015-16	FY 2016-17	FY 2017-18
Fleet Management Director	1	1	1
Mechanic	3	4	4
Shop Helper	2	1	1
TOTAL POSITIONS	6	6	6

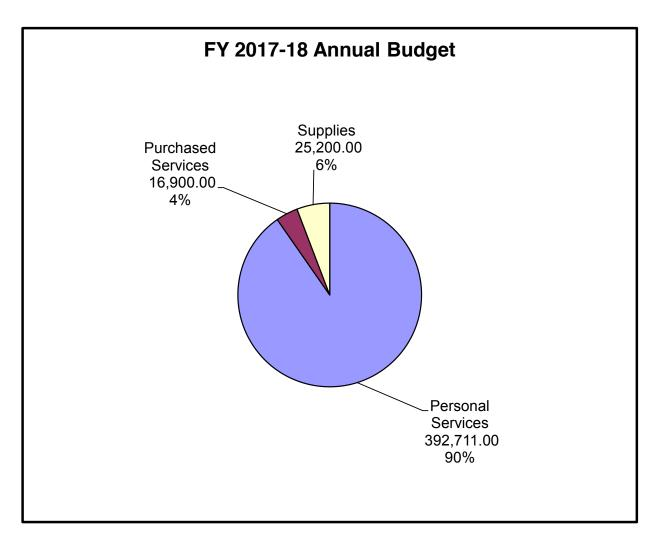
FY 2017-18 BUDGET HIGHLIGHTS

• No significant change from the previous fiscal year budget.



Gordon County Fleet Management Facility

			FY 2017-18	FY 2017-18	
			Administrator's	Commission	% Change
Expenditure	FY 2015-16	FY 2016-17	Recommended	Approved	From
Description	Actual	Budget	Budget	Budget	FY 2016-17
Personal Services	359,864.79	385,857.00	392,711.00	392,711.00	1.78%
Purchased Services	13,809.15	15,900.00	16,900.00	16,900.00	6.29%
Supplies	22,996.05	26,175.00	25,200.00	25,200.00	-3.72%
Capital Outlay	-	ı	-	ı	-
TOTAL EXPENDITURES	396,669.99	427,932.00	434,811.00	434,811.00	1.61%



Account Expenditure PY 2015-16 PY 2016-17 Requested Recommended Approving Recommended Re					FY 2017-18	FY 2017-18	FY 2017-18	
Recount Expenditure Description Actual FY 2016-17 Requested Recommended Budget Budge					Department's	Administrator's	Commission	
Number Description	Account	Expenditure	FY 2015-16	FY 2016-17	•		Approved	
### PERSONAL SERVICES ### 435					· ·			
435 \$11100 REGULAR EMPLOYEES SALARIES	Hamber	Beddiption	7 totaai	Budget	Budget	Daaget	Daaget	
435 511100 REGULAR HOURLY EMPLOYEES 150,215.51	PERSONAL	SERVICES						
435 511300 OVERTIME				247,657.00	246,894.00	251,819.00	251,819.00	
435 511400 VACATION PAY			,	-	-	-	-	
435 511500 SICK PAY 9,397.83				1,020.00	1,000.00	1,020.00	1,020.00	
435 511600 HOLIDAY PAY				-	-	-	-	
435 511700 LONGEVITY PAY 1,710.00 1,590.00 1,665.00				-	-	-	-	
435 511900 OTHER PAY				-		-	-	
435 512100 GROUP INSURANCE 77.613.57 103.227.00 105.292.00 105.292.00 20.425.00 20.4			1,710.00	1,590.00		1,665.00	1,665.00	
435 512200 FICA CONTRIBUTIONS 19.524.29 20.085.00 20.028.00 20.425.00 20.4			-	-		-	-	
435 512400 RETIREMENT CONTRIBUTIONS 12,571.79 12,278.00 12,490.00 12,490.00 TOTAL PERSONAL SERVICES 359,864.79 385,857.00 457,524.00 392,711.00 392,								
## TOTAL PERSONAL SERVICES ## 35 \$21305 DATA PROCESSING \$3.614.20 \$3.500.00 \$3.500.00 \$3.500.00 \$3.500.00 \$4.35 \$522210 R&M-BUILDINGS \$1,500.00 \$1,50								
### PURCHASED SERVICES ### 435 \$21305 DATA PROCESSING 3.614.20 3.500.00 3.500.00 3.500.00 3.500.00 ### 435 \$22210 R&M-BUILDINGS 1,500.00 1,500.00 1,500.00 1,500.00 1,500.00 ### 435 \$22230 R&M-MACHINERY 2,436.28 2,500.00 2,500.00 2,500.00 2,500.00 ### 435 \$22250 R&M-WEHICLES 2,750.77 3,000.00 4,000.00 4,000.00 4,000.00 4,000.00 ### 435 \$22301 COMMTELEPHONE 2,757.90 3,000.00 3,000.00 3,000.00 3,000.00 ### 435 \$232030 ADVERTISING - 300.00 3,000.00 3,000.00 3,000.00 ### 435 \$23300 ADVERTISING - 300.00 3,000.00 3,000.00 3,000.00 ### 435 \$23300 ADVERTISING - 500.00 5,000.00 5,000.00 3,000.00 ### 435 \$23300 TRAVEL - 500.00 5,000.00 5,000.00 5,000.00 ### 435 \$233700 EDUCATION AND TRAINING 750.00 8,000.00 8,000.00 8,000.00 8,000.00 ### 523700 EDUCATION AND TRAINING 750.00 8,000.00 8,000.00 8,000.00 8,000.00 ### 523700 EDUCATION AND TRAINING 750.00 8,000.00 16,900.00 16,900.00 16,900.00 ### 523700 EDUCATION AND TRAINING 750.00 8,000.00 5,000.00 5,000.00 5,000.00 ### 523700 EDUCATION AND TRAINING 750.00 8,000.00 5,000.00 5,000.00 5,000.00 ### 523700 EDUCATION AND TRAINING 750.00 8,000.00 16,900.00 16,900.00 16,900.00 16,900.00 ### 523700 EDUCATION AND SERVICES 13,809.15 15,900.00 16,900.00 16,900.00 16,900.00 16,900.00 16,900.00 10,000.00								
435 521305 DATA PROCESSING 3,614.20 3,500.00 3,500.00 3,500.00 3,500.00 3,500.00 3,500.00 3,500.00 3,500.00 3,500.00 1,500.00 1,500.00 1,500.00 1,500.00 1,500.00 1,500.00 1,500.00 1,500.00 1,500.00 1,500.00 2,500.00 2,500.00 2,500.00 2,500.00 2,500.00 2,500.00 2,500.00 2,500.00 2,500.00 4,500.00 4,000.00 5,000.00	TOTAL PERS	ONAL SERVICES	359,864.79	385,857.00	457,524.00	392,711.00	392,711.00	
435 522210 R8M-BUILDINGS 1,500.00	PURCHASE	D SERVICES						
435 522230 R&M-MACHINERY 2,436.28 2,500.00			3,614.20		3,500.00			
435 52250 R8M-VEHICLES 2,750.77 3,000.00 4,000.00 4,000.00 4,000.00 4300.00 435 52301 TOWING SERVICES 500.00 500.00 500.00 500.00 500.00 3,000.00 3,000.00 3,000.00 3,000.00 3,000.00 3,000.00 3,000.00 3,000.00 3300.00 300.00			,					
435 523019 TOWING SERVICES - 500.00 500.00 500.00 3,000.00					2,500.00			
435 523201 COMMTELEPHONE 2,757.90 3,000.00 3,000.00 3,000.00 3,000.00 300			2,750.77					
435 523300 ADVERTISING -			-				500.00	
435 523400 PRINTING AND BINDING -			2,757.90	-,			,	
435 523700 EDUCATION AND TRAINING 750.00 800.00			-					
\$\frac{435}{100} \frac{523700}{100} \frac{EDUCATION AND TRAINING}{100} \$750.00 \$800.00 \$800.00 \$800.00 \$800.00 \$16,900.00 \$10,000.00			-					
TOTAL PURCHASED SERVICES 13,809.15 15,900.00 16,900.00 1			-					
SUPPLIES 435 531101 OFFICE SUPPLIES 170.82 500.00 500.00 500.00 500.00 2,000.00 3,000.00 3,000.00 3,000.00 3,000.00 3,000.00 3,000.00 3,000.00 3,000.00 3,000.00								
435 531101 OFFICE SUPPLIES 170.82 500.00 500.00 500.00 500.00 500.00 435 531110 OPERATIONAL SUPPLIES 1,697.38 2,000.00 2,000.00 2,000.00 2,000.00 2,000.00 2,000.00 2,000.00 435 531140 JANITORIAL SUPPLIES 375.04 500.00 500.00 500.00 500.00 500.00 435 531150 AUTOMOTIVE/MACHINERY SUPPLIES 111,290.06 100,000.00 100,000.00 100,000.00 100,000.00 435 531220 NATURAL GAS 1,835.91 3,000.00 3,000.00 3,000.00 3,000.00 3,000.00 435 531220 ORSOLINE/DIESE 2,562.19 4,000.00 4,000.00 4,000.00 4,000.00 4,000.00 4,355 531200 SMALL EQUIPMENT 9,352.50 10,000.00 15,000.00 14,000.00 4,000.00 4,355 531701 UNIFORMS 4,247.43 5,000.00 5,500.00 5,000.00 5,000.00 435 531702 SHOES/BOOTS 685.00 875.00 900.00 900.00 900.00 900.00 435 531712 REIMBURSEMENT FOR SUPPLIES (109,467.68) (100,000.00) (105,000.00) (105,000.00) (105,000.00) TOTAL SUPPLIES 22,996.05 26,175.00 26,700.00 25,200.00 25,200.00	TOTAL PURC	HASED SERVICES	13,809.15	15,900.00	16,900.00	16,900.00	16,900.00	
435 531110 OPERATIONAL SUPPLIES 1,697.38 2,000.00 2,000.00 2,000.00 2,000.00 2,000.00 435 531140 JANITORIAL SUPPLIES 111,290.06 100,000.00 100,000.00 100,000.00 100,000.00 435 53120 NATURAL GAS 1,835.91 3,000.00 3,000.00 3,000.00 3,000.00 3,000.00 435 531240 BOTTLED GAS 247.40 300.00 300.00 300.00 300.00 300.00 435 531270 GASOLINE/DIESEL 2,562.19 4,000.00 4,000.00 4,000.00 4,000.00 435 531600 SMALL EQUIPMENT 9,352.50 10,000.00 15,000.00 14,000.00 435 531701 UNIFORMS 4,247.43 5,000.00 5,500.00 5,000.00 435 531702 SHOES/BOOTS 685.00 875.00 900.00 900.00 900.00 435 531712 REIMBURSEMENT FOR SUPPLIES (109,467.68) (100,000.00) (105,000.00)			T					
435 531140 JANITORIAL SUPPLIES 375.04 500.00 500.00 500.00 500.00 435 531150 AUTOMOTIVE/MACHINERY SUPPLIES 111,290.06 100,000.00 100,000.00 100,000.00 100,000.00 100,000.00 435 531220 NATURAL GAS 1,835.91 3,000.00 3,000.00 3,000.00 3,000.00 435 531240 BOTTLED GAS 247.40 300.00 300.00 300.00 300.00 300.00 435 531270 GASOLINE/DIESEL 2,562.19 4,000.00 4,000.00 4,000.00 4,000.00 435 531701 UNIFORMS 4,247.43 5,000.00 15,000.00 14,000.00 14,000.00 435 531702 SHOES/BOOTS 685.00 875.00 900.00 900.00 900.00 435 531712 REIMBURSEMENT FOR SUPPLIES (109,467.68) (100,000.00) (105,000.00) (105,000.00) TOTAL SUPPLIES 22,996.05 26,175.00 26,700.00 25,200.00 25,200.00								
435 531150 AUTOMOTIVE/MACHINERY SUPPLIES 111,290.06 100,000.00 100,000.00 100,000.00 100,000.00 100,000.00 100,000.00 100,000.00 100,000.00 100,000.00 100,000.00 100,000.00 100,000.00 100,000.00 100,000.00 100,000.00 3,000.00 3,000.00 3,000.00 3,000.00 3,000.00 3,000.00 3,000.00 3,000.00 3,000.00 3,000.00 10,000.00							,	
435 531220 NATURAL GAS 1,835.91 3,000.00 3,000.00 3,000.00 3,000.00 3,000.00 435 531240 BOTTLED GAS 247.40 300.00 300.00 300.00 300.00 300.00 300.00 300.00 435 531270 GASOLINE/DIESEL 2,562.19 4,000.00 4,000.00 4,000.00 4,000.00 435 531600 SMALL EQUIPMENT 9,352.50 10,000.00 15,000.00 14,000.00 435 531701 UNIFORMS 4,247.43 5,000.00 5,500.00 5,000.00 5,000.00 435 531702 SHOES/BOOTS 685.00 875.00 900.00 900.00 900.00 435 531712 REIMBURSEMENT FOR SUPPLIES (109,467.68) (100,000.00) (105,000.00) (105,000.00) TOTAL SUPPLIES 22,996.05 26,175.00 26,700.00 25,200.00 25,200.00								
435 531240 BOTTLED GAS 247.40 300.00 300.00 300.00 300.00 300.00 300.00 435 531270 GASOLINE/DIESEL 2,562.19 4,000.00 4,000.00 4,000.00 4,000.00 4,000.00 435 531600 SMALL EQUIPMENT 9,352.50 10,000.00 15,000.00 14,000.00 14,000.00 435 531701 UNIFORMS 4,247.43 5,000.00 5,500.00 5,000.00 5,000.00 435 531702 SHOES/BOOTS 685.00 875.00 900.00 900.00 900.00 435 531712 REIMBURSEMENT FOR SUPPLIES (109,467.68) (100,000.00) (105,000.00) (105,000.00) TOTAL SUPPLIES 22,996.05 26,175.00 26,700.00 25,200.00 25,200.00 CAPITAL OUTLAY								
435 531270 GASOLINE/DIESEL 2,562.19 4,000.00 4,000.00 4,000.00 4,000.00 4,000.00 4,000.00 4,000.00 4,000.00 4,000.00 4,000.00 4,000.00 4,000.00 4,000.00 4,000.00 4,000.00 4,000.00 4,000.00 4,000.00 4,000.00 14,000.00 14,000.00 435 531701 UNIFORMS 4,247.43 5,000.00 5,500.00 5,000.00 5,000.00 435 531702 SHOES/BOOTS 685.00 875.00 900.00 900.00 900.00 435 531712 REIMBURSEMENT FOR SUPPLIES (109,467.68) (100,000.00) (105,000.00) (105,000.00) TOTAL SUPPLIES 22,996.05 26,175.00 26,700.00 25,200.00 25,200.00 CAPITAL OUTLAY				,			,	
435 531600 SMALL EQUIPMENT 9,352.50 10,000.00 15,000.00 14,000.00 14,000.00 435 531701 UNIFORMS 4,247.43 5,000.00 5,500.00 5,000.00 5,000.00 435 531702 SHOES/BOOTS 685.00 875.00 900.00 900.00 900.00 435 531712 REIMBURSEMENT FOR SUPPLIES (109,467.68) (100,000.00) (105,000.00) (105,000.00) (105,000.00) TOTAL SUPPLIES 22,996.05 26,175.00 26,700.00 25,200.00 25,200.00 CAPITAL OUTLAY - - - - - - TOTAL CAPITAL OUTLAY - - - - -								
435 531701 UNIFORMS 4,247.43 5,000.00 5,500.00 5,000.00 5,000.00 5,000.00 5,000.00 5,000.00 5,000.00 5,000.00 5,000.00 900.00 <th></th> <th></th> <th></th> <th></th> <th></th> <th></th> <th>,</th>							,	
435 531702 SHOES/BOOTS 685.00 875.00 900.0							,	
435 531712 REIMBURSEMENT FOR SUPPLIES (109,467.68) (100,000.00) (105,			,	,	.,	,	,	
TOTAL SUPPLIES 22,996.05 26,175.00 26,700.00 25,200.00 25,200.00 CAPITAL OUTLAY TOTAL CAPITAL OUTLAY								
CAPITAL OUTLAY								
TOTAL CAPITAL OUTLAY	TOTAL SUFF	LILU	22,990.03	20,173.00	20,700.00	23,200.00	23,200.00	
TOTAL CAPITAL OUTLAY	CAPITAL OUTLAY							
			-	-	-	-	-	
TOTAL FLEET MANAGEMENT 396,669.99 427,932.00 501,124.00 434,811.00 434,811.00	TOTAL CAPIT	TAL OUTLAY	-	-	-	-	-	
TOTAL FLEET MANAGEMENT 396,669.99 427,932.00 501,124.00 434,811.00 434,811.00								
	TOTAL FLEE	I MANAGEMENT	396,669.99	427,932.00	501,124.00	434,811.00	434,811.00	



The Public Defenders Office, an independent agency within the judicial branch of state government, was created by the General Assembly in 2003 and was appropriated state funding during a 2004 special session to deliver indigent defense services to all of the 49 judicial circuits within the state. The Public Defender for the Cherokee Judicial Circuit that consists of Bartow and Gordon Counties is appointed by a five member circuit panel. The Public Defender and the staff is responsible for providing constitutionally mandated effective legal counsel to indigent persons who are incapable of hiring their own attorneys and are accused of crimes or subject to probation revocation proceedings in Superior Court. The county, by state law, must provide this office with office space, equipment, furniture, books, postage, supplies, telephones, and utilities.

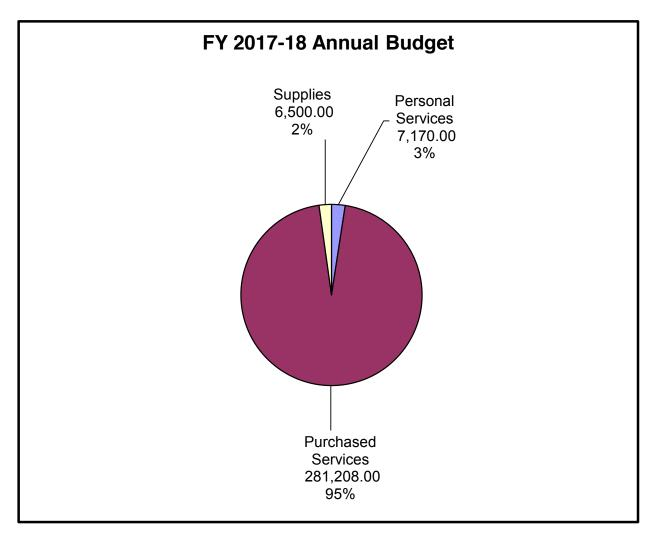
STAFFING PLAN

Position Title	FY 2015-16	FY 2016-17	FY 2017-18
Public Defender	1	1	1
Asst. Public Defender IV	1	1	1
Asst. Public Defender II (one partially county-paid)	3	3	3
Asst. Public Defender I (one county-paid)	4	4	4
Investigator	2	2	2
Paralegal/Administrative (one is county-paid and			5
one is partially county-paid)	5	5	
TOTAL POSITIONS	16	16	16

FY 2017-18 BUDGET HIGHLIGHTS

No significant change from the previous fiscal year budget.

			FY 2017-18	FY 2017-18	
			Administrator's	Commission	% Change
Expenditure	FY 2015-16	FY 2016-17	Recommended	Approved	From
Description	Actual	Budget	Budget	Budget	FY 2016-17
Personal Services	8,626.62	7,170.00	7,170.00	7,170.00	0.00%
Purchased Services	222,154.73	274,443.00	281,208.00	281,208.00	2.46%
Supplies	6,015.82	6,650.00	6,500.00	6,500.00	-2.26%
Capital Outlay	-	ı	-	-	-
TOTAL EXPENDITURES	236,797.17	288,263.00	294,878.00	294,878.00	2.29%



	-					
				FY 2017-18	FY 2017-18	FY 2017-18
				Department's	Administrator's	Commission
Account	Expenditure	FY 2015-16	FY 2016-17	Requested	Recommended	Approved
Number	Description	Actual	Budget	Budget	Budget	Budget
<u>-</u>					•	
PERSONAL	SERVICES					
436 511100	REGULAR EMPLOYEES SALARIES	8,013.55	6,660.00	6,660.00	6,660.00	6,660.00
436 511900	OTHER PAY	-	-	10,970.00	-	-
436 512200	FICA CONTRIBUTIONS	613.07	510.00	510.00	510.00	510.00
TOTAL PERS	ONAL SERVICES	8,626.62	7,170.00	18,140.00	7,170.00	7,170.00
PURCHASE	D SERVICES					
436 521301	COURT REPORTING	132.00	835.00	835.00	835.00	835.00
436 522210	R&M-BUILDINGS	18.16	-	-	-	-
436 522250	R&M-VEHICLES	1,006.29	450.00	450.00	450.00	450.00
436 522320	RENTAL OF EQUIPMENT & VEHICLES	1,752.96	1,200.00	1,200.00	1,200.00	1,200.00
	COMMTELEPHONE	2,348.80	4,800.00	4,800.00	4,800.00	4,800.00
	COMMPOSTAGE	123.12	100.00	600.00	600.00	600.00
	PRINTING AND BINDING	343.36	287.00	1,000.00	1,000.00	1,000.00
	TRAVEL	-	-	-	-	-
436 523601		666.00	1,250.00	1,250.00	1,250.00	1,250.00
	EDUCATION AND TRAINING	20.00	250.00	500.00	500.00	500.00
	CONTRACT LABOR-GENERAL	215,744.04	265,271.00	272,163.00	270,573.00	270,573.00
TOTAL PURC	HASED SERVICES	222,154.73	274,443.00	282,798.00	281,208.00	281,208.00
SUPPLIES						
JOI I LILJ						
	OFFICE SUPPLIES	3,361.32	4,350.00	3,600.00	3,600.00	3,600.00
	BOOKS AND PERIODICALS	2,654.50	2,300.00	2,900.00	2,900.00	2,900.00
	SMALL EQUIPMENT	-	-	-	-	-
TOTAL SUPP	LIES	6,015.82	6,650.00	6,500.00	6,500.00	6,500.00
CAPITAL OL	JTLAY					
		-	_	_		
TOTAL CAPIT	AL OUTLAY	_	-	-	-	-
I STAL DAI II	AL GOLLAT		-			-
TOTAL DUBL	IC DEFENDERS OFFICE	236,797.17	288,263.00	307,438.00	294,878.00	294,878.00
TOTAL PUBLI	IC DEFENDENS OFFICE	230,797.17	288,263.00	307,438.00	294,878.00	294,878.00



This advisory commission, composed of five citizens appointed by the Board of County Commissioners for various year terms, protects and enhances local historical attractions, enhances opportunities for federal or state tax benefits regarding historic preservation, and approves designations of historic properties and historic districts. This advisory commission also issues certificates of appropriateness and supports protection, preservation, and rehabilitation of historic properties and districts. This advisory commission receives staff support from the Planning & Development Department employees.

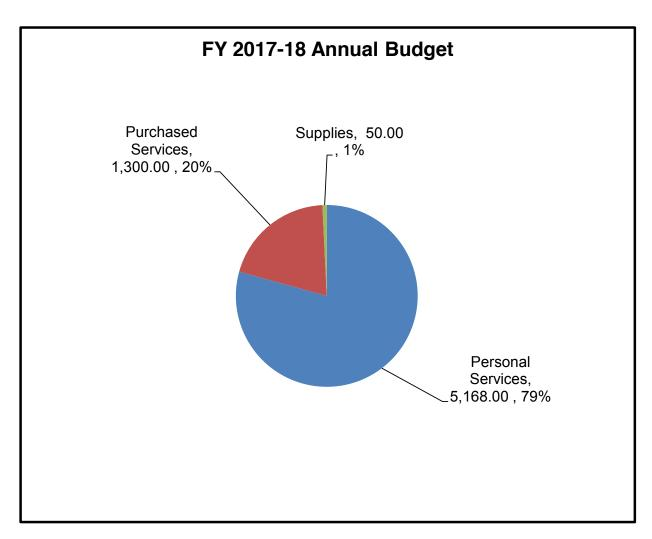
STAFFING PLAN

Position Title	FY 2015-16	FY 2016-17	FY 2017-18
Historic Preservation Commission Member	5	5	5
Secretary (Existing employee)	1	1	1
TOTAL POSITIONS	6	6	6

FY 2017-18 BUDGET HIGHLIGHTS

• No significant change from the previous fiscal year budget.

			FY 2017-18	FY 2017-18	
			Administrator's	Commission	% Change
Expenditure	FY 2015-16	FY 2016-17	Recommended	Approved	From
Description	Actual	Budget	Budget	Budget	FY 2016-17
Personal Services	3,987.36	5,168.00	5,168.00	5,168.00	0.00%
Purchased Services	-	1,300.00	1,300.00	1,300.00	0.00%
Supplies	-	50.00	50.00	50.00	0.00%
Capital Outlay	-	ı	-	-	-
TOTAL EXPENDITURES	3,987.36	6,518.00	6,518.00	6,518.00	0.00%



Account Number	Expenditure Description	FY 2015-16 Actual	FY 2016-17 Budget	FY 2017-18 Department's Requested Budget	FY 2017-18 Administrator's Recommended Budget	FY 2017-18 Commission Approved Budget
PERSONAL	SERVICES					
437 511100	REGULAR EMPLOYEES SALARIES	-	4,800.00	4,800.00	4,800.00	4,800.00
437 511900	OTHER PAY	3,704.00	-	=	-	-
	FICA CONTRIBUTIONS	283.36	368.00	368.00	368.00	368.00
TOTAL PERS	ONAL SERVICES	3,987.36	5,168.00	5,168.00	5,168.00	5,168.00
	D SERVICES					
	ADVERTISING	-	300.00	300.00	300.00	300.00
	TRAVEL	-	500.00	500.00	500.00	500.00
	EDUCATION AND TRAINING	-	500.00	500.00	500.00	500.00
TOTAL PURC	HASED SERVICES	-	1,300.00	1,300.00	1,300.00	1,300.00
SUPPLIES						
	OFFICE SUPPLIES	-	50.00	50.00	50.00	50.00
TOTAL SUPP	LIES	-	50.00	50.00	50.00	50.00
CAPITAL OU	JTLAY					
		-	-	-	-	-
TOTAL CAPIT	AL OUTLAY	-	-	•	-	-
TOTAL HISTO	PRIC PRESERVATION COMMISSION	3,987.36	6,518.00	6,518.00	6,518.00	6,518.00



Gordon County Wall Street Annex

1st Floor - Planning & Development Department and Building Inspection Department 2nd Floor - Geographic Information System and Information Technology Department 3rd Floor - Finance Department & Purchasing



The Planning & Development Department was created to implement the policies, goals, and objectives of the county's adopted Comprehensive Plan 2007-2027. Specifically, this department's responsibilities include coordinating all planning activities in the county including the processing and reviewing of rezoning and variance applications and to make recommendations on such applications to the Planning and Zoning Commission and the Board of County Commissioners, interpret the county's land development code as needed, and review residential subdivision plans and commercial and industrial development plans for compliance with county regulations. In addition, this department issues sign permits, business licenses, and zoning certification letters. This department provides staff support to the Planning and Zoning Commission and Historic Preservation Commission. Lastly, this department generates revenue from zoning and variance fees and storm water permit fees.

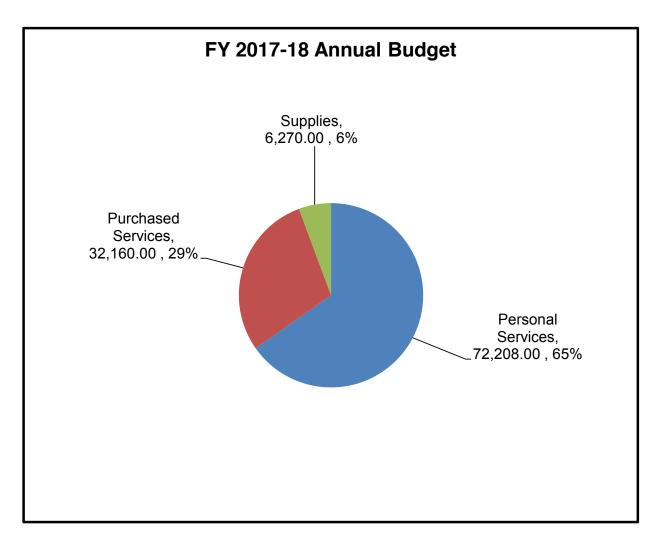
STAFFING PLAN

Position Title	FY 2015-16	FY 2016-17	FY 2017-18
Zoning Administrator	1	1	1
TOTAL POSITIONS	1	1	1

FY 2017-18 BUDGET HIGHLIGHTS

 Group insurance expenditure increased due to an employee changing from single coverage to family coverage - \$12,471.

			FY 2017-18	FY 2017-18	
			Administrator's	Commission	% Change
Expenditure	FY 2015-16	FY 2016-17	Recommended	Approved	From
Description	Actual	Budget	Budget	Budget	FY 2016-17
Personal Services	58,006.62	58,738.00	72,208.00	72,208.00	22.93%
Purchased Services	2,778.89	32,060.00	32,160.00	32,160.00	0.31%
Supplies	479.93	7,020.00	6,270.00	6,270.00	-10.68%
Capital Outlay	-	ı	-	ı	-
TOTAL EXPENDITURES	61,265.44	97,818.00	110,638.00	110,638.00	13.11%



				FY 2017-18	FY 2017-18	FY 2017-18
				Department's	Administrator's	Commission
Account	Expenditure	FY 2015-16	FY 2016-17	Requested	Recommended	Approved
Number	Description	Actual	Budget	Budget	Budget	Budget
	2 000					
PERSONAL	SERVICES					
438 511100	REGULAR EMPLOYEES SALARIES	38,393.76	43,525.00	43,526.00	44,394.00	44,394.00
	VACATION PAY	2,885.41	1	-	-	-
	SICK PAY	368.36	-	-	-	-
	HOLIDAY PAY	1,637.10	-	-	-	-
438 511700	LONGEVITY PAY	330.00	345.00	360.00	360.00	360.00
438 511900	OTHER PAY	-	-	-	-	-
438 512100	GROUP INSURANCE	8,703.39	9,174.00	21,645.00	21,645.00	21,645.00
438 512200	FICA CONTRIBUTIONS	3,478.38	3,523.00	3,524.00	3,594.00	3,594.00
438 512400	RETIREMENT CONTRIBUTIONS	2,210.22	2,171.00	2,171.00	2,215.00	2,215.00
TOTAL PERS	ONAL SERVICES	58,006.62	58,738.00	71,226.00	72,208.00	72,208.00
	D SERVICES					
	CONSULTING	-	20,000.00	20,000.00	20,000.00	20,000.00
	R&M-MACHINERY	-	650.00	650.00	650.00	650.00
	R&M-VEHICLES	-	500.00	500.00	500.00	500.00
	R&M-COMPUTERS	-	100.00	100.00	100.00	100.00
	COMMTELEPHONE	141.48	360.00	360.00	360.00	360.00
	COMMPOSTAGE ADVERTISING	427.97 1,989.44	750.00 8,000.00	750.00 8,000.00	750.00 8,000.00	750.00 8,000.00
	PRINTING AND BINDING	1,909.44	800.00	800.00	800.00	800.00
	TRAVEL		350.00	350.00	350.00	350.00
438 523601		220.00	250.00	250.00	250.00	250.00
	EDUCATION AND TRAINING	-	300.00	400.00	400.00	400.00
	HASED SERVICES	2,778.89	32,060.00	32,160.00	32,160.00	32,160.00
SUPPLIES						
	OFFICE SUPPLIES	220.49	1,000.00	1,000.00	1,000.00	1,000.00
	OPERATIONAL SUPPLIES	115.27	3,500.00	4,000.00	4,000.00	4,000.00
	AUTO MACHINERY	-	100.00	100.00	100.00	100.00
	TIRES/TUBES		100.00	100.00	100.00	100.00
	GASOLINE/DIESEL BOOKS AND PERIODICALS	144.17	500.00 70.00	500.00 70.00	500.00 70.00	500.00 70.00
	SMALL EQUIPMENT	-	1,750.00	500.00	500.00	500.00
TOTAL SUPPL		479.93	7.020.00	6.270.00	6.270.00	6,270.00
CAPITAL OL			1,020.00	5,2.0.00	3,21000	5,2,70,00
		-	-	-	-	
TOTAL CAPIT	AL OUTLAY	-	-	-	-	-
T0T41 D1						
TOTAL PLAN	NING & DEVELOPMENT DEPT.	61,265.44	97,818.00	109,656.00	110,638.00	110,638.00



Gordon County Senior Citizens Center



The Senior Citizen Center provides many programs for the county's senior adults including exercise classes, legal aid assistance, field trips, bingo games, evening dances, free lunches, health screenings, and various seminars on such topics as tax assistance, fire safety, and driver safety. The Senior Citizen Center has a fully equipped exercise room, pool tables, and card tables and has operating hours from 7:30 a.m. to 4:00 p.m. Monday through Friday. The Center is also responsible for delivering meals to home bound citizens on a daily basis through the Meals on Wheels Program.

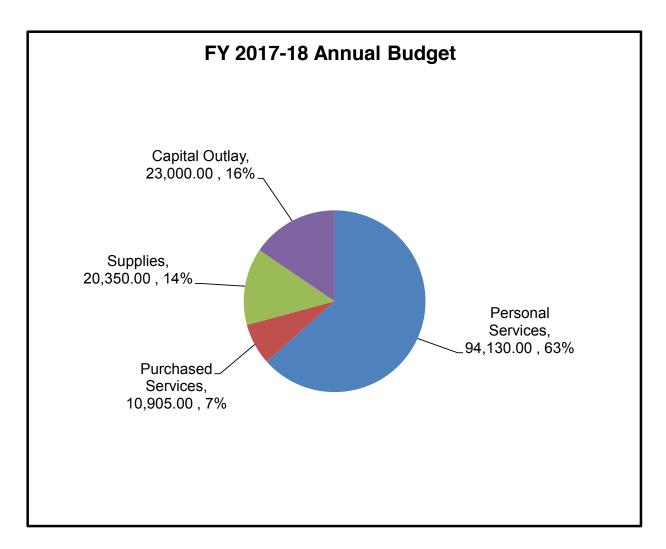
STAFFING PLAN

Position Title	FY 2015-16	FY 2016-17	FY 2017-18
Senior Citizens Director	1	1	1
Meals on Wheels Driver (Part-time)	1	1	1
TOTAL POSITIONS	2	2	2

FY 2017-18 BUDGET HIGHLIGHTS

 Capital outlay expenditure increased to replace minivan for delivering meals to seniors - \$23,000.

			FY 2017-18	FY 2017-18	
			Administrator's	Commission	% Change
Expenditure	FY 2015-16	FY 2016-17	Recommended	Approved	From
Description	Actual	Budget	Budget	Budget	FY 2016-17
Personal Services	86,750.71	93,081.00	94,130.00	94,130.00	1.13%
Purchased Services	7,593.93	9,815.00	10,905.00	10,905.00	11.11%
Supplies	22,987.77	20,350.00	20,350.00	20,350.00	0.00%
Capital Outlay	-	ı	23,000.00	23,000.00	-
TOTAL EXPENDITURES	117,332.41	123,246.00	148,385.00	148,385.00	20.40%



TOTAL SENIOR CITIZENS CENTER

				=>/.00/= /0		=)/00/= /0
				FY 2017-18	FY 2017-18	FY 2017-18
				Department's	Administrator's	Commission
Account	Expenditure	FY 2015-16	FY 2016-17	Requested	Recommended	Approved
Number	Description	Actual	Budget	Budget	Budget	Budget
PERSONAL	SERVICES					•
	REGULAR EMPLOYEES SALARIES	45,046.74	63,302.00	63,303.00	64,566.00	64,566.00
	PART-TIME SALARIES	11,019.72	-	=	-	-
	VACATION PAY	6,417.10	-	-	-	-
440 511500	SICK PAY	994.03	-	-	-	-
440 511600	HOLIDAY PAY	1,965.73	-	-	-	-
	LONGEVITY PAY	255.00	295.00	45.00	45.00	45.00
	GROUP INSURANCE	13,804.48	21,220.00	21,645.00	21,645.00	21,645.00
	FICA CONTRIBUTIONS	5,003.95	5,107.00	5,051.00	5,151.00	5,151.00
	RETIREMENT CONTRIBUTIONS	2,243.96	3,157.00	2,670.00	2,723.00	2,723.00
TOTAL PERS	ONAL SERVICES	86,750.71	93,081.00	92,714.00	94,130.00	94,130.00
	D SERVICES					
	DISPOSAL	681.25	800.00	840.00	840.00	840.00
	R&M-BUILDINGS	473.77	2,500.00	2,500.00	2,500.00	2,500.00
	R&M-VEHICLES	568.98	1,450.00	1,450.00	1,450.00	1,450.00
	RENTAL OF EQUIPMENT & VEHICLES COMMTELEPHONE	715.80 4.988.61	1,000.00 3.950.00	1,000.00 5.000.00	1,000.00 5,000.00	1,000.00 5.000.00
	COMMPOSTAGE	17.68	15.00	15.00	15.00	15.00
	ADVERTISING	147.84	100.00	100.00	100.00	100.00
	HASED SERVICES	7,593.93	9,815.00	10,905.00	10,905.00	10,905.00
SUPPLIES	OFFICE SUPPLIES	_	100.00	100.00	100.00	100.00
	OPERATIONAL SUPPLIES	4.735.43	4.000.00	4.500.00	4.000.00	4,000.00
	JANITORIAL SUPPLIES	-	300.00	300.00	300.00	300.00
	WATER/SEWER	707.95	750.00	750.00	750.00	750.00
	NATURAL GAS	1,428.75	2,000.00	2,000.00	2,000.00	2,000.00
440 531230	ELECTRICITY	11,011.73	9,200.00	9,200.00	9,200.00	9,200.00
	GASOLINE/DIESEL	2,665.69	4,000.00	4,000.00	4,000.00	4,000.00
	SMALL EQUIPMENT-COMPUTERS	2,438.22	-	-	-	-
TOTAL SUPP	LIES	22,987.77	20,350.00	20,850.00	20,350.00	20,350.00
CAPITAL OU						
	C.OVEHICLES	-	=	23,000.00	23,000.00	23,000.00
TOTAL CAPIT	TAL OUTLAY	-	-	23,000.00	23,000.00	23,000.00
					 	

117,332.41

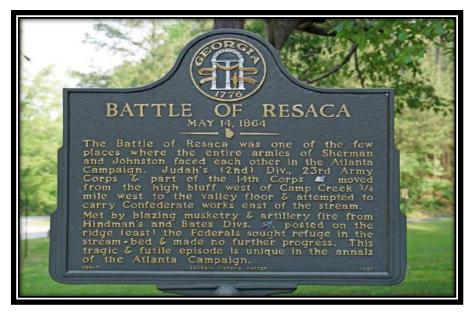
123,246.00

147,469.00

148,385.00

148,385.00







DEPARTMENT PROFILE

Battlefield Parks consists of two Civil War Historic sites, Fort Wayne and Resaca Battlefield. Fort Wayne is a 65 acre park with a mile of walking trails. Resaca Battlefield is a 513.47 acre park with approximately five miles of walking trails. Both of these Historic sites were part of the Civil War's Atlanta Campaign which was fought by the Military Division of Mississippi led by General William T. Sherman on the side of the Union and the Army of Tennessee led by Joseph E. Johnson for the Confederates.

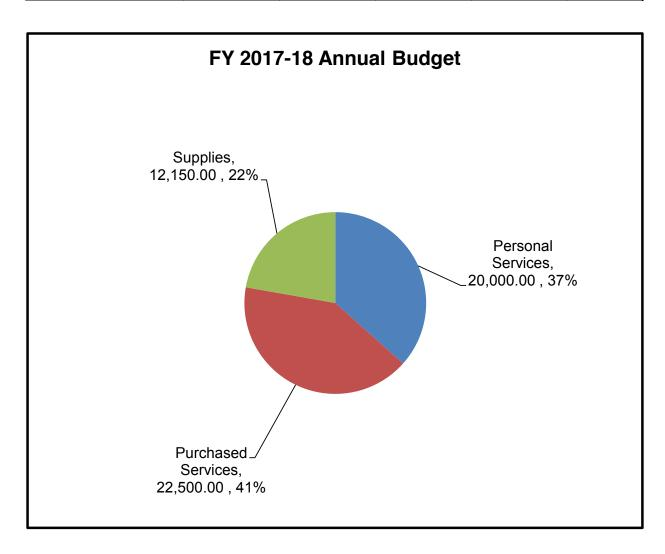
STAFFING PLAN

Position Title	FY 2015-16	FY 2016-17	FY 2017-18
Maintenance (Part-time)	2	3	3
TOTAL POSITIONS	2	3	3

FY 2017-18 BUDGET HIGHLIGHTS

 Personal services expenditures decreased due to adjustments in staffing hours after the first full year of operations - \$33,740.

			FY 2017-18	FY 2017-18	
			Administrator's	Commission	% Change
Expenditure	FY 2015-16	FY 2016-17	Recommended	Approved	From
Description	Actual	Budget	Budget	Budget	FY 2016-17
Personal Services	2,303.18	53,740.00	20,000.00	20,000.00	-62.78%
Purchased Services	7,777.21	23,000.00	22,500.00	22,500.00	-2.17%
Supplies	16,692.53	12,150.00	12,150.00	12,150.00	0.00%
Capital Outlay	-	ı	-	-	-
TOTAL EXPENDITURES	26,772.92	88,890.00	54,650.00	54,650.00	-38.52%



				FY 2017-18	FY 2017-18	FY 2017-18
				Department's	Administrator's	Commission
Account	Expenditure	FY 2015-16	FY 2016-17	Requested	Recommended	Approved
Number	Description	Actual	Budget	Budget	Budget	Budget
PERSONAL 451 511100	SERVICES REGULAR EMPLOYEES SALARIES	1 .	_			
	PART-TIME SALARIES	-	-	-	-	-
	VACATION PAY		_		-	
	SICK PAY				_	-
		+	-		 	
	HOLIDAY PAY	-	-	-	-	-
	LONGEVITY PAY TEMP AGENCY-PAYROLL	- 2 202 40	-	-	-	- 20,000,00
	OTHER PAY	2,303.18	53,740.00	20,000.00	20,000.00	20,000.00
	GROUP INSURANCE	-	55,740.00		-	-
	FICA CONTRIBUTIONS	-	-		-	-
	RETIREMENT CONTRIBUTIONS	_	-	_	_	-
_	ONAL SERVICES	2,303.18	53,740.00	20,000.00	20,000.00	20,000.00
	CONSULTING	-	-	-	-	-
	LAWN CARE	4,206.00	10,000.00	10,000.00	10.000.00	10,000.00
	R&M-SITE IMPROVEMENTS	306.21	5.000.00	5.000.00	5.000.00	5.000.00
	R&M-BUILDINGS	3,265.00	5,500.00	5,000.00	5,000.00	5,000.00
	R&M-MACHINERY	-	2,000.00	2,000.00	2,000.00	2,000.00
	R&M-VEHICLES	-	250.00	250.00	250.00	250.00
	COMM-TELEPHONE	-	250.00	250.00	250.00	250.00
TOTAL PURC	HASED SERVICES	7,777.21	23,000.00	22,500.00	22,500.00	22,500.00
SUPPLIES 451 531110	OPERATIONAL SUPPLIES	1,572.38	2,500.00	2,500.00	2,500.00	2.500.00
	JANITORAL SUPPLIES	722.48	500.00	500.00	500.00	500.00
451 531230	ELECTRICITY	468.38	-	500.00	500.00	500.00
	GASOLINE/DIESEL	-	6,000.00	5,500.00	5,500.00	5,500.00
	SMALL EQUIPMENT	13,929.29	2,500.00	2,500.00	2,500.00	2,500.00
	UNIFORMS	-	250.00	250.00	250.00	250.00
	SHOES/BOOTS	-	400.00	400.00	400.00	400.00
TOTAL SUPP	LIES	16,692.53	12,150.00	12,150.00	12,150.00	12,150.00
CAPITAL O						
	C.OVEHICLES	-	-	-	-	-
TOTAL CAPIT	TAL OUTLAY	-	-	-	-	-
TOTAL BATT	LEFIELD PARKS	26,772.92	88,890.00	54,650.00	54,650.00	54,650.00





DEPARTMENT PROFILE

Salacoa Creek Park, under the direction of the Parks & Recreation Department, is a 364 acre county-owned recreational area. This park generally consists of 32 RV sites, 25 primitive camping sites, restrooms, swimming and beach area, playgrounds, concession stand, boat rentals, picnic pavilion, and a 1.5 mile nature trail overlooking a 126 acre lake.

STAFFING PLAN

Position Title	FY 2015-16	FY 2016-17	FY 2017-18
Park Caretaker	1	1	1
Lifeguards (Full-time seasonal)	8	8	8
TOTAL POSITIONS	9	9	9

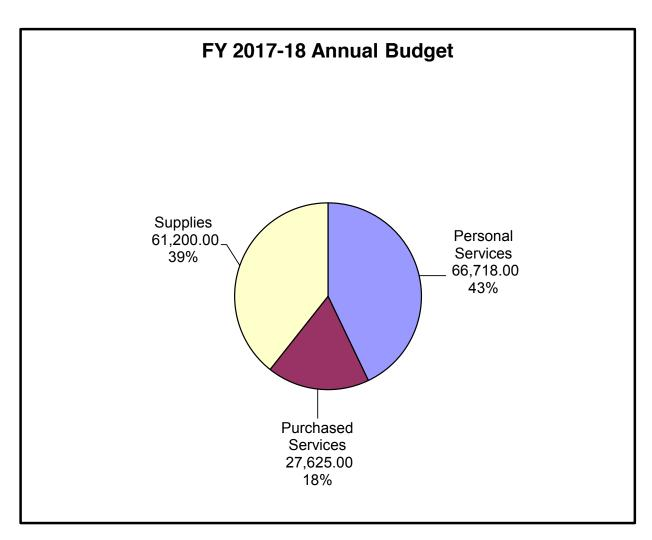
FY 2017-18 BUDGET HIGHLIGHTS

No significant change from previous fiscal year budget.



Campground Area

			FY 2017-18	FY 2017-18	
			Administrator's	Commission	% Change
Expenditure	FY 2015-16	FY 2016-17	Recommended	Approved	From
Description	Actual	Budget	Budget	Budget	FY 2016-17
Personal Services	65,326.08	65,701.00	66,718.00	66,718.00	1.55%
Purchased Services	19,532.13	27,625.00	27,625.00	27,625.00	0.00%
Supplies	58,265.77	59,700.00	61,200.00	61,200.00	2.51%
Capital Outlay	-	ı	-	-	-
TOTAL EXPENDITURES	143,123.98	153,026.00	155,543.00	155,543.00	1.64%



TOTAL SALACOA CREEK PARK

				EV 00 17 10	L EV 0047 40	EV 00.17 16
				FY 2017-18	FY 2017-18	FY 2017-18
				Department's	Administrator's	Commission
Account	Expenditure	FY 2015-16	FY 2016-17	Requested	Recommended	Approved
Number	Description	Actual	Budget	Budget	Budget	Budget
	·	•			• •	
PERSONAL	SERVICES					
452 511100	REGULAR EMPLOYEES SALARIES	(3,653.86)	39,979.00	39,999.00	40,488.00	40,488.00
452 511101	REGULAR HOURLY EMPLOYEES	23,951.47	-	-	-	-
452 511110	PART-TIME SALARIES	19,706.50	-	-	-	-
452 511300	OVERTIME	-	-	-	-	-
452 511400	VACATION PAY	460.40	-	-	-	-
452 511600	HOLIDAY PAY	828.72	-	-	-	-
452 511700	LONGEVITY PAY	105.00	120.00	135.00	135.00	135.00
	TEMP AGENCY-PAYROLL	2,999.90	-	-	-	-
452 512100	GROUP INSURANCE	17,164.12	21,220.00	21,645.00	21,645.00	21,645.00
	FICA CONTRIBUTIONS	3,073.23	3,161.00	3,164.00	3,203.00	3,203.00
	RETIREMENT CONTRIBUTIONS	690.60	1,221.00	1,222.00	1,247.00	1,247.00
TOTAL PERS	ONAL SERVICES	65,326.08	65,701.00	66,165.00	66,718.00	66,718.00
PURCHASEI	D SERVICES		•		-	
PUNCHASE	D SERVICES					
452 522110	DISPOSAL	2,357.00	2,500.00	2,500.00	2,500.00	2,500.00
452 522201	R&M-SITE IMPROVEMENTS	78.47	5,000.00	5,000.00	5,000.00	5,000.00
452 522210	R&M-BUILDINGS	8,291.57	7,500.00	7,500.00	7,500.00	7,500.00
	R&M-MACHINERY	1,909.57	2,000.00	2,000.00	2,000.00	2,000.00
	R&M-VEHICLES	485.15	1,000.00	1,000.00	1,000.00	1,000.00
	RENTAL OF EQUIPMENT & VEHICLES	-	1,000.00	1,000.00	1,000.00	1,000.00
	COMMTELEPHONE	6,410.37	8,000.00	8,000.00	8,000.00	8,000.00
	ADVERTISING	-	500.00	500.00	500.00	500.00
	EDUCATION AND TRAINING	-	125.00	125.00	125.00	125.00
TOTAL PURC	HASED SERVICES	19,532.13	27,625.00	27,625.00	27,625.00	27,625.00
SUPPLIES						
	OFFICE SUPPLIES	91.17	500.00	500.00	500.00	500.00
	OPERATIONAL SUPPLIES	1,484.06	5,000.00	5,000.00	5,000.00	5,000.00
	JANITORIAL SUPPLIES	2,300.81	3,000.00	3,000.00	3,000.00	3,000.00
	WATER/SEWER	23,636.48	22,500.00	23,700.00	23,700.00	23,700.00
	ELECTRICITY	17,323.18	16,500.00	17,500.00	17,500.00	17,500.00
	BOTTLED GAS	284.02	1,200.00	1,000.00	1,000.00	1,000.00
	GASOLINE/DIESEL	3,410.88	7,500.00	7,000.00	7,000.00	7,000.00
	SMALL EQUIPMENT	9,423.52	2,500.00	2,500.00 1.000.00	2,500.00	2,500.00
452 531701 TOTAL SUPPI	UNIFORMS	311.65	1,000.00	,	1,000.00	1,000.00
TOTAL SUPPL	LIES	58,265.77	59,700.00	61,200.00	61,200.00	61,200.00
CAPITAL OU	JTLAY					
452 542100	C.OMACHINERY	-	-	-	-	
	C.OVEHICLES	-	-	-	-	-
TOTAL CAPIT		-	-	-	-	-

143,123.98

153,026.00

154,990.00

155,543.00

155,543.00



Community Center - Sonoraville Recreation Complex



Ball Fields - Sonoraville Recreation Complex



DEPARTMENT PROFILE

The Parks & Recreation Department was formed in April 2000 to serve the recreation needs of the citizens in the unincorporated area of the county and the cities of Resaca, Ranger, Fairmount, and Plainville. The City of Calhoun has its own recreation program. This department is responsible for organizing various leisure activities for those citizens including youth football, youth flag football, youth cheerleading, youth soccer, youth baseball, youth basketball, men's and women's basketball, T-ball, girls fast pitch softball, various fitness programs, summer day camps, and after school programs. In addition, this department is also responsible for managing Salacoa Creek Park and the 75 acre Sonoraville Recreation Complex. Since the Sonoraville Recreation Complex is the county's only recreational facility under county ownership, the department must use and maintain numerous noncounty owned facilities, including the Redbud Elementary School's gym, two ball fields, and football field, Resaca's two ball fields, and Plainville's three ball fields and gym.

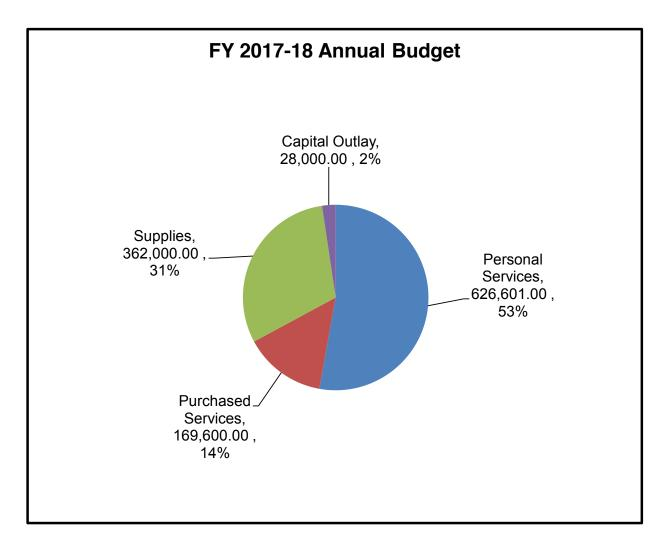
STAFFING PLAN

Position Title	FY 2015-16	FY 2016-17	FY 2017-18
Parks & Recreation Director	1	1	1
Assistant Director/Athletic Coordinator	1	1	1
Assistant Athletic Coordinator	1	1	1
Park Coordinator	1	1	1
Grounds Maintenance Worker	3	3	3
Secretary	1	1	1
Housekeeper	-	ı	-
Night Supervisor & Maintenance (Part-time)	4	4	4
TOTAL POSITIONS	12	12	12

FY 2017-18 BUDGET HIGHLIGHTS

 Total capital outlay decreased due to ARC Trails Master Plan grant not budgeted in the current fiscal year - \$50,000.

			FY 2017-18	FY 2017-18	
			Administrator's	Commission	% Change
Expenditure	FY 2015-16	FY 2016-17	Recommended	Approved	From
Description	Actual	Budget	Budget	Budget	FY 2016-17
Personal Services	505,755.70	617,692.00	626,601.00	626,601.00	1.44%
Purchased Services	131,982.97	172,200.00	169,600.00	169,600.00	-1.51%
Supplies	251,553.49	362,000.00	362,000.00	362,000.00	0.00%
Capital Outlay	28,470.00	83,000.00	28,000.00	28,000.00	-66.27%
TOTAL EXPENDITURES	917,762.16	1,234,892.00	1,186,201.00	1,186,201.00	-3.94%



				FY 2017-18	FY 2017-18	FY 2017-18
				Department's	Administrator's	Commission
Account	Expenditure	FY 2015-16	FY 2016-17	Requested	Recommended	Approved
Number	Description	Actual	Budget	Budget	Budget	Budget

PERSONAL SERVICES

454	511100 REGULAR EMPLOYEES SALARIES	233,044.37	433,968.00	433,343.00	439,550.00	439,550.00
454	511110 PART-TIME SALARIES	4,884.60	-	-	-	-
454	511300 OVERTIME	450.79	10,200.00	10,000.00	10,200.00	10,200.00
454	511400 VACATION PAY	9,935.95	-	-	-	-
454	511500 SICK PAY	4,469.40	-	-	-	-
454	511600 HOLIDAY PAY	9,784.68	-	-	-	-
454	511700 LONGEVITY PAY	885.00	1,050.00	1,170.00	1,170.00	1,170.00
454	511810 TEMP AGENCY-PAYROLL	8,383.80	-	-	-	ī
454	511900 OTHER PAY	101,716.25	=	=	-	-
454	512100 GROUP INSURANCE	94,805.50	124,447.00	126,936.00	126,936.00	126,936.00
454	512200 FICA CONTRIBUTIONS	27,931.51	35,052.00	34,998.00	35,508.00	35,508.00
454	512400 RETIREMENT CONTRIBUTIONS	9,463.85	12,975.00	12,978.00	13,237.00	13,237.00
TOTA	AL PERSONAL SERVICES	505,755.70	617,692.00	619,425.00	626,601.00	626,601.00

PURCHASED SERVICES

454	522110	DISPOSAL	5,318.00	6,000.00	6,000.00	6,000.00	6,000.00
454	522140	LAWN CARE	23,613.84	30,000.00	30,000.00	30,000.00	30,000.00
454	522150	OFFICIATING	1,650.00	1,000.00	1,000.00	1,000.00	1,000.00
454	522201	R&M-SITE IMPROVEMENTS	23,938.97	29,000.00	27,500.00	27,500.00	27,500.00
454	522210	R&M-BUILDINGS	32,377.01	35,800.00	35,000.00	35,000.00	35,000.00
454	522230	R&M-MACHINERY	5,223.35	12,000.00	12,000.00	12,000.00	12,000.00
454	522250	R&M-VEHICLES	3,702.39	6,000.00	6,000.00	6,000.00	6,000.00
454	522320	RENTAL OF EQUIPMENT & VEHICLES	3,981.68	5,500.00	5,500.00	5,500.00	5,500.00
454	523201	COMMTELEPHONE	14,906.14	16,200.00	16,200.00	16,200.00	16,200.00
454	523220	COMMPOSTAGE	63.96	500.00	400.00	400.00	400.00
454	523300	ADVERTISING	1,288.75	5,000.00	5,000.00	5,000.00	5,000.00
454	523500	TRAVEL	1,492.27	5,000.00	5,000.00	5,000.00	5,000.00
454	523570	HIGHWAY IMPACT FEES	-	200.00	-	-	-
454	523601	DUES	1,433.28	6,000.00	6,000.00	6,000.00	6,000.00
454	523635	ENTRY FEES	7,500.00	7,500.00	7,500.00	7,500.00	7,500.00
454		BANK TRANSACTION FEES	3,668.33	4,500.00	4,500.00	4,500.00	4,500.00
454	523700	EDUCATION AND TRAINING	1,825.00	2,000.00	2,000.00	2,000.00	2,000.00
TOTA	L PURC	HASED SERVICES	131,982.97	172,200.00	169,600.00	169,600.00	169,600.00

TOTAL PARKS & RECREATION DEPARTMENT

				FY 2017-18	FY 2017-18	FY 2017-18
				Department's	Administrator's	Commission
Account	Expenditure	FY 2015-16	FY 2016-17	Requested	Recommended	Approved
Number	Description	Actual	Budget	•	Budget	• •
Number	Description	Actual	buuget	Budget	buugei	Budget
011001150						
SUPPLIES						
	OFFICE SUPPLIES	1,412.44	5,000.00	5,000.00	5,000.00	5,000.00
	OPERATIONAL SUPPLIES	21,793.85	25,000.00	25,000.00	25,000.00	25,000.00
	JANITORIAL SUPPLIES	7,597.07	15,000.00	15,000.00	15,000.00	15,000.00
	WATER/SEWER	10,176.07	16,000.00	16,000.00	16,000.00	16,000.00
	NATURAL GAS	3,102.92	11,000.00	11,000.00	11,000.00	11,000.00
454 531230	ELECTRICITY	112,725.38	133,000.00	133,000.00	133,000.00	133,000.00
454 531270	GASOLINE/DIESEL	5,523.45	11,000.00	11,000.00	11,000.00	11,000.00
454 531500	SUPPLIES/INV PURCH FOR RESALE	16,624.32	33,000.00	33,000.00	33,000.00	33,000.00
454 531600	SMALL EQUIPMENT	13,811.56	30,000.00	30,000.00	30,000.00	30,000.00
454 531610	SPORTS EQUIPMENT	23,382.44	31,000.00	31,000.00	31,000.00	31,000.00
454 531701	UNIFORMS	35,403.99	52,000.00	52,000.00	52,000.00	52,000.00
TOTAL SUPPL	LIES	251,553.49	362,000.00	362,000.00	362,000.00	362,000.00
		•			•	
CAPITAL OL	ITI AY					
0,11,11,12,00						
151 511000	O O OUTS HARROWS MENTS	00.470.00		1		
	C.OSITE IMPROVEMENTS	28,470.00	-	-	-	-
	ARC-TRAILS MASTER PLAN	-	50,000.00	-	-	-
	C.OVEHICLES	-	33,000.00	28,000.00	28,000.00	28,000.00
TOTAL CAPIT	AL OUTLAY	28,470.00	83,000.00	28,000.00	28,000.00	28,000.00

917,762.16

1,234,892.00

1,179,025.00

1,186,201.00 1,186,201.00

DEPARTMENT PROFILE

The Geographic Information System (GIS) Office, under the direction of the Information Technology Director, is responsible for the creation, implementation, and maintenance of the county's geographic information system. This office integrates hardware, software, and collected data for capturing, managing, analyzing, and displaying all forms of geographically referenced information that can be easily viewed in printed and computerized forms. This information enhances the efficiency and timeliness of information and decision making. This office also maintains property parcel information, provides digital files, and prints informative maps for all county departments and the general public.

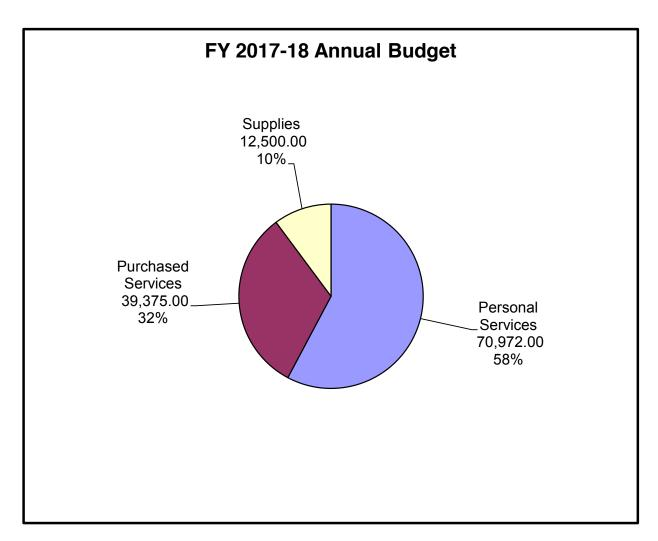
STAFFING PLAN

Position Title	FY 2015-16	FY 2016-17	FY 2017-18
GIS Manager	1	1	1
TOTAL POSITIONS	1	1	1

FY 2017-18 BUDGET HIGHLIGHTS

 Licensing expenditure increased to renew the annual ESRI and Trimble license -\$5,000.

			FY 2017-18	FY 2017-18	
			Administrator's	Commission	% Change
Expenditure	FY 2015-16	FY 2016-17	Recommended	Approved	From
Description	Actual	Budget	Budget	Budget	FY 2016-17
Personal Services	65,144.08	69,570.00	70,972.00	70,972.00	2.02%
Purchased Services	36,251.41	33,375.00	39,375.00	39,375.00	17.98%
Supplies	5,275.83	12,500.00	12,500.00	12,500.00	0.00%
Capital Outlay	-	ı	-	-	-
TOTAL EXPENDITURES	106,671.32	115,445.00	122,847.00	122,847.00	6.41%



TOTAL GEOGRAPHIC INFORMATION SYSTEM OFFICE

				FY 2017-18	FY 2017-18	FY 2017-18
				Department's	Administrator's	Commission
Account	Expenditure	FY 2015-16	FY 2016-17	Requested	Recommended	Approved
Number	Description	Actual	Budget	Budget	Budget	Budget
Number	Везеприоп	Actual	Daaget	Dauget	Duaget	Daaget
PERSONAL	SERVICES					
458 511100	REG SALARY	38,316.63	42,580.00	42,580.00	43,429.00	43,429.00
	VACATION PAY	2,111.93	-	-	-	-
	SICK PAY	320.29	-	-	-	-
	HOLIDAY PAY	1,601.48	-	-	-	1
	LONGEVITY	195.00	210.00	225.00	225.00	225.00
	OTHER PAY	-	-	-	-	-
	GROUP INSURANCE	17,164.12	21,220.00	21,645.00	21,645.00	21,645.00
	FICA CONTRIBUTIONS	3,272.74	3,436.00	3,437.00	3,506.00	3,506.00
	RETIREMENT CONTRIBUTIONS	2,161.89	2,124.00	2,124.00	2,167.00	2,167.00
TOTAL PERSO	ONAL SERVICES	65,144.08	69,570.00	70,011.00	70,972.00	70,972.00
	D SERVICES					
	CONSULTING	700.00	10,000.00	10,000.00	10,000.00	10,000.00
	R&M-MACHINERY	-	-	-	-	-
	R&M-VEHICLES	-	500.00	500.00	500.00	500.00
	RENTAL OF EQUIPMENT & VEHICLES	3,624.00	4,000.00	5,000.00	5,000.00	5,000.00
	COMMTELEPHONE	494.41	1,000.00	1,000.00	1,000.00	1,000.00
	COMMPOSTAGE	-	75.00	75.00	75.00	75.00
	ADVERTISING	-	50.00	50.00	50.00	50.00
	TRAVEL	-	500.00	500.00	500.00	500.00
458 523601		37.00	250.00	250.00	250.00	250.00
	EDUCATION AND TRAINING	1,695.00	2,000.00	2,000.00	2,000.00	2,000.00
	LICENSES	13,927.00	15,000.00	20,000.00	20,000.00	20,000.00
	CONTRACT LABOR-FLYOVER	15,774.00	-	150,000.00		-
TOTAL PURC	HASED SERVICES	36,251.41	33,375.00	189,375.00	39,375.00	39,375.00
SUPPLIES						
	OFFICE SUPPLIES	1,106.99	2,500.00	2,500.00	2,500.00	2,500.00
	OPERATIONAL SUPPLIES	-	-	-	-	-
	SMALL EQUIPMENT	4,168.84	10,000.00	10,000.00	10,000.00	10,000.00
TOTAL SUPPI	LIES	5,275.83	12,500.00	12,500.00	12,500.00	12,500.00
CAPITAL OU	UTLAY					
		-	-	-	-	-
TOTAL CAPIT	AL OUTLAY	-	-	-	-	

106,671.32

115,445.00

271,886.00

122,847.00

122,847.00



Voluntary Action Center Improvements



Calhoun / Gordon County Airport - Tom B. David Field



AGENCY PROFILES

The Board of County Commissioners funds nineteen outside agencies that are outside the structure of Gordon County government operations. The outside agencies are:

Gordon County Health Department (5110)

This agency, under the direction of a local Board of Health, determines the county's health needs and develops programs to meet those needs. This agency administers numerous community health related programs such as health screenings, health services, WIC program, and special health programs for children and infants. In addition, this department has an environmental health unit that reviews plans and inspects tourist accommodations, inspects cleanliness of restaurants, reviews plans and inspects public swimming pools, evaluates and protects private water wells, issues septic tank permits, performs rabies control activities, investigates health and disease related issues, and performs various public education activities. The county provides this agency with a county-owned building and an annual supplement.

School Nurse Program (5152)

This program provides funds toward the expenses of school nurses in both the Calhoun City School System and the Gordon County School System.

Gordon Hospital Ambulance Service (5171)

This service, contracted out to Gordon Hospital, provides the county with emergency medical transportation services. The county provides this service with an annual supplement and a fuel subsidy.

Georgia State Patrol (5175)

The county pays this state agency's cell phone service to support its operation in the county.

Coosa Valley Regional Services and Development Corporation (5510)

This private non-profit organization, on contract with the Northwest Georgia Regional Commission that is the local Area Agency on Aging, provides the Meals on Wheels Program (nutritional programs and home delivered meals) for elderly citizens in a ten county area including Gordon County. The county provides this agency with an annual supplement that is directly allocated toward the provision of meals.

Department of Family and Children Services (5446)

This agency, under the direction of the Georgia Department of Human Services Region-3, provides and administers all welfare and public assistance functions within the county including such programs as assistance to needy families, food stamps and Medicaid. The county provides this agency with a county-owned building and an annual supplement.

AGENCY PROFILES

City of Calhoun Recreation Department (6110)

This city department provides a full range of recreation programming to all citizens of the county. Under the HB 489 Service Delivery Strategy agreement executed by the county and all five cities within the county on August 6, 2002 and updated during June 2009, the City of Calhoun Recreation Department originally received \$275,000 per year plus a 3% annual increase each year of county General Funds in addition to their SPLOST funding.

Calhoun/Gordon County Arts Council (6130-572019)

This non-profit 501(c) (3) organization, under the direction of an independent Board of Directors, is comprised of five divisions: Arts in Education, Community Chorus, Little Theater, Roland Hayes Museum, Music Guild, and the Visual Arts Guild. This organization offers culturally diverse programming in music, dance, theater, and visual art exhibitions. The county provides this organization with an annual supplement.

Northwest Georgia Regional Fair Association (6130-572031)

This private association, under the direction of a local Board of Directors, organizes and manages the community's annual fair and other special events including the July 4th event, Christmas Parade, and the Springfest event. The county provides this association with funding for the annual July 4th event and fairground improvements.

Calhoun/Gordon County Library (6510)

This agency, under the direction of the Northwest Georgia Regional Library System, which serves Gordon, Whitfield, and Murray Counties and headquartered in Dalton, is responsible for operating and managing the Local Gordon County library branch. This library branch has a collection of books, videos, newspapers, magazines, genealogy materials and computers. The library's operation is funded by the county (65%) and the City of Calhoun (35%). The county provides this agency with an annual supplement and the state provides funding for the purchase of additional library materials.

Georgia Forestry Commission (7140)

The county pays this state agency \$10,500 per year based on a formula of \$0.10 for 104,999 acres in order to participate in the forest wildfire protection program.

Georgia Dept. of Natural Resources-Wildlife Resources Division (7160)

The county pays this state agency's cell phone service to support its operations in the county.

AGENCY PROFILES

Development Authority of Gordon County (7520)

This authority promotes trade, commerce, industry, and employment opportunities within Gordon County and promotes and develops the 200 acre industrial park located on McDaniel Station Road and the industrial park located on U.S. 41 South. The county provides this authority with an annual supplement to pay debt service on a recently acquired industrial property. This property was acquired by the Development Authority through a bank loan guaranteed by the Gordon County government.

Calhoun/Gordon County Airport Authority (7560)

This five member authority has the responsibility of operating and managing the Calhoun/Gordon County airport, also known as Tom B. David Field. This Level III general aviation airport has 250 acres, a 6,000 foot long and 100 foot wide lighted asphalt runway, modern terminal and fuel system, 71 T-hangers, 9 corporate hangers, numerous tie-downs, sells aviation fuel, and leases hangers for revenue. The airports operation is funded by the county (50%) and the City of Calhoun (50%). The county provides this authority with an annual supplement.

Voluntary Action Center (7636-572007)

This agency, under the direction of an independent Board of Directors, offers many programs to citizens in need including: (1) Emergency Assistance Program – that offers a food pantry, clothing, household items, rent assistance, and utility bill assistance, (2) Thrift Shop – has economically priced used clothing, furniture, and other items donated by the public at reduced rates, (3) Disaster Closet for Burn-out and Tornado Victims – bedding, furniture, dishes, pans, towels, silverware, clothing, and temporary shelter costs, (4) Prescription Assistance – working with local medical and pharmaceutical personnel to meet the prescription needs of those who qualify, and (5) Special Holiday Assistance – referrals for Thanksgiving Food Baskets, Empty Stocking Fund, and Family and Teenage Holiday Adoptions. The county provides this agency with an annual supplement.

Prevent Child Abuse Gordon County, Inc. (7636-572009)

This organization, also known as Family Resource Center of Gordon County, is under the direction of an independent Board of Directors, serves as a child abuse prevention agency and offers six major programs: (1) Active Parenting Program, a group parenting class conducted five times per year, (2) First Steps Program, is a parent support, information, and referral program for parents with newborns and children to age 5, (3) Parents as Teachers Program, a voluntary home visitation program for children 0-3 and their families, (4) Family Ties, a program for caregivers caring for the children of relatives that offers information on topics important to relative caregivers (5) Nurturing Fathers, a group parenting class conducted five times per year, open only to men, and (6) the Gordon County Child Advocacy Center provides a child-friendly environment to assist families by providing advocacy services and forensic interviews when there are allegations of abuse.

AGENCY PROFILES

Winners Club (7636-572012)

This private, non-profit organization, under the direction of a local Board of Directors, provides recreation and mentoring programs and community service programs to at-risk children with disabilities. The County provides this organization with an annual supplement.

George Chambers Resource Center (7636-572025)

This private non-profit agency, under the direction of a local Board of Directors, contracts with the Georgia Department of Behavioral Health & Developmental Disabilities to provide various services to individuals with developmental disabilities. These services include community access, community living supports, supported employment, transportation, and respite. This agency also contracts with the Georgia Department of Labor, Vocational Rehabilitation Services to assist individuals to secure employment. Lastly, this agency also contracts with the Georgia Department of Human Services, Division of Aging to assist the aging and disabled populations to remain in their homes and provides personal supports and skilled nursing. The county provides this agency with a county-owned facility and an annual supplement for fuel for their vans.

5311 Transportation Program (901)

This federally funded public transportation program, contracted out by the county and operated by North Georgia Community Action, Inc., provides a variety of transportation services to Gordon County citizens with its three buses including curb-to-curb, shared ride, route deviation, demandresponse, and charter transportation services. Out of county transportation is provided on a case-by-case basis. The regular hours of service are Monday through Friday 8:30 a.m. to 5:00 p.m. and charter service is provided after regular operating hours on weekdays and on weekends. The county provides this program with an annual supplement, fuel, and a dispatching office at the Gordon County Social Service building.

FY 2017-18 BUDGETS HIGHLIGHTS

- Calhoun/Gordon County Library expenditure increased due to county cost share of increased state benefits - \$11,271.
- Calhoun Recreation budget expenditure increased in accordance with a contract with the City of Calhoun - \$12,479.
- 5311 Transportation Program budget expenditure increased due to replacement of 3 vans which requires a 10% county cost share \$126,732.
- Calhoun/ Gordon County Airport Authority budget expenditure increased due to a one time allocation for the Corporate Hanger Project - \$150,000.

			FY 2017-18	FY 2017-18	FY 2017-18	
			Department's	Administrator's	Commission	% Change
Agency	FY 2015-16	FY 2016-17	Requested	Recommended	Approved	From
Description	Actual	Budget	Budget	Budget	Budget	FY 2016-17
Health Department	404,976.92	405,262.00	405,262.00	405,262.00	405,262.00	0.00%
School Nurse Program	68,250.00	68,250.00	84,175.00	68,250.00	68,250.00	0.00%
Ambulance Service	313,999.99	314,000.00	314,000.00	314,000.00	314,000.00	0.00%
Georgia State Patrol	9,029.76	1,000.00	ı	-	-	-100.00%
Meals on Wheels	3,276.00	3,276.00	3,276.00	3,276.00	3,276.00	0.00%
DFACS	44,563.00	44,563.00	50,413.00	44,563.00	44,563.00	0.00%
Calhoun Recreation	403,844.00	415,960.00	428,439.00	428,439.00	428,439.00	3.00%
Arts Council	4,550.00	4,550.00	4,550.00	4,550.00	4,550.00	0.00%
Fair Association	4,550.00	4,550.00	4,550.00	4,550.00	4,550.00	0.00%
Library	223,819.59	239,037.00	250,308.00	250,308.00	250,308.00	4.72%
Georgia Forestry Commission	10,500.00	10,500.00	10,500.00	10,500.00	10,500.00	0.00%
DNR-Law Enforcement Div	357.65	1,200.00	500.00	500.00	500.00	-58.33%
GC Development Authority	110,000.00	110,000.00	110,000.00	110,000.00	110,000.00	0.00%
Airport Authority	148,781.00	148,781.00	298,781.00	298,781.00	298,781.00	100.82%
VAC	9,919.00	9,919.00	9,919.00	9,919.00	9,919.00	0.00%
Prevent Child Abuse GC, Inc.	5,000.00	5,000.00	5,000.00	5,000.00	5,000.00	0.00%
Winners Club	4,550.00	4,550.00	5,000.00	4,550.00	4,550.00	0.00%
G. Chambers Resource Ctr.	8,908.00	8,908.00	8,908.00	8,908.00	8,908.00	0.00%
5311 Transportation Program	149,465.38	201,111.00	327,843.00	327,843.00	327,843.00	63.02%
TOTAL EXPENDITURES	1,928,340.29	2,000,417.00	2,321,424.00	2,299,199.00	2,299,199.00	14.94%



Library Expansion





SPECIAL REVENUE FUNDS

Special Revenue Funds are used to account for all financial resources that are legally or administratively restricted for special purposes. The county has eight Special Revenue Funds: Supplemental Juvenile Services Fund, Drug Abuse Treatment & Education Fund, Victim-Witness Assistance Fund, Fire Fund, Jail Maintenance & Construction Fund, Condemnation Fund, E-911 Fund, and the Hotel/Motel Tax Fund.

<u>Supplemental Juvenile Services Fund (201)</u> – this fund is used to account for the supervision fees collected by the county's juvenile court to care for juveniles that are in the court's care. These funds are legally restricted for housing, educational, counseling, mediation, transportation, restitution, and work experience expenses.

<u>Drug Abuse Treatment & Education Fund (202)</u> – this fund, under the direction of the elected Superior Court judges, is used to account for an additional 5% penalty placed on certain drug related fines. These funds are legally restricted to be used for the purpose of providing drug abuse treatment and education programs.

<u>Victim-Witness Assistance Fund (203)</u> – this fund, under the direction of the elected District Attorney, is used to account for an additional 5% penalty placed on all fines collected in the county courts. These funds are legally restricted to be used to assist crime victims in understanding and dealing with the criminal justice system as it relates to the crimes committed against them.

<u>Fire Fund (207)</u> – this fund is used to account for revenues, specifically the insurance premium tax, that is restricted for providing fire protection to the entire county.



SPECIAL REVENUE FUNDS

Special Revenue Funds are used to account for all financial resources that are legally or administratively restricted for special purposes. The county has eight Special Revenue Funds: Supplemental Juvenile Services Fund, Drug Abuse Treatment & Education Fund, Victim-Witness Assistance Fund, Fire Fund, Jail Maintenance & Construction Fund, Condemnation Fund, E-911 Fund, and the Hotel/Motel Tax Fund.

Jail Maintenance & Construction Fund (208) – this fund is used to account for an additional 10% penalty placed on all criminal and traffic cases and cases involving violations of county ordinances collected in the county courts. These funds are legally restricted to be used for the purpose of constructing, operating, and staffing county jails.

<u>Condemnation Fund (210)</u> – this fund, under the direction of the elected Sheriff, is used to account for revenues generated from confiscated items. These funds are legally restricted for operations and maintenance of law enforcement activities.

E-911 Fund (215) – this fund is used to account for the proceeds of a monthly \$1.50 surcharge placed on all county residents' wired telephone bills, a monthly \$1.50 surcharge placed on all county residents' wireless telephone bills (Phase I and II), and a monthly \$1.50 surcharge placed on all VOIP telephone bills to fund the county-wide emergency services telephone system.

Hotel/Motel Tax Fund (275) – this fund is used to account for the proceeds of the 8% hotel/motel tax that funds the Development Authority of Gordon County (2%) and the Chamber of Commerce (6%).

FUND PROFILE

This fund is used to account for the supervision fees collected by the county's Juvenile Court to care for juveniles that are in the court's care. These funds are legally restricted for housing, educational, counseling, mediation, transportation, restitution, and work experience expenses.

STAFFING PLAN

Position Title	FY 2015-16	FY 2016-17	FY 2017-18
No positions in this fund	ı	•	ı
TOTAL POSITIONS	•	-	•

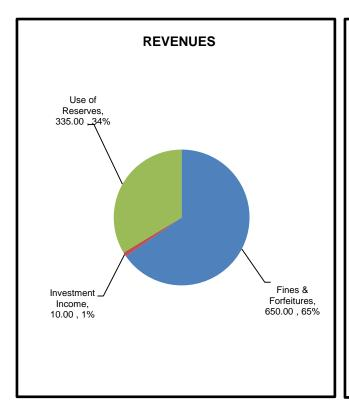
FY 2017-18 BUDGET HIGHLIGHTS


No significant change from the previous fiscal year budget.

SUMMARY OF REVENUES

			FY 2017-18	FY 2017-18	
			Administrator's	Commission	% Change
Revenue	FY 2015-16	FY 2016-17	Recommended	Approved	From
Description	Actual	Budget	Budget	Budget	FY 2016-17
Fines & Forfeitures	504.00	750.00	650.00	650.00	-13.33%
Investment Income	13.21	6.00	10.00	10.00	66.67%
Use of Reserves	-	239.00	335.00	335.00	
TOTAL REVENUES	517.21	995.00	995.00	995.00	0.00%

			FY 2017-18	FY 2017-18	
			Administrator's	Commission	% Change
Expenditure	FY 2015-16	FY 2016-17	Recommended	Approved	From
Description	Actual	Budget	Budget	Budget	FY 2016-17
Personal Services	-	995.00	995.00	995.00	0.00%
Purchased Services	1.43	-	-	-	-
Supplies	-	-	-	-	-
TOTAL EXPENDITURES	1.43	995.00	995.00	995.00	0.00%





REVENUES

201 531700 OTHER SUPPLIES
TOTAL SUPPLIES

TOTAL EXPENDITURES

Account Number	Revenue Description	FY 2015-16 Actual	FY 2016-17 Budget	FY 2017-18 Department's Requested Budget	FY 2017-18 Administrator's Recommended Budget	FY 2017-18 Commission Approved Budget
FINES & FORFEI	TURES					
201 351150 JUVE		504.00 504.00	750.00 750.00	650.00 650.00	650.00 650.00	650.00 650.00
INVESTMENT INC	COME					
201 361000 INTE	EREST REVENUES	13.21	6.00	10.00	10.00	10.00
USE OF RESERV		13.21	6.00	10.00	10.00	10.00
USE TOTAL USE OF RE	OF RESERVES	-	239.00	335.00	335.00	335.00
TOTAL USE OF RE	SERVES	-	239.00	335.00	335.00	335.00
TOTAL REVENUES	3	517.21	995.00	995.00	995.00	995.00
EXPENDITURE Account Number		517.21 FY 2015-16 Actual	995.00 FY 2016-17 Budget	FY 2017-18 Department's Requested Budget	FY 2017-18 Administrator's Recommended Budget	FY 2017-18 Commission Approved Budget
EXPENDITURE Account	Expenditure Description	FY 2015-16	FY 2016-17	FY 2017-18 Department's Requested	FY 2017-18 Administrator's Recommended	FY 2017-18 Commission Approved
Account Number PERSONAL SER 201 511100 REG	Expenditure Description VICES BULAR EMPLOYEES SALARIES	FY 2015-16 Actual	FY 2016-17	FY 2017-18 Department's Requested	FY 2017-18 Administrator's Recommended	FY 2017-18 Commission Approved Budget
Account Number PERSONAL SER 201 511100 REG 201 511900 OTH 201 512200 FICA	Expenditure Description VICES BULAR EMPLOYEES SALARIES BER PAY A CONTRIBUTIONS	FY 2015-16 Actual	FY 2016-17 Budget	FY 2017-18 Department's Requested Budget	FY 2017-18 Administrator's Recommended Budget	FY 2017-18 Commission Approved Budget
Account Number PERSONAL SER 201 511100 REG 201 511900 OTH	Expenditure Description VICES BULAR EMPLOYEES SALARIES BER PAY A CONTRIBUTIONS	FY 2015-16 Actual - -	FY 2016-17 Budget 923.00	FY 2017-18 Department's Requested Budget	FY 2017-18 Administrator's Recommended Budget	FY 2017-18 Commission Approved Budget
Account Number PERSONAL SER 201 511100 REG 201 511900 OTH 201 512200 FICA	Expenditure Description VICES SULAR EMPLOYEES SALARIES EER PAY A CONTRIBUTIONS . SERVICES	FY 2015-16 Actual - -	FY 2016-17 Budget 923.00 - 72.00	FY 2017-18 Department's Requested Budget 923.00 - 72.00	FY 2017-18 Administrator's Recommended Budget	FY 2017-18 Commission Approved Budget
Account Number PERSONAL SERVE 201 511100 REG 201 511900 OTH 201 512200 FICA TOTAL PERSONAL PURCHASED SERVE	Expenditure Description VICES BULAR EMPLOYEES SALARIES BER PAY A CONTRIBUTIONS SERVICES RVICES K TRANSACTION FEES	FY 2015-16 Actual - -	FY 2016-17 Budget 923.00 - 72.00	FY 2017-18 Department's Requested Budget 923.00 - 72.00	FY 2017-18 Administrator's Recommended Budget	Commission Approved

1.43

995.00

995.00

995.00

995.00



FUND PROFILE

This fund, under the direction of the elected Superior Court judges, is used to account for an additional 5% penalty placed on certain drug related fines. These funds are legally restricted to be used for the purpose of providing drug abuse treatment and education programs.

STAFFING PLAN

Position Title	FY 2015-16	FY 2016-17	FY 2017-18
No positions in this fund	ı	ı	-
TOTAL POSITIONS	•	•	-

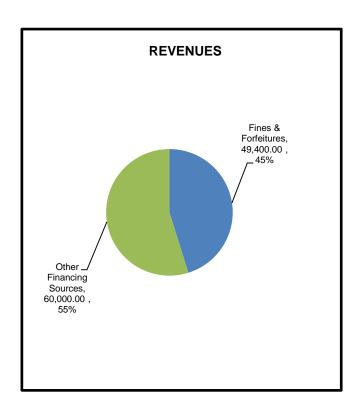
FY 2017-18 BUDGET HIGHLIGHTS

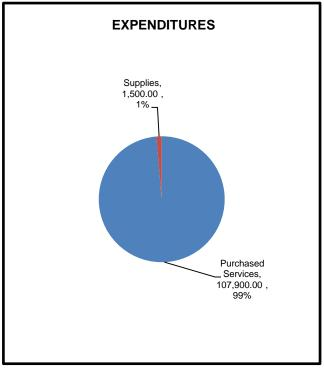
- Reduced the transfer of funds from the General Fund to the Drug Abuse Treatment & Education Fund requested by the Superior Court judges to replace shortfalls which resulted from a declining fund balance observed during previous years. This request was reduced \$42,100 - \$60,000.
- Reduced counseling expenditures due to the reduction of transfer of funds from the General Fund - \$42,100.

SUMMARY OF REVENUES

			FY 2017-18	FY 2017-18	
			Administrator's	Commission	% Change
Revenue	FY 2015-16	FY 2016-17	Recommended	Approved	From
Description	Actual	Budget	Budget	Budget	FY 2016-17
Intergovernmental	-	-	-	-	-
Fines & Forfeitures	60,382.38	78,500.00	49,400.00	49,400.00	-37.07%
Investment Income	294.46	200.00	-	-	-100.00%
Other Financing Sources	-	-	60,000.00	60,000.00	-
Use of Reserves	38,809.36	72,855.00	-	-	-100.00%
TOTAL REVENUES	99,486.20	151,555.00	109,400.00	109,400.00	-27.81%

			FY 2017-18 FY 2017-1		
			Administrator's	Commission	% Change
Expenditure	FY 2015-16	FY 2016-17	Recommended	Approved	From
Description	Actual	Budget	Budget Budget		FY 2016-17
Purchased Services	99,486.20	150,055.00	107,900.00	107,900.00	-28.09%
Supplies	-	1,500.00	1,500.00	1,500.00	0.00%
TOTAL EXPENDITURES	99,486.20	151,555.00	109,400.00	109,400.00	-27.81%





REVENUES

				FY 2017-18	FY 2017-18	FY 2017-18
				Department's	Administrator's	Commission
Account	Revenue	FY 2015-16	FY 2016-17	Requested	Recommended	Approved
Number	Description	Actual	Budget	Budget	Budget	Budget
INTERGOVERN	IMENTAL					
202 334330 V/	ARIOUS GRANTS	-	-	-	-	-
TOTAL INTERGO	OVERNMENTAL	-	-	-	-	-
FINES & FORF	EITURES					
	RUG ABUSE TREATMT-SUPERIOR C	30,625.68	35,000.00	29,400.00	29,400.00	29,400.00
	RUG ABUSE TRTMT-CITY CALHOUN	9,421.48	15,000.00	4,900.00	4,900.00	4,900.00
	RUG ABUSE TRTMT- PROBATE CT	17,593.67	25,000.00	14,900.00	14,900.00	14,900.00
	RUG ABUSE TRTMT-RESACA	2,035.65	2,000.00	-	-	-
202 351947 DI	RUG ABUSE TRTMT-FAIRMOUNT	705.90 60,382.38	1,500.00 78,500.00	200.00 49,400.00	200.00 49,400.00	200.00 49,400.00
TOTAL FINES & I	FORFEITURES	00,362.36	76,500.00	49,400.00	49,400.00	49,400.00
INVESTMENT I	NCOME					
	ITEREST REVENUES	294.46	200.00	-	-	-
TOTAL INVESTM	ENT INCOME	294.46	200.00	-	-	-
OTHER FINANC	CING SOURCES					
	PERATING TRANSFER IN-GEN FUND	-	-	102,100.00	60,000.00	60,000.00
TOTAL OTHER F	INANCING SOURCES	-	-	102,100.00	60,000.00	60,000.00
USE OF RESEF	RVES					
	SE OF RESERVES	38,809.36	72,855.00	-	-	-
TOTAL USE OF F	RESERVES	38,809.36	72,855.00	-	-	-
TOTAL REVENUE	ES	99,486.20	151,555.00	151,500.00	109,400.00	109,400.00
EXPENDITU	RES					
				FY 2017-18	FY 2017-18	FY 2017-18
				Department's	Administrator's	Commission
Account	Expenditure	FY 2015-16	FY 2016-17	Requested	Recommended	Approved
Number	Description	Actual	Budget	Budget	Budget	Budget
PURCHASED S	SERVICES					
	OUNSELING	99,453.08	150,000.00	150,000.00	107,900.00	107,900.00
	ANK TRANSACTION FEES	33.12	55.00	450 000 00	-	-
SUPPLIES	SED SERVICES	99,486.20	150,055.00	150,000.00	107,900.00	107,900.00
	PERATIONAL SUPPLIES	-	1,500.00	1,500.00	1,500.00	1,500.00
TOTAL SUPPLIES	S	-	1,500.00	1,500.00	1,500.00	1,500.00
TOTAL EXPENDI	TURES	99,486.20	151,555.00	151,500.00	109,400.00	109,400.00



FUND PROFILE

This fund, under the direction of the elected District Attorney, is used to account for an additional 5% penalty placed on all fines collected in the county courts. These funds are legally restricted to be used to assist crime victims in understanding and dealing with the criminal justice system as it relates to the crimes committed against them.

STAFFING PLAN

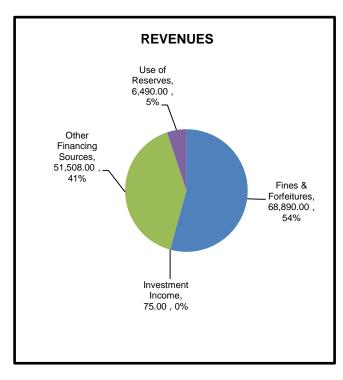
Position Title	FY 2015-16	FY 2016-17	FY 2017-18
Victim Advocate	2	2	2
Victim Advocate Director (Part-time)	1	1	1
TOTAL POSITIONS	3	3	3

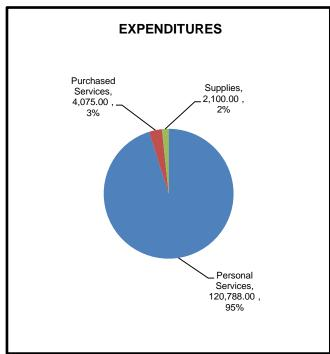
FY 2017-18 BUDGET HIGHLIGHTS

 Increased the transfer of funds from the General Fund to the Victim-Witness Assistance Fund as requested by the District Attorney to replace the shortfalls which resulted from a declining fund balance during the previous years -\$51,508.

			FY 2017-18	FY 2017-18	
			Administrator's	Commission	% Change
Revenue	FY 2015-16	FY 2016-17	Recommended	Approved	From
Description	Actual	Budget	Budget	Budget	FY 2016-17
Fines & Forfeitures	73,292.31	67,850.00	68,890.00	68,890.00	1.53%
Investment Income	183.86	125.00	75.00	75.00	-40.00%
Other Financing Sources	-	-	51,508.00	51,508.00	-
Use of Reserves	24,970.20	54,664.00	6,490.00	6,490.00	-88.13%
TOTAL REVENUES	98,446.37	122,639.00	126,963.00	126,963.00	3.53%

			FY 2017-18	FY 2017-18	
			Administrator's	Commission	% Change
Expenditure	FY 2015-16	FY 2016-17	Recommended	Approved	From
Description	Actual	Budget	Budget	Budget	FY 2016-17
Personal Services	93,495.38	118,364.00	120,788.00	120,788.00	2.05%
Purchased Services	1,684.50	2,175.00	4,075.00	4,075.00	87.36%
Supplies	3,266.49	2,100.00	2,100.00	2,100.00	0.00%
TOTAL EXPENDITURES	98,446.37	122,639.00	126,963.00	126,963.00	3.53%





				FY 2017-18	FY 2017-18	FY 2017-18
				Department's	Administrator's	Commission
Account	Revenue	FY 2015-16	FY 2016-17	Requested	Recommended	Approved
Number	Description	Actual	Budget	Budget	Budget	Budget
FINES & FOR	RFEITURES					
	VICTIM ASSIST- SUPERIOR COURT	13,997.50	15,000.00	13,500.00	13,500.00	13,500.00
	VICTIM ASSIST-CITY CALHOUN	16,825.20	18,000.00	13,900.00	13,900.00	13,900.00
	VICTIM ASSIST-PROBATE COURT	33,587.20	26,000.00	31,200.00	31,200.00	31,200.00
	VICTIM ASSIST-MAGISTRATE COURT	426.70	750.00	540.00	540.00	540.00
	VICTIM ASSISTANCE - JUVENILE COURT	116.15	100.00	150.00	150.00	150.00
	VICT ASSIST-FAIRMOUNT	4,676.50	4,000.00	4,900.00	4,900.00	4,900.00
	VICTIM ASSIST-CITY OF RESACA	3,663.06	4,000.00	4,700.00	4,700.00	4,700.00
TOTAL FINES	& FORFEITURES	73,292.31	67,850.00	68,890.00	68,890.00	68,890.00
203 361000	INTEREST REVENUES	183.86	125.00	75.00	75.00	75.00
TOTAL INVEST	MENT INCOME	183.86	125.00	75.00	75.00	75.00
	NCING SOURCES					
	OPERATING TRANSFER IN-GEN FUND	-	-	51,508.00	51,508.00	51,508.00
TOTAL OTHER	FINANCING SOURCES	-	-	51,508.00	51,508.00	51,508.00
USE OF RES	ERVES					
	USE OF RESERVES	24,970.20	54,664.00	4,982.00	6,490.00	6,490.00
TOTAL USE OF	FRESERVES	24,970.20	54,664.00	4,982.00	6,490.00	6,490.00
TOTAL REVEN	UES	98,446.37	122,639.00	125,455.00	126,963.00	126,963.00

EXPENDITURES

				FY 2017-18	FY 2017-18	FY 2017-18
				Department's	Administrator's	Commission
Account	Expenditure	FY 2015-16	FY 2016-17	Requested	Recommended	Approved
Number	Description	Actual	Budget	Budget	Budget	Budget

PERSONAL SERVICES

203	511100 REGULAR EMPLOYEES SALARIES	62,504.46	67,377.00	67,393.00	68,736.00	68,736.00
203	511400 VACATION PAY	3,309.06	ı	-	-	,
203	511500 SICK PAY	1,439.98	ı	-	-	-
203	511600 HOLIDAY PAY	2,184.00	ı	-	-	-
203	511700 LONGEVITY PAY	180.00	255.00	300.00	300.00	300.00
203	511900 OTHER PAY	-	-	-	-	-
203	512100 GROUP INSURANCE	17,222.40	42,440.00	43,289.00	43,289.00	43,289.00
203	512200 FICA CONTRIBUTIONS	5,285.26	5,396.00	5,401.00	5,508.00	5,508.00
203	512400 RETIREMENT CONTRIBUTIONS	1,370.22	2,896.00	2,897.00	2,955.00	2,955.00
TOTAL	PERSONAL SERVICES	93,495.38	118,364.00	119,280.00	120,788.00	120,788.00

PURCHASED SERVICES

203	523400 PRINTING & BINDING	177.92	300.00	300.00	300.00	300.00
203	523500 TRAVEL	657.82	430.00	1,750.00	1,750.00	1,750.00
203	523601 DUES	-	ı	-	-	-
203	523602 WITNESS FEES	423.22	1,000.00	1,000.00	1,000.00	1,000.00
203	523670 BANK TRANSACTION FEES	20.54	75.00	75.00	75.00	75.00
203	523700 EDUCATION AND TRAINING	405.00	370.00	950.00	950.00	950.00
TOTAL	_ PURCHASED SERVICES	1,684.50	2,175.00	4,075.00	4,075.00	4,075.00

SUPPLIES

203	531101 OFFICE SUPPLIES	1,166.49	900.00	1,200.00	1,200.00	1,200.00
203	531600 SMALL EQUIPMENT	2,100.00	800.00	500.00	500.00	500.00
203	531700 OTHER SUPPLIES	-	400.00	400.00	400.00	400.00
TOTA	SUPPLIES	3,266.49	2,100.00	2,100.00	2,100.00	2,100.00

TOTAL EXPENDITURES	00 440 27	400 000 00	405 455 00	400,000,00	400,000,00
TOTAL EXPENDITURES	98,446.37	122,639.00	125,455.00	126,963.00	126,963.00

FIRE FUND 207

FUND PROFILE

The Fire-Rescue Department's primary funding source is the insurance premium tax. These proceeds are specifically earmarked to provide fire protection for the entire county. The revenues generated from the insurance premium tax do not cover all the Fire Fund's expenses; therefore, the General Fund must transfer funds to the Fire Fund to pay for expenditures not covered by the insurance premium tax.

The Fire-Rescue Department is responsible for protecting all unincorporated areas of Gordon County, and also provides coverage for the cities of Plainville, Resaca, Ranger, and Fairmount.

The Fire-Rescue Department provides fire suppression, medical first response, fire prevention through fire safety, and provides and installs smoke alarms for the citizens. The department conducts extensive in-house training to maintain fire, ems, and other required certifications and licenses for all employees. The department also works with other emergency service agencies by providing personnel and equipment to make up the NW GA Joint Hazardous Materials Team and Task Force 6 of the Georgia Search & Rescue teams.

The Fire-Rescue Department currently maintains 3 combination stations that utilize both career and paid per-call members, and seven paid per-call (unmanned) stations with various apparatus and equipment for protecting the citizens of Gordon County.

STAFFING PLAN

Position Title	FY 2015-16	FY 2016-17	FY 2017-18
Fire Chief	1	1	1
Assistant Fire Chief	1	1	1
Battalion Chief	3	3	3
Fire Inspector	1	1	1
Public Education Officer	1	1	1
Training Officer/EMS Coordinator	1	1	1
Firefighter	39	42	42
Administrative Assistant	1	1	1
Volunteer Firefighter	38	38	38
TOTAL POSITIONS (full-time)	48	51	51

FY 2017-18 BUDGET HIGHLIGHTS

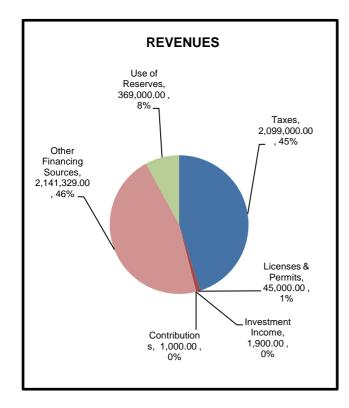
No significant change from the previous fiscal year budget.

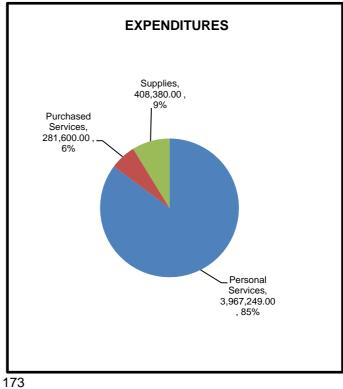
FIRE FUND 207

SUMMARY OF REVENUES

TOTAL REVENUES	4,273,888.85	4,592,955.00	4,657,229.00	4,657,229.00	1.40%
Use of Reserves	-	350,000.00	369,000.00	369,000.00	5.43%
Other Financing Sources	2,103,699.00	2,245,655.00	2,141,329.00	2,141,329.00	-4.65%
Miscellaneous	2,640.00	-	-	-	-
Contributions	500.00	1,000.00	1,000.00	1,000.00	0.00%
Investment Income	2,260.25	1,300.00	1,900.00	1,900.00	46.15%
Charges for Services	8.00	-	-	•	-
Intergovernmental	-	-	-	-	-
Licenses & Permits	65,566.45	45,000.00	45,000.00	45,000.00	0.00%
Taxes	2,099,215.15	1,950,000.00	2,099,000.00	2,099,000.00	7.64%
Description	Actual	Budget	Budget	Budget	FY 2016-17
Revenue	FY 2015-16	FY 2016-17	Recommended	Approved	From
			Administrator's	Commission	% Change
			FY 2017-18	FY 2017-18	

TOTAL EXPENDITURES	3,782,946.71	4,592,955.00	4,657,229.00	4,657,229.00	1.40%
Debt Service	-	_	_	-	_
Capital Outlay	-	-	-	-	-
Supplies	298,120.11	405,680.00	408,380.00	408,380.00	0.67%
Purchased Services	216,717.40	279,800.00	281,600.00	281,600.00	0.64%
Personal Services	3,268,109.20	3,907,475.00	3,967,249.00	3,967,249.00	1.53%
Description	Actual	Budget	Budget	Budget	FY 2016-17
Expenditure	FY 2015-16	FY 2016-17	Administrator's Recommended	Commission Approved	% Change From
			FY 2017-18	FY 2017-18	





			FY 2017-18	FY 2017-18	FY 2017-18
			Department's	Administrator's	Commission
Account Revenue	FY 2015-16	FY 2016-17	Requested	Recommended	Approved
Number Description	Actual	Budget	Budget	Budget	Budget
	1 2000000	2 0.0.901		_ = = = = = =	g.:
TAXES					
207 316200 INSURANCE PREMIUM	2,099,215.15	1,950,000.00	2,099,000.00	2,099,000.00	2,099,000.00
TOTAL TAXES	2,099,215.15	1,950,000.00	2,099,000.00	2,099,000.00	2,099,000.00
LICENSES & PERMITS					
207 321401 BUSINESS LICENSE- GENERAL	39,311.45	40,000.00	40,000.00	40,000.00	40,000.00
207 321700 OTHER BUSINESS LICENSE/PERMITS	26,255.00	5,000.00	5,000.00	5,000.00	5,000.00
TOTAL LICENSES & PERMITS	65,566.45	45,000.00	45,000.00	45,000.00	45,000.00
INTERGOVERNMENTAL					
207 334123 GEMA-EMERG. MGT GRANT	-	-	-	-	-
TOTAL INTERGOVERNMENTAL	-	-	-	-	-
CHARGES FOR SERVICES					
207 341400 PRINTING & DUPLICATING SERVICES	8.00	-	-	-	-
207 342902 OTHER CHARGES FOR SERVICES	-	-	-	-	-
TOTAL CHARGES FOR SERVICES	8.00	-	-	-	-
INVESTMENT INCOME					
207 361000 INTEREST REVENUES	2,260.25	1,300.00	1,900.00	1,900.00	1,900.00
TOTAL INVESTMENT INCOME	2,260.25	1,300.00	1,900.00	1,900.00	1,900.00
CONTRIBUTIONS					
207 370010 CONTRIBUTIONS-VARIOUS	500.00	1,000.00	1,000.00	1,000.00	1,000.00
TOTAL CONTRIBUTIONS	500.00	1,000.00	1,000.00	1,000.00	1,000.00
MISCELLANEOUS					
207 389099 MISCELLANEOUS	2,640.00	-	-	-	-
TOTAL MISCELLANEOUS	2,640.00	-	-	-	-
OTHER FINANCING SOURCES					
207 391001 OPERATING TRANSFER IN-GEN FUND	2,103,699.00	2,245,655.00	2,992,533.00	2,141,329.00	2,141,329.00
TOTAL OTHER FINANCING SOURCES	2,103,699.00	2,245,655.00	2,992,533.00	2,141,329.00	2,141,329.00
USE OF RESERVES					
USE OF RESERVES		350,000.00	-	369,000.00	369,000.00
TOTAL USE OF RESERVES	-	350,000.00	-	369,000.00	369,000.00
TOTAL REVENUES	4,273,888.85	4,592,955.00	5,139,433.00	4,657,229.00	4,657,229.00

EXPENDITURES

				FY 2017-18	FY 2017-18	FY 2017-18
				Department's	Administrator's	Commission
Account	Expenditure	FY 2015-16	FY 2016-17	Requested	Recommended	Approved
Number	Description	Actual	Budget	Budget	Budget	Budget

PERSONAL SERVICES

460	511100 REGULAR EMPLOYEES SALARIES	1,801,602.84	2,210,258.00	2,332,000.00	2,377,430.00	2,377,430.00
460	511300 OVERTIME	191,773.06	153,000.00	150,000.00	153,000.00	153,000.00
460	511400 VACATION PAY	114,967.52	-	-	-	-
460	511500 SICK PAY	45,894.15	-	-	-	-
460	511600 HOLIDAY PAY	98,555.90	117,300.00	115,000.00	117,300.00	117,300.00
460	511700 LONGEVITY PAY	7,155.00	7,845.00	8,100.00	8,100.00	8,100.00
460	511900 OTHER PAY	48,307.09	194,385.00	365,039.00	-	-
460	512100 GROUP INSURANCE	685,678.41	910,139.00	956,412.00	975,412.00	975,412.00
460	512200 FICA CONTRIBUTIONS	177,222.15	199,188.00	208,545.00	212,611.00	212,611.00
460	512400 RETIREMENT CONTRIBUTIONS	96,953.08	115,360.00	120,977.00	123,396.00	123,396.00
TOTAL	PERSONAL SERVICES	3,268,109.20	3,907,475.00	4,256,073.00	3,967,249.00	3,967,249.00

PURCHASED SERVICES

460	521220 MEDICAL	-	-	-	-	-
460	521307 OTHER TECHNICAL SERVICES	20,390.92	20,000.00	20,000.00	20,000.00	20,000.00
460	522110 DISPOSAL	2,251.30	3,000.00	3,000.00	3,000.00	3,000.00
460	522210 R&M-BUILDINGS	47,452.49	66,000.00	70,000.00	70,000.00	70,000.00
460	522230 R&M-MACHINERY	33,984.17	36,500.00	130,000.00	30,000.00	30,000.00
460	522250 R&M-VEHICLES	57,323.72	74,500.00	80,000.00	80,000.00	80,000.00
460	522290 EXTERMINATING	1,700.00	1,900.00	1,900.00	1,900.00	1,900.00
460	522320 RENTAL OF EQUIPMENT & VEHICLES	3,691.39	3,000.00	3,000.00	3,000.00	3,000.00
460	523019 TOWING SERVICES	590.00	2,000.00	2,000.00	2,000.00	2,000.00
460	523201 COMMTELEPHONE	30,656.92	40,000.00	40,000.00	40,000.00	40,000.00
460	523210 COMM-INTERNET	5,771.96	9,000.00	11,000.00	11,000.00	11,000.00
460	523220 COMMPOSTAGE	477.61	800.00	800.00	800.00	800.00
460	523300 ADVERTISING	827.49	1,000.00	1,000.00	1,000.00	1,000.00
460	523500 TRAVEL	3,007.16	6,000.00	7,000.00	6,000.00	6,000.00
460	523570 HIGHWAY IMPACT FEES	-	3,000.00	-	-	-
460	523601 DUES	2,418.50	3,900.00	3,500.00	3,500.00	3,500.00
460	523670 BANK TRANSACTION FEES	250.35	200.00	400.00	400.00	400.00
460	523700 EDUCATION AND TRAINING	5,923.42	9,000.00	9,000.00	9,000.00	9,000.00
TOTAL	PURCHASED SERVICES	216,717.40	279,800.00	382,600.00	281,600.00	281,600.00

EXPENDITURES

				FY 2017-18	FY 2017-18	FY 2017-18
		->/		Department's	Administrator's	Commission
Account	Expenditure	FY 2015-16	FY 2016-17	Requested	Recommended	Approved
Number	Description	Actual	Budget	Budget	Budget	Budget
SUPPLIES						
460 531101	OFFICE SUPPLIES	3,879.85	4,000.00	4,000.00	4,000.00	4,000.00
460 531110	OPERATIONAL SUPPLIES	17,757.03	21,600.00	25,000.00	25,000.00	25,000.00
460 531136	EDUCATIONAL MATERIALS	5,334.23	8,000.00	8,000.00	8,000.00	8,000.00
460 531140	JANITORIAL SUPPLIES	10,142.93	9,000.00	9,000.00	9,000.00	9,000.00
460 531150	AUTOMOTIVE/MACHINERY SUPPLIES	2,477.35	4,000.00	4,000.00	4,000.00	4,000.00
460 531151	TIRES AND TUBES	8,598.06	9,600.00	9,000.00	9,000.00	9,000.00
460 531210	WATER/SEWER	10,468.53	10,000.00	10,000.00	10,000.00	10,000.00
460 531220	NATURAL GAS	12,931.44	14,000.00	14,000.00	14,000.00	14,000.00
	ELECTRICITY	44,195.94	45,000.00	45,000.00	45,000.00	45,000.00
	BOTTLED GAS	3,891.16	12,000.00	12,000.00	12,000.00	12,000.00
460 531270	GASOLINE/DIESEL	41,509.61	70,000.00	70,000.00	70,000.00	70,000.00
460 531400	BOOKS AND PERIODICALS	2,290.06	3,000.00	3,000.00	3,000.00	3,000.00
	SMALL EQUIPMENT	53,771.67	45,700.00	45,000.00	45,000.00	45,000.00
	OTHER SUPPLIES	38,876.54	54,700.00	55,300.00	55,300.00	55,300.00
	UNIFORMS	13,407.71	21,890.00	26,090.00	21,890.00	21,890.00
	SHOES/BOOTS	5,603.96	6,390.00	7,070.00	6,390.00	6,390.00
	SPECIAL GEAR	22,984.04	66,800.00	66,800.00	66,800.00	66,800.00
TOTAL SUPPL	.IES	298,120.11	405,680.00	413,260.00	408,380.00	408,380.00
	C.OVEHICLES	- 1	-	87,500.00	-	-
TOTAL CAPITA	AL OUTLAY	-	-	87,500.00	-	-
DEBT SERVI	CE	, , , , , , , , , , , , , , , , , , , 			, ,	
	1	-	-	-	-	-
TOTAL DEST	SEDVICE SEDVICE					
TOTAL DEBT S	SERVICE	•	-	•	-	-



FUND PROFILE

This fund is used to account for an additional 10% penalty placed on all criminal and traffic cases and cases involving violations of county ordinances collected in the county courts. These funds are legally restricted to be used for the purpose of constructing, operating, and staffing county jails.

STAFFING PLAN

Position Title	FY 2015-16	FY 2016-17	FY 2017-18
No positions in this fund	ı	1	-
TOTAL POSITIONS	•	-	-

FY 2017-18 BUDGET HIGHLIGHTS

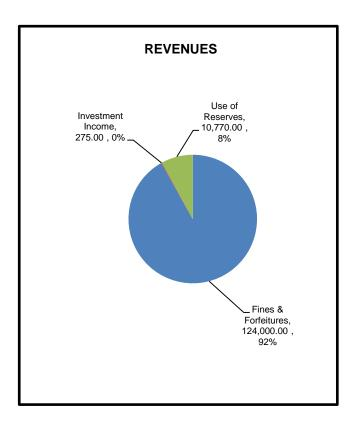
No significant change from the previous fiscal year budget.

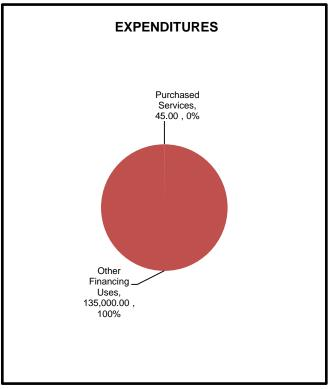


Gordon County Justice Center and Sheriff's Office

			FY 2017-18	FY 2017-18	
			Administrator's	Commission	% Change
Revenue	FY 2015-16	FY 2016-17	Recommended	Approved	From
Description	Actual	Budget	Budget	Budget	FY 2016-17
Fines & Forfeitures	127,985.71	130,000.00	124,000.00	124,000.00	-4.62%
Investment Income	312.30	175.00	275.00	275.00	57.14%
Use of Reserves	6,737.04	4,870.00	10,770.00	10,770.00	121.15%
TOTAL REVENUES	135,035.05	135,045.00	135,045.00	135,045.00	0.00%

			FY 2017-18	FY 2017-18	
			Administrator's	Commission	% Change
Expenditure	FY 2015-16	FY 2016-17	Recommended	Approved	From
Description	Actual	Budget	Budget	Budget	FY 2016-17
Purchased Services	35.05	45.00	45.00	45.00	0.00%
Other Financing Uses	135,000.00	135,000.00	135,000.00	135,000.00	0.00%
TOTAL EXPENDITURES	135,035.05	135,045.00	135,045.00	135,045.00	0.00%





				FY 2017-18	FY 2017-18	FY 2017-18
				Department's	Administrator's	Commission
Account	Revenue	FY 2015-16	FY 2016-17	Requested	Recommended	Approved
Number	Description	Actual	Budget	Budget	Budget	Budget
FINES & FOR						
	JAIL MAINTENANCE FEES	127,985.71	130,000.00	124,000.00	124,000.00	124,000.00
TOTAL FINES	& FORFEITURES	127,985.71	130,000.00	124,000.00	124,000.00	124,000.00
INVESTMENT	TINCOME					
	INTEREST REVENUES	312.30	175.00	275.00	275.00	275.00
TOTAL INVEST	TMENT INCOME	312.30	175.00	275.00	275.00	275.00
USE OF RES		T				
TOTAL LIGE OF	USE OF RESERVES	6,737.04	4,870.00	10,770.00	10,770.00	10,770.00
TOTAL USE O	F RESERVES	6,737.04	4,870.00	10,770.00	10,770.00	10,770.00
TOTAL REVEN	IUES	135,035.05	135,045.00	135,045.00	135,045.00	135,045.00
EXPENDIT		135,035.05	135,045.00	·	,	135,045.00
		135,035.05	135,045.00	FY 2017-18	FY 2017-18	FY 2017-18
EXPENDIT	URES			FY 2017-18 Department's	FY 2017-18 Administrator's	FY 2017-18 Commission
EXPENDIT Account	URES Expenditure	FY 2015-16	FY 2016-17	FY 2017-18 Department's Requested	FY 2017-18 Administrator's Recommended	FY 2017-18 Commission Approved
EXPENDIT	URES			FY 2017-18 Department's	FY 2017-18 Administrator's	FY 2017-18 Commission
Account Number	Expenditure Description SERVICES	FY 2015-16	FY 2016-17	FY 2017-18 Department's Requested	FY 2017-18 Administrator's Recommended	FY 2017-18 Commission Approved
Account Number PURCHASED 208 523670	Expenditure Description SERVICES BANK TRANSACTION FEES	FY 2015-16 Actual	FY 2016-17 Budget	FY 2017-18 Department's Requested Budget	FY 2017-18 Administrator's Recommended Budget	FY 2017-18 Commission Approved Budget
Account Number PURCHASED 208 523670	Expenditure Description SERVICES	FY 2015-16 Actual	FY 2016-17 Budget	FY 2017-18 Department's Requested Budget	FY 2017-18 Administrator's Recommended Budget	FY 2017-18 Commission Approved Budget
Account Number PURCHASED 208 523670 TOTAL PURCH	Expenditure Description O SERVICES BANK TRANSACTION FEES HASED SERVICES NCING USES	FY 2015-16 Actual	FY 2016-17 Budget	FY 2017-18 Department's Requested Budget	FY 2017-18 Administrator's Recommended Budget	FY 2017-18 Commission Approved Budget 45.00 45.00
Account Number PURCHASED 208 523670 TOTAL PURCH OTHER FINA	Expenditure Description SERVICES BANK TRANSACTION FEES IASED SERVICES NCING USES OPERATING TRANSFER TO GEN FUND	FY 2015-16 Actual 35.05 35.05	FY 2016-17 Budget 45.00 45.00	FY 2017-18 Department's Requested Budget 45.00 45.00	FY 2017-18 Administrator's Recommended Budget 45.00 45.00	FY 2017-18 Commission Approved Budget 45.00 45.00
Account Number PURCHASED 208 523670 TOTAL PURCH OTHER FINA	Expenditure Description O SERVICES BANK TRANSACTION FEES HASED SERVICES NCING USES	FY 2015-16 Actual 35.05 35.05	FY 2016-17 Budget 45.00 45.00	FY 2017-18 Department's Requested Budget	FY 2017-18 Administrator's Recommended Budget	FY 2017-18 Commission Approved Budget 45.00 45.00
Account Number PURCHASED 208 523670 TOTAL PURCH OTHER FINA	Expenditure Description O SERVICES BANK TRANSACTION FEES HASED SERVICES NCING USES OPERATING TRANSFER TO GEN FUND OF FINANCING USES	FY 2015-16 Actual 35.05 35.05	FY 2016-17 Budget 45.00 45.00	FY 2017-18 Department's Requested Budget 45.00 45.00	FY 2017-18 Administrator's Recommended Budget 45.00 45.00	FY 2017-18 Commission Approved Budget 45.00 45.00



FUND PROFILE

This fund, under the direction of the elected Sheriff, is used to account for revenues generated from confiscated items. These funds are legally restricted for operations and maintenance of law enforcement activities.

STAFFING PLAN

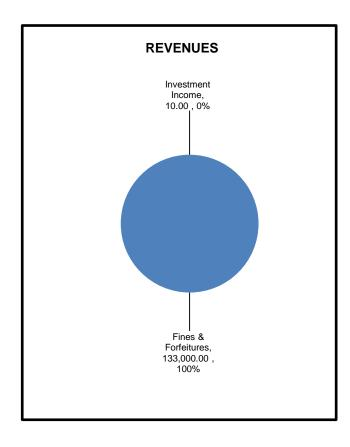
Position Title	FY 2015-16	FY 2016-17	FY 2017-18
No positions in this fund	-	1	-
TOTAL POSITIONS	-		-

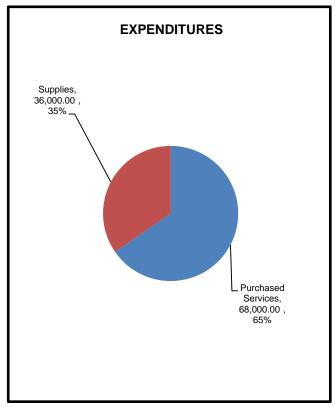
FY 2017-18 BUDGET HIGHLIGHTS

• No significant change from the previous fiscal year budget.

			FY 2017-18	FY 2017-18	
			Administrator's	Commission	% Change
Revenue	FY 2015-16	FY 2016-17	Recommended	Approved	From
Description	Actual	Budget	Budget	Budget	FY 2016-17
Fines & Forfeitures	65,960.79	133,000.00	133,000.00	133,000.00	0.00%
Investment Income	15.92	10.00	10.00	10.00	0.00%
Other Financing Sources	-	-	-	-	-
Use of Reserves	15,919.77	-	-	-	-
TOTAL REVENUES	81,896.48	133,010.00	133,010.00	133,010.00	0.00%

			FY 2017-18	FY 2017-18	
			Administrator's	Commission	% Change
Expenditure	FY 2015-16	FY 2016-17	Recommended	Approved	From
Description	Actual	Budget	Budget	Budget	FY 2016-17
Purchased Services	57,740.31	67,900.00	68,000.00	68,000.00	0.15%
Supplies	24,156.17	38,000.00	36,000.00	36,000.00	-5.26%
Capital Outlay	-	-	-	-	-
TOTAL EXPENDITURES	81,896.48	105,900.00	104,000.00	104,000.00	-1.79%





				EV 0047 40	EV 0047.40	EV 0047 40
				FY 2017-18	FY 2017-18	FY 2017-18
				Department's	Administrator's	Commission
Account	Revenue	FY 2015-16	FY 2016-17	Requested	Recommended	Approved
Number	Description	Actual	Budget	Budget	Budget	Budget
FINES & FOR	RFEITURES					
	CONDEMNATION-FINES & FORF.	65,960.79	130,000.00	130,000.00	130,000.00	130,000.0
	SALE OF SEIZED PROPERTY	-	3,000.00	3,000.00	3,000.00	3,000.0
OTAL FINES	& FORFEITURES	65,960.79	133,000.00	133,000.00	133,000.00	133,000.0
NVESTMEN	T INCOME					
210 361000	INTEREST REVENUES	15.92	10.00	10.00	10.00	10.0
	TMENT INCOME	15.92	10.00	10.00	10.00	10.0
THER FINA	NCING SOURCES					
OTAL OTHER	FINANCING COLIDGES	-	-	-	-	-
OTAL OTHER	R FINANCING SOURCES	-	-	-	-	-
ISE OF RES						
1	USE OF RESERVES F RESERVES	15,919.77 15,919.77	-	-	-	
1	FRESERVES		133,010.00	133,010.00	133,010.00	133,010.0
OTAL USE O	F RESERVES IUES Expenditure	15,919.77	- 133,010.00	- 133,010.00 FY 2017-18 Department's Requested	FY 2017-18 Administrator's Recommended	FY 2017-18 Commissio Approved
OTAL USE OF CONTRACT OF COUNTRACT OF COUNTRA	F RESERVES IUES TURES	15,919.77 81,896.48 FY 2015-16	133,010.00	- 133,010.00 FY 2017-18 Department's	- 133,010.00 FY 2017-18 Administrator's	FY 2017-18 Commissio
OTAL USE OF CONTROL OF COUNTROL OF COUNTROL OF COURT OF C	Expenditure Description	15,919.77 81,896.48 FY 2015-16	- 133,010.00 FY 2016-17 Budget	FY 2017-18 Department's Requested Budget	FY 2017-18 Administrator's Recommended	FY 2017-1 Commissio Approved Budget
OTAL USE O OTAL REVEN EXPENDIT Account Number PURCHASEL 210 521201	Expenditure Description	15,919.77 81,896.48 FY 2015-16	- 133,010.00	- 133,010.00 FY 2017-18 Department's Requested	FY 2017-18 Administrator's Recommended Budget	FY 2017-13 Commissio Approved Budget
Account Number PURCHASEL 210 521201 210 522230	Expenditure Description D SERVICES ACCOUNTING FEES	15,919.77 81,896.48 FY 2015-16 Actual	- 133,010.00 FY 2016-17 Budget	FY 2017-18 Department's Requested Budget	FY 2017-18 Administrator's Recommended Budget	FY 2017-17 Commissio Approved Budget
Account Number PURCHASEL 210 521201 210 522230 210 522250	Expenditure Description SERVICES ACCOUNTING FEES R&M-MACHINERY	15,919.77 81,896.48 FY 2015-16 Actual	- 133,010.00 FY 2016-17 Budget 1,900.00 3,500.00	- 133,010.00 FY 2017-18 Department's Requested Budget	- 133,010.00 FY 2017-18 Administrator's Recommended Budget	FY 2017-17 Commissio Approved Budget
Account Number 210 521201 210 522230 210 52230 210 52230	Expenditure Description SERVICES ACCOUNTING FEES R&M-MACHINERY R&M-VEHICLES	15,919.77 81,896.48 FY 2015-16 Actual	- 133,010.00 FY 2016-17 Budget 1,900.00 3,500.00	- 133,010.00 FY 2017-18 Department's Requested Budget	- 133,010.00 FY 2017-18 Administrator's Recommended Budget	FY 2017-17 Commissio Approved Budget 1,900. 3,000. 25,000.
Account Number 210 521201 210 522230 210 52230 210 52230 210 52230 210 523057	Expenditure Description SERVICES ACCOUNTING FEES R&M-MACHINERY R&M-VEHICLES RENTAL OF EQUIPMENT & VEHICLES	15,919.77 81,896.48 FY 2015-16 Actual - 2,625.00 20,492.93	- 133,010.00 FY 2016-17 Budget 1,900.00 3,500.00	133,010.00 FY 2017-18 Department's Requested Budget 1,900.00 3,000.00 25,000.00	133,010.00 FY 2017-18 Administrator's Recommended Budget 1,900.00 3,000.00 25,000.00 - 100.00	FY 2017-18 Commissio Approved
Account Number 210 521201 210 522230 210 52230 210 52230 210 523057 210 523061	Expenditure Description SERVICES ACCOUNTING FEES R&M-MACHINERY R&M-VEHICLES RENTAL OF EQUIPMENT & VEHICLES DRUGS DON'T WORK PROGRAM	15,919.77 81,896.48 FY 2015-16 Actual - 2,625.00 20,492.93 - 100.00	133,010.00 FY 2016-17 Budget 1,900.00 3,500.00 25,000.00 -	133,010.00 FY 2017-18 Department's Requested Budget 1,900.00 3,000.00 25,000.00 - 100.00	133,010.00 FY 2017-18 Administrator's Recommended Budget 1,900.00 3,000.00 25,000.00 - 100.00 6,000.00 1,000.00	FY 2017-17 Commissio Approved Budget 1,900. 3,000. 25,000.
Account Number 210 521201 210 522230 210 52230 210 523057 210 523061 210 523063	Expenditure Description SERVICES ACCOUNTING FEES R&M-MACHINERY R&M-VEHICLES RENTAL OF EQUIPMENT & VEHICLES DRUGS DON'T WORK PROGRAM DISTRICT ATTORNEY'S OFFICE	15,919.77 81,896.48 FY 2015-16 Actual - 2,625.00 20,492.93 - 100.00 4,930.69	133,010.00 FY 2016-17 Budget 1,900.00 3,500.00 25,000.00 -	133,010.00 FY 2017-18 Department's Requested Budget 1,900.00 3,000.00 25,000.00 - 100.00 6,000.00	133,010.00 FY 2017-18 Administrator's Recommended Budget 1,900.00 3,000.00 25,000.00 - 100.00 6,000.00	FY 2017-17 Commissio Approved Budget 1,900. 3,000. 25,000. 100. 6,000.
Account Number 210 521201 210 52230 210 52230 210 523061 210 523063 210 523063 210 523065 210 523065 210 523065	Expenditure Description DSERVICES ACCOUNTING FEES R&M-MACHINERY R&M-VEHICLES RENTAL OF EQUIPMENT & VEHICLES DRUGS DON'T WORK PROGRAM DISTRICT ATTORNEY'S OFFICE SEIZURE REIMBURSEMENT PURCHASED INFORMATION / EVIDENCE ADVERTISING	15,919.77 81,896.48 FY 2015-16 Actual	1,900.00 3,500.00 25,000.00 - 15,000.00 - 22,000.00	133,010.00 FY 2017-18 Department's Requested Budget 1,900.00 3,000.00 25,000.00 - 100.00 6,000.00 1,000.00	133,010.00 FY 2017-18 Administrator's Recommended Budget 1,900.00 3,000.00 25,000.00 - 100.00 6,000.00 1,000.00	FY 2017-17 Commissio Approved Budget 1,900. 3,000. 25,000. - 100. 6,000. 1,000.
Account Number PURCHASEL 210 521201 210 522230 210 522320 210 523205 210 523061 210 523063 210 523063 210 523065 210 523300	Expenditure Description SERVICES ACCOUNTING FEES R&M-MACHINERY R&M-VEHICLES RENTAL OF EQUIPMENT & VEHICLES DRUGS DON'T WORK PROGRAM DISTRICT ATTORNEY'S OFFICE SEIZURE REIMBURSEMENT PURCHASED INFORMATION / EVIDENCE	15,919.77 81,896.48 FY 2015-16 Actual - 2,625.00 20,492.93 - 100.00 4,930.69 1,000.00 27,800.00	133,010.00 FY 2016-17 Budget 1,900.00 3,500.00 25,000.00 - 15,000.00 -	1,900.00 1,000.00 1,000.00 1,000.00 3,000.00 25,000.00 1,000.00 1,000.00 30,000.00	133,010.00 FY 2017-18 Administrator's Recommended Budget 1,900.00 25,000.00 - 100.00 6,000.00 1,000.00 30,000.00 500.00	FY 2017-17 Commissio Approved Budget 1,900. 3,000. 25,000.

SUPPLIES

	SUPPLIES	24.156.17	38.000.00	36.000.00	36.000.00	36.000.00
210	531700 OTHER SUPPLIES	350.10	1.000.00	1.000.00	1.000.00	1.000.00
210	531600 SMALL EQUIPMENT	-	12,000.00	10,000.00	10,000.00	10,000.00
210	531110 OPERATIONAL SUPPLIES	23,806.07	25,000.00	25,000.00	25,000.00	25,000.00
210	531101 OFFICE SUPPLIES	-	-	-		-

CAPITAL OUTLAY

210 542200 C.OVEHICLES	-	-	-	-	-
TOTAL CAPITAL OUTLAY	-				

TOTAL EXPENDITURES 81,896.48 105,900.00 104,000.00 104,000.00 104



Gordon County 911 Center



FUND PROFILE

The E-911 Special Revenue Fund receives revenues from a monthly \$1.50 surcharge placed on all wired telephones in the county, a monthly \$1.50 surcharge placed on all wireless telephones in the county (Phase I and II), a monthly \$1.50 surcharge placed on all VOIP telephones, and a contribution from the City of Calhoun to pay the salary and benefits of three of the twenty communication officer positions. These proceeds are specifically earmarked to fund the county-wide emergency telephone system that became operational during mid 1993. This department's certified communication officers receives and processes emergency and non-emergency telephone calls on a county-wide basis, dispatches emergency personnel from the Sheriff's Office, County Fire Department, Emergency Medical Services, County Animal Control, Calhoun Police Department, Calhoun Fire Department, Calhoun Animal Control, Fairmount Police, and assists the County Public Works Department, Calhoun Public Works Department, Georgia Department of Transportation, and the Georgia State Patrol regarding road hazards. This department also transfers emergency telephone calls to other jurisdictions as needed and maintains the county's Master Street Address Guide (MSAG) for the unincorporated area as well as for all cities within the county. Since the revenues generated from the telephone surcharges and the City of Calhoun's contribution do not cover all of the E-911 Fund's expenses, the General Fund must transfer funds to the E-911 Fund to pay for normal operating expenses.

STAFFING PLAN

Position Title	FY 2015-16	FY 2016-17	FY 2017-18
911 Director	1	1	1
Training Officer	1	1	1
Communications Officer*	20	20	20
TOTAL POSITIONS	22	22	22

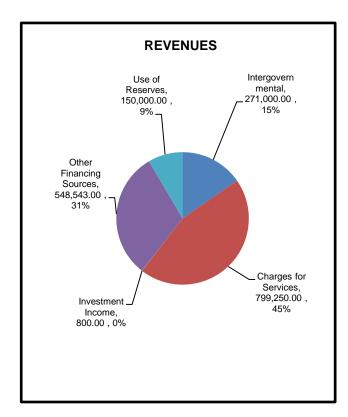
^{*}City of Calhoun reimburses the county for the salary and benefits of three communications officer positions.

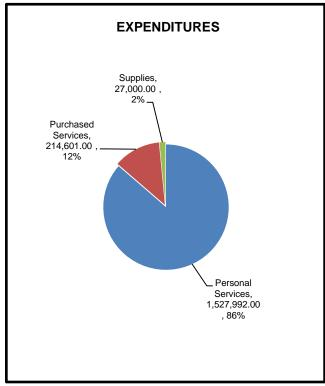
FY 2017-18 BUDGET HIGHLIGHTS

- Replacement CAD system 5 year lease agreement reflects an annual decrease of \$53,376.
- Group Insurance increased due to two vacant positions being budgeted for family coverage instead of single coverage - \$31,021.
- Cost recovery expenditure reflects a \$65,000 decrease due to telephone service providers not charging cost recovery fees.

			FY 2017-18	FY 2017-18	
			Administrator's	Commission	% Change
Revenue	FY 2015-16	FY 2016-17	Recommended	Approved	From
Description	Actual	Budget	Budget	Budget	FY 2016-17
Intergovernmental	259,859.89	265,000.00	271,000.00	271,000.00	2.26%
Charges for Services	800,628.19	802,250.00	799,250.00	799,250.00	-0.37%
Investment Income	1,013.50	600.00	800.00	800.00	33.33%
Other Financing Sources	701,033.00	570,215.00	548,543.00	548,543.00	-3.80%
Use of Reserves	-	150,000.00	150,000.00	150,000.00	0.00%
TOTAL REVENUES	1,762,534.58	1,788,065.00	1,769,593.00	1,769,593.00	-1.03%

			FY 2017-18	FY 2017-18	
			Administrator's	Commission	% Change
Expenditure	FY 2015-16	FY 2016-17	Recommended	Approved	From
Description	Actual	Budget	Budget	Budget	FY 2016-17
Personal Services	1,278,105.62	1,425,178.00	1,527,992.00	1,527,992.00	7.21%
Purchased Services	289,006.08	328,277.00	214,601.00	214,601.00	-34.63%
Supplies	26,483.46	34,610.00	27,000.00	27,000.00	-21.99%
Capital Outlay	151,869.68	-	-	-	-
Debt Service	-	-	-	-	-
TOTAL EXPENDITURES	1,745,464.84	1,788,065.00	1,769,593.00	1,769,593.00	-1.03%





Revenue							
Revenue					FY 2017-18	FY 2017-18	FY 2017-18
Number Description					Department's	Administrator's	Commission
INTERGOVERNMENTAL	Account	Revenue	FY 2015-16	FY 2016-17	Requested	Recommended	Approved
215 334124 CALHOUN	Number	Description	Actual	Budget	Budget	Budget	Budget
215 334124 CALHOUN							
215 342507 PREPAY WIRELESS 98,574.16 105,000.00 110,000.00	INTERGOVE	RNMENTAL					
CHARGES FOR SERVICES 259,859.89 265,000.00 271,00	215 334124	CALHOUN	161,285.73	160,000.00	161,000.00	161,000.00	161,000.00
CHARGES FOR SERVICES 215 341400 PRINTING & DUPLICATING SERVICES 263.76 250.00 799,250.00 799,250.00 799,250.00 799,250.00 799,250.00 799,250.00 800.00 800.00 800.00 800.00 800.00 800.00 800.00 800.0	215 342507	PREPAY WIRELESS	98,574.16	105,000.00	110,000.00	110,000.00	110,000.00
215 341400 PRINTING & DUPLICATING SERVICES 263.76 250.00 250.00 250.00 250.00 250.00 215 342500 E-911 CHARGES 232.096.22 235,000.00 232,000.00 232,000.00 232,000.00 232,000.00 232,000.00 232,000.00 232,000.00 232,000.00 232,000.00 232,000.00 232,000.00 232,000.00 232,000.00 250.0	TOTAL INTER	GOVERNMENTAL	259,859.89	265,000.00	271,000.00	271,000.00	271,000.00
215 342500 E-911 CHARGES 232,096.22 235,000.00 232,000.00 202,000.00 202,000.00							
215 342505 E-911 WIRELESS CHARGES 568,268.21 567,000.00 567,000.00 567,000.00 567,000.00 TOTAL CHARGES FOR SERVICES 800,628.19 802,250.00 799,250.00 799,250.00 TOTAL CHARGES FOR SERVICES 800,628.19 802,250.00 799,250.00 799,250.00 TOTAL INVESTMENT INCOME 1,013.50 600.00 800.00 800.00 800.00 TOTAL INVESTMENT INCOME 1,013.50 600.00 800.00 800.00 800.00 TOTAL INVESTMENT INCOME 1,013.50 600.00 800.00 800.00 TOTAL INVESTMENT INCOME 701,033.00 570,215.00 745,925.00 548,543.00 548,543.00 215							
TOTAL CHARGES FOR SERVICES 800,628.19 802,250.00 799,250.00 799,250.00 799,250.00 799,250.00 799,250.00 799,250.00 799,250.00 799,250.00 799,250.00 799,250.00 799,250.00 799,250.00 799,250.00 799,250.00 799,250.00 800			- ,	,	,		
215 361000 INTEREST REVENUES			,				·
215 361000 INTEREST REVENUES 1,013.50 600.00 800.00 800.00 800.00	TOTAL CHARG	SES FOR SERVICES	800,628.19	802,250.00	799,250.00	799,250.00	799,250.00
TOTAL INVESTMENT INCOME 1,013.50 600.00 800.00 800.00 800.00 OTHER FINANCING SOURCES 215 391001 OPERATING TRANSFER IN-GEN FUND 701,033.00 570,215.00 745,925.00 548,543.00 548,543.00 215 391100 OPERATING TRANSFER IN-OTHER - <t< th=""><th></th><th><u>-</u></th><th></th><th></th><th></th><th></th><th></th></t<>		<u>-</u>					
OTHER FINANCING SOURCES 215 391001 OPERATING TRANSFER IN-GEN FUND 701,033.00 570,215.00 745,925.00 548,543.00 548,543.00 215 391100 OPERATING TRANSFER IN-OTHER - - - - - TOTAL OTHER FINANCING SOURCES 701,033.00 570,215.00 745,925.00 548,543.00 548,543.00 USE OF RESERVES I USE OF RESERVES - 150,000.00 - 150,000.00 150,000.00 TOTAL USE OF RESERVES - 150,000.00 - 150,000.00 150,000.00			1,013.50		800.00	800.00	800.00
215 391001 OPERATING TRANSFER IN-GEN FUND 701,033.00 570,215.00 745,925.00 548,543.00 548,543.00 215 391100 OPERATING TRANSFER IN-OTHER -	TOTAL INVEST	FMENT INCOME	1,013.50	600.00	800.00	800.00	800.00
215 391100 OPERATING TRANSFER IN-OTHER - - - - - -	OTHER FINA	NCING SOURCES					
TOTAL OTHER FINANCING SOURCES 701,033.00 570,215.00 745,925.00 548,543.00 548,543.00 USE OF RESERVES - 150,000.00 - 150,000.00 150,000.00 TOTAL USE OF RESERVES - 150,000.00 - 150,000.00 150,000.00			701,033.00	570,215.00	745,925.00	548,543.00	548,543.00
USE OF RESERVES - 150,000.00 - 150,000.00 150,000.00 TOTAL USE OF RESERVES - 150,000.00 - 150,000.00 150,000.00			-	-	-	-	-
USE OF RESERVES	TOTAL OTHER	R FINANCING SOURCES	701,033.00	570,215.00	745,925.00	548,543.00	548,543.00
TOTAL USE OF RESERVES - 150,000.00 - 150,000.00 150,000.00	USE OF RES	ERVES					
			=	150,000.00	=	150,000.00	150,000.00
TOTAL REVENUES 1,762,534.58 1,788,065.00 1,816,975.00 1,769,593.00 1,769,593.00	TOTAL USE O	F RESERVES	-	150,000.00	-	150,000.00	150,000.00
TOTAL REVENUES 1,762,534.58 1,788,065.00 1,816,975.00 1,769,593.00 1,769,593.00							
	TOTAL REVEN	IUES	1,762,534.58	1,788,065.00	1,816,975.00	1,769,593.00	1,769,593.00

EXPENDITURES

				FY 2017-18	FY 2017-18	FY 2017-18
				Department's	Administrator's	Commission
Account	Expenditure	FY 2015-16	FY 2016-17	Requested	Recommended	Approved
Number	Description	Actual	Budget	Budget	Budget	Budget

PERSONAL SERVICES

445	511100 REGULAR EMPLOYEES SALARIES	62,690.91	776,920.00	781,979.00	797,571.00	797,571.00
445	511101 REGULAR HOURLY EMPLOYEES	582,585.64	-	•	•	ı
445	511300 OVERTIME	175,206.69	163,200.00	204,000.00	208,080.00	208,080.00
445	511400 VACATION PAY	45,389.66	-	-	-	-
445	511500 SICK PAY	24,547.54	-	-	-	-
445	511600 HOLIDAY PAY	33,335.12	43,350.00	42,500.00	43,350.00	43,350.00
445	511700 LONGEVITY PAY	2,235.00	2,325.00	2,415.00	2,415.00	2,415.00
445	511900 OTHER PAY	1,586.52	-	70,353.00	-	-
445	512100 GROUP INSURANCE	256,475.25	322,280.00	353,301.00	353,301.00	353,301.00
445	512200 FICA CONTRIBUTIONS	69,398.48	78,376.00	81,846.00	83,475.00	83,475.00
445	512400 RETIREMENT CONTRIBUTIONS	24,654.81	38,727.00	38,980.00	39,800.00	39,800.00
TOTAL	_ PERSONAL SERVICES	1,278,105.62	1,425,178.00	1,575,374.00	1,527,992.00	1,527,992.00

PURCHASED SERVICES

445	522110 DISPOSAL	390.00	400.00	400.00	400.00	400.00
445	522210 R&M-BUILDINGS	6,488.65	6,500.00	8,000.00	8,000.00	8,000.00
445	522230 R&M-MACHINERY	32,874.29	22,800.00	25,000.00	25,000.00	25,000.00
445	522250 R&M-VEHICLES	1,639.56	500.00	500.00	500.00	500.00
445	522270 R&M-COMPUTERS	1,993.47	2,000.00	2,000.00	2,000.00	2,000.00
445	522320 RENTAL OF EQUIPMENT & VEHICLES	1,668.26	1,665.00	1,665.00	1,665.00	1,665.00
445	522325 CAD LEASE & MAINTENANCE	99,614.26	113,376.00	60,000.00	60,000.00	60,000.00
445	523201 COMMTELEPHONE	39,072.87	41,876.00	41,876.00	41,876.00	41,876.00
445	523202 COMMTELEPHONE ADMIN FEES	23,877.21	28,500.00	28,500.00	28,500.00	28,500.00
445	523212 WIRELESS CARRIES COST RECOVERY	63,355.50	95,000.00	30,000.00	30,000.00	30,000.00
445	523220 COMMPOSTAGE	97.00	50.00	50.00	50.00	50.00
445	523300 ADVERTISING	768.13	1,100.00	1,100.00	1,100.00	1,100.00
445	523500 TRAVEL	9,249.73	7,000.00	7,000.00	7,000.00	7,000.00
445	523601 DUES	508.00	371.00	510.00	510.00	510.00
445	523670 BANK TRANSACTION FEES	113.54	139.00	-	=	-
445	523700 EDUCATION AND TRAINING	7,295.61	7,000.00	8,000.00	8,000.00	8,000.00
TOTAL	PURCHASED SERVICES	289,006.08	328,277.00	214,601.00	214,601.00	214,601.00

SUPPLIES

445	531101 OFFICE SUPPLIES	7,170.37	5,500.00	5,000.00	5,000.00	5,000.00
445	531110 OPERATIONAL SUPPLIES	-	-	-	-	-
445	531210 WATER/SEWER	662.54	610.00	700.00	700.00	700.00
445	531220 NATURAL GAS	584.53	800.00	800.00	800.00	800.00
445	531230 ELECTRICITY	14,952.97	15,500.00	15,500.00	15,500.00	15,500.00
445	531270 GASOLINE/DIESEL	347.05	1,000.00	1,000.00	1,000.00	1,000.00
445	531600 SMALL EQUIP	-	5,000.00	-	-	-
445	531701 UNIFORMS	2,766.00	6,200.00	4,000.00	4,000.00	4,000.00
TOTAL	SUPPLIES	26,483.46	34,610.00	27,000.00	27,000.00	27,000.00

E-911 FUND 215

EXPENDITURES

TOTAL EXPENDITURES

Account	Expenditure	FY 2015-16	FY 2016-17	FY 2017-18 Department's Requested	FY 2017-18 Administrator's Recommended	FY 2017-18 Commission Approved			
Number	Description	Actual	Budget	Budget	Budget	Budget			
CAPITAL OU	TLAY								
	C.OMACHINERY	151,869.68	Ī	-	-	-			
	C.OVEHICLES	-	•	•	-	-			
TOTAL CAPITA	L OUTLAY	151,869.68	•	•	-	-			
DEBT SERVI	DEBT SERVICE								
		-	-	-	-	-			
TOTAL DEBT S	ERVICE	-	-	-	-	-			

1,745,464.84

1,788,065.00

1,816,975.00

1,769,593.00

1,769,593.00



A Hotel in Gordon County



FUND PROFILE

This fund is used to account for the proceeds of the 8% hotel/motel tax that funds the Development Authority of Gordon County (2%) and the Chamber of Commerce (6%). The Chamber of Commerce divides their allocation as follows: Chamber of Commerce (1%), Convention & Visitor's Bureau (3.5%), and tourism product development (1.5%).

STAFFING PLAN

Position Title	FY 2015-16	FY 2016-17	FY 2017-18
No positions in this fund	ı	1	1
TOTAL POSITIONS	•	-	•

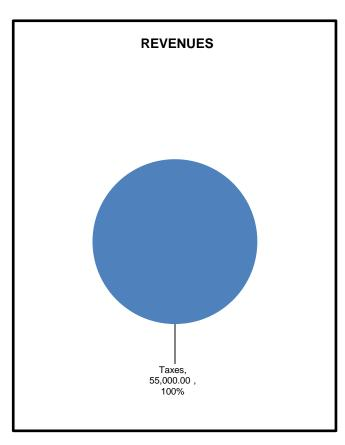
FY 2017-18 BUDGET HIGHLIGHTS

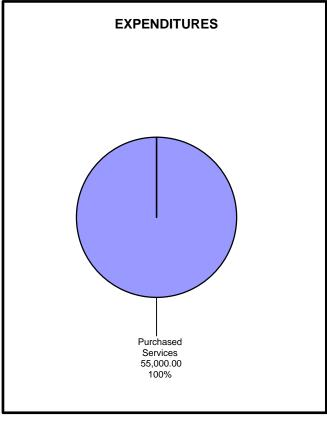
No significant change from the previous fiscal year budget.



Revenue Description	FY 2015-16 Actual	FY 2016-17 Budget	Recommended Budget	Approved Budget	From FY 2016-17
Taxes	56,996.26	53,579.00	55,000.00	55,000.00	2.65%
TOTAL REVENUES	56,996.26	53,579.00	55,000.00	55,000.00	2.65%

			FY 2017-18	FY 2017-18	
			Administrator's	Commission	% Change
Expenditure	FY 2015-16	FY 2016-17	Recommended	Approved	From
Description	Actual	Budget	Budget	Budget	FY 2016-17
Purchased Services	56,996.26	53,579.00	55,000.00	55,000.00	2.65%
TOTAL EXPENDITURES	56,996.26	53,579.00	55,000.00	55,000.00	2.65%





				FY 2017-18	FY 2017-18	FY 2017-18
				Department's	Administrator's	Commission
Account	Revenue	FY 2015-16	FY 2016-17	Requested	Recommended	Approved
Number	Description	Actual	Budget	Budget	Budget	Budget
TAXES						
275 314100	HOTEL/MOTEL TAX	56,996.26	53,579.00	55,000.00	55,000.00	55,000.00
TOTAL TAXES		56,996.26	53,579.00	55,000.00	55,000.00	55,000.00
TOTAL REVEN	IUES	56 996 26	53 579 00	55 000 00	55 000 00	55 000 00

EXPENDITURES

				FY 2017-18	FY 2017-18	FY 2017-18
				Department's	Administrator's	Commission
Account	Expenditure	FY 2015-16	FY 2016-17	Requested	Recommended	Approved
Number	Description	Actual	Budget	Budget	Budget	Budget
PURCHASED	SERVICES					

	TOTA	L PURCHASED SERVICES	56,996,26	53.579.00	55,000,00	55,000,00	55,000,00
275 572017 DEV AUTH-HOTEL/MOTEL TAX 16,421.33 13,395.00 13,750.00 13,750.00 13,750.00	275	572021 CHAMBER OF COMM-HOTEL/MOTEL TAX	40,574.93	40,184.00	41,250.00	41,250.00	41,250.00
	275	572017 DEV AUTH-HOTEL/MOTEL TAX	16,421.33	13,395.00	13,750.00	13,750.00	13,750.00

TOTAL EXPENDITURES	56,996.26	53,579.00	55,000.00	55,000.00	55,000.00





ENTERPRISE FUNDS

Enterprise Funds are used to account for all county operations that are financed and operated in the same manner as private enterprises, on a self-supporting basis. The county has two Enterprise Funds: the Chert Fund and the Solid Waste Management Fund.

<u>Chert Fund (501)</u> – this fund is used to account for the activities of the county's chert mining operations.

Solid Waste Management Fund (540) – this fund is used to account for the activities of the county's active Redbone Ridges municipal solid waste landfill, the closed Harris Beamer municipal solid waste landfill, six solid waste collection sites, and the recycling center.

FUND PROFILE

The Chert Enterprise Fund, under the direction of the Public Works Director and with manpower assistance from the Public Works Department, is responsible for mining chert from the county's 114.62 acre chert mine and crushing, stockpiling, and loading it. The chert is used as a road building material for county road projects and is sold to the general public.

STAFFING PLAN

Position Title	FY 2015-16	FY 2016-17	FY 2017-18
Equipment Operator III	1	1	1
TOTAL POSITIONS	1	1	1

FY 2017-18 BUDGET HIGHLIGHTS

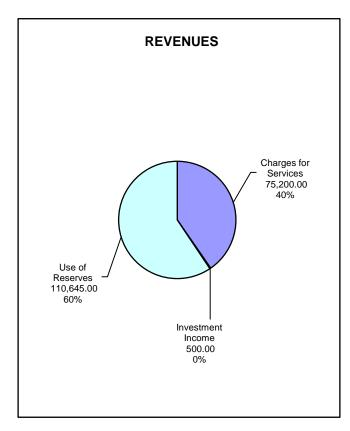
- Engineering expenditure increased due to additional engineering fees to comply with closure requirements \$13,550.
- R&M Machinery expenditure decreased due to a dozier repair in the previous fiscal year - \$44,050.

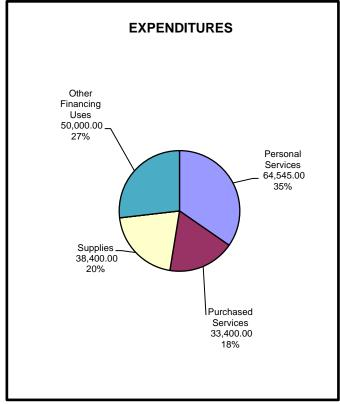


Gordon County Chert Mine

			FY 2017-18	FY 2017-18	
			Administrator's	Commission	% Change
Revenue	FY 2015-16	FY 2016-17	Recommended	Approved	From
Description	Actual	Budget	Budget	Budget	FY 2016-17
Charges for Services	179,411.89	100,200.00	75,200.00	75,200.00	-24.95%
Investment Income	686.97	250.00	500.00	500.00	100.00%
Other Financing Sources	ı	ı	-	ı	-
Use of Reserves	-	119,515.00	110,645.00	110,645.00	-7.42%
TOTAL REVENUES	180,098.86	219,965.00	186,345.00	186,345.00	-15.28%

TOTAL EXPENDITURES	112,812.00	219,965.00	186,345.00	186,345.00	-15.28%
Depreciation	-	-	-	-	-
Total before NC Item	112,812.00	219,965.00	186,345.00	186,345.00	-15.28%
Other Financing Uses	-	50,000.00	50,000.00	50,000.00	0.00%
Other Costs	-	-	-	-	-
Supplies	36,664.25	42,800.00	38,400.00	38,400.00	-10.28%
Purchased Services	18,169.37	63,900.00	33,400.00	33,400.00	-47.73%
Personal Services	57,978.38	63,265.00	64,545.00	64,545.00	2.02%
Description	Actual	Budget	Budget	Budget	FY 2016-17
Expenditure	FY 2015-16	FY 2016-17	Administrator's Recommended	Commission Approved	% Change From
			FY 2017-18	FY 2017-18	





				FY 2017-18	FY 2017-18	FY 2017-18
				Department's	Administrator's	Commission
Account	Revenue	FY 2015-16	FY 2016-17	Requested	Recommended	Approved
Number	Description	Actual	Budget	Budget	Budget	Budget
Hamboi	Boschphon	Hotaai	Daagot	Buagot	Daagot	Budgot
CHARGES F	OR SERVICES					
501 341390	OTHER	548.39	200.00	200.00	200.00	200.00
	SALE OF CHERT	178,863.50	100,000.00	75,000.00	75,000.00	75,000.00
TOTAL CHARG	GES FOR SERVICES	179,411.89	100,200.00	75,200.00	75,200.00	75,200.00
INVESTMENT						
	INTEREST REVENUES	686.97	250.00	500.00	500.00	500.00
TOTAL INVEST	TMENT INCOME	686.97	250.00	500.00	500.00	500.00
	NCING SOURCES OPERATING TRANSFER IN-GEN. FUND					
	R FINANCING SOURCES		-			
TOTAL OTTIL	T INVALORITO GOORGEO				ļ.	
USE OF RES	ERVES					
	USE OF RESERVES	-	119,515.00	109,812.00	110,645.00	110,645.00
TOTAL USE O	F RESERVES	-	119,515.00	109,812.00	110,645.00	110,645.00
TOTAL REVEN	IUES	180,098.86	219,965.00	185,512.00	186,345.00	186,345.00
EXPENDIT	URES					
				FY 2017-18	FY 2017-18	FY 2017-18
				Department's	Administrator's	Commission
	Expenditure	FY 2015-16	FY 2016-17	Requested	Recommended	Approved
Account	Experialitate			rioquodiou	rtocommichaca	, ippiorou
Account Number	Description	Actual	Budget	Budget	Budget	Budget

PERSONAL SERVICES

448	511100 REGULAR EMPLOYEES SALARIES	=	36,473.00	36,488.00	37,215.00	37,215.00
448	511101 REGULAR HOURLY EMPLOYEES	30,230.93	-	ı	1	-
448	511300 OVERTIME	218.54	510.00	500.00	510.00	510.00
448	511400 VACATION PAY	3,419.43	-	-	-	-
448	511500 SICK PAY	1,294.07	-	-	-	-
448	511600 HOLIDAY PAY	1,371.20	-	•	-	-
448	511700 LONGEVITY PAY	240.00	255.00	270.00	270.00	270.00
448	511900 OTHER PAY	-	-	-	-	-
448	512100 GROUP INSURANCE	17,063.30	21,220.00	21,645.00	21,645.00	21,645.00
448	512200 FICA CONTRIBUTIONS	2,289.79	2,988.00	2,990.00	3,049.00	3,049.00
448	512400 RETIREMENT CONTRIBUTIONS	1,851.12	1,819.00	1,819.00	1,856.00	1,856.00
TOTAL	PERSONAL SERVICES	57,978.38	63,265.00	63,712.00	64,545.00	64,545.00

EXPENDITURES

TOTAL EXPENDITURES

Account Expenditure FY 2015-16 FY 2016-17 Requested Recommended Approved Budget Recommended Purchased Security Requested Recommended Purchased Security Republic Purchased Security Requested Recommended Purchased Security Republic Purchased Recommended Purchased Recommended Purchased Recommended Purchased Recommended Purchased Recommended Purchased Purchased Recommended Purchased Purch							
Account Expenditure FY 2015-16 Budget					FY 2017-18	FY 2017-18	FY 2017-18
Number Description Actual Budget Budget Budget Budget Budget Budget Budget PURCHASED SERVICES					Department's	Administrator's	Commission
Number Description Actual Budget Budget Budget Budget Budget Budget Budget PURCHASED SERVICES	Account	Expenditure	FY 2015-16	FY 2016-17	Requested	Recommended	Approved
### \$21230 ENGINEERING	Number	·		Budget	•	Budget	• •
448 521230 ENGINEERING	7701771007		1 10101011	g.:		20090	
448	PURCHASI	ED SERVICES					
HAMB S22210 R&M-BULDINGS 746,99			-	450.00	14,000.00	14,000.00	14,000.00
448 522230 R&M-MACHINERY 15,099.27 59,050.00 15,000.00 15,000.00 15,000.00 16,000.00 1448 522250 R&M-VEHICLES 666.86 1,000.00	448 5213	07 OTHER TECHNICAL SERVICES	837.00	1,000.00	1,000.00	1,000.00	1,000.00
448 522250 RAM-VEHICLES 666.86 1,000.00 1,000.00 1,000.00 1,000.00 1,000.00 448 523201 COMMTELEPHONE 446.03 660.00 600.00 600.00 600.00 600.00 200.00	448 5222	10 R&M-BUILDINGS	746.99	1,500.00	1,500.00	1,500.00	1,500.00
448 \$23201 COMMTELEPHONE	448 5222	30 R&M-MACHINERY	15,099.27	59,050.00	15,000.00	15,000.00	15,000.00
448 523400 PRINTING AND BINDING 300.23 200.00 200.00 200.00 200.00 240.00			666.86	1,000.00	1,000.00	1,000.00	1,000.00
448 \$23870 BANK TRANSACTION FEES 72.99 100.00 100.00 100.00 100.00			446.03	600.00	600.00	600.00	600.00
18,169.37 63,900.00 33,400.00 33,400.00 33,400.00 33,400.00 33,400.00 33,400.00 33,400.00 33,400.00 33,400.00 33,400.00 33,400.00 33,400.00 33,400.00 33,400.00 33,400.00 33,400.00 33,400.00 3,000.00 3			300.23	200.00	200.00	200.00	200.00
SUPPLIES	448 5236	70 BANK TRANSACTION FEES	72.99	100.00	100.00	100.00	100.00
448 531110 OPERATIONAL SUPPLIES 2,683.57 900.00 1,500.	TOTAL PUR	CHASED SERVICES	18,169.37	63,900.00	33,400.00	33,400.00	33,400.00
448 531150 AUTOMOTIVE/MACHINERY SUPPLIES 14,034.02 16,500.00 8,000.00 8,000.00 8,000.00 448 531151 TIRES AND TUBES 701.32 3,000.00 3,000.00 3,000.00 1,000.00 448 531151 TIRES AND TUBES 701.32 3,000.00 1,000.00 1,000.00 448 531155 MOTOR OIL 403.15 1,000.00 1,000.00 1,000.00 448 531210 WATER/SEWER 2,876.45 3,000.00 3,000.00 3,000.00 448 531220 NATURAL GAS	SUPPLIES	AND THE ATTOMATON OF TH	0.000.57	000.00	4.500.00	4 500 00 1	4.500.00
448 531151 TIRES AND TUBES 701.32 3,000.00 3,000.00 3,000.00 3,000.00 448 531155 MOTOR OIL 403.15 1,000.00 1,000.00 1,000.00 1,000.00 1,000.00 448 531210 WATER/SEWER 2,876.45 3,000.00 3,000.00 3,000.00 3,000.00 3,000.00 3,000.00 3,000.00 3,000.00 448 531220 NATURAL GAS			,				
448 531155 MOTOR OIL 403.15 1,000.00 1,000.00 1,000.00 1,000.00 1,000.00 448 531210 WATER/SEWER 2,876.45 3,000.00 3,000.00 3,000.00 3,000.00 3,000.00 3,000.00 3,000.00 3,000.00 3,000.00 3,000.00 448 531220 ELECTRICITY 2,579.60 3,000.00 3,000.00 3,000.00 3,000.00 3,000.00 448 531270 GASOLINE/DIESEL 12,996.14 15,000.00 18,000.00 18,000.00 18,000.00 448 531702 SHOES/BOOTS 390.00 400.00 400.00 400.00 400.00 400.00 400.00 500.00 TOTAL SUPPLIES 36,664.25 42,800.00 38,400.00			,	,			,
448 531210 WATER/SEWER 2,876.45 3,000.00 3,000.00 3,000.00 3,000.00 3,000.00 448 531220 NATURAL GAS				-,	-,	-,	-,
448 531220 NATURAL GAS					,		
448 531230 ELECTRICITY 2,579.60 3,000.00 3,000.00 3,000.00 3,000.00 448 531270 GASOLINE/DIESEL 12,996.14 15,000.00 18,000.00 18,000.00 18,000.00 448 531702 SHOES/BOOTS 390.00 400.00 400.00 400.00 400.00 400.00 448 531703 SPECIAL GEAR 500.00 500.00 500.00 500.00			2,070.43	3,000.00	3,000.00	3,000.00	3,000.00
448 531270 GASOLINE/DIESEL 12,996.14 15,000.00 18,000.			2 570 60	3 000 00	3 000 00	3 000 00	3 000 00
448 531702 SHOES/BOOTS 390.00 400.00 400.00 400.00 400.00 400.00 448.00			,	,	,	,	
448 531703 SPECIAL GEAR - - 500.00 500.00 500.00 TOTAL SUPPLIES 36,664.25 42,800.00 38,400.00 38,400.00 38,400.00 TOTAL SUPPLIES 36,664.25 42,800.00 38,400.00 38,400.00 TOTAL DEPRECIATION - - - - - TOTAL DEPRECIATION - - - - TOTAL DEPRECIATION - - - - TOTAL OTHER COSTS - - - - TOTAL OTHER COSTS - - - - TOTAL OTHER COSTS - - - - TOTAL OTHER FINANCING USES - - - - 448 611000 OPERATING TRANSFER OUT - 50,000.00 50,000.00 50,000.00 50,000.00 448 611000 OPERATING TRANSFER OUT - 50,000.00 50,000.00 50,000.00 50,000.00 50,000.00 50,000.00 50,000.00 50,000.00 50,000.00 50,000.00 50,000.00 50,000.00 50,000.00 50,000.00 50,000.00 50,000.00 50,000.00 50,000.00 50,000.00 50,000.00 50,000.00 50,000.00 50,000.00 50,000.00 50,000.00 50,000.00 50,000.00 50,000.00 50,000.00 TOTAL OTHER COSTS - TOTAL OTHER COSTS - TOTAL OTHER FINANCING USES - TOTAL OTHER COSTS - TOTAL OTHER COSTS - TOTAL OTHER COSTS - TOTAL OTHER COSTS TOTAL OTHER COSTS - TOTAL OTHER COSTS - TOTAL OTHER COSTS - TOTAL OTHER COSTS - TOTAL OTHER COSTS -					,		
TOTAL SUPPLIES 36,664.25 42,800.00 38,400.00			-	-			500.00
A48 561000 DEPRECIATION			36.664.25	42.800.00			38,400.00
COTAL DEPRECIATION				_	_	- 1	_
OTHER COSTS 448			_	-	-	-	-
OTHER FINANCING USES 448 611000 OPERATING TRANSFER OUT - 50,000.00 50,000.00 50,000.00 50,000.00							
OTHER FINANCING USES 448 611000 OPERATING TRANSFER OUT - 50,000.00 50,000.00 50,000.00 50,000.00			-	-	-	-	-
448 611000 OPERATING TRANSFER OUT - 50,000.00 50,000.00 50,000.00 50,000.00	TOTAL OTH	ER COSTS	-	-	-	-	-
	OTHER FIN	NANCING USES					
	448 6110	00 OPERATING TRANSFER OUT	-	50,000.00	50,000.00	50,000.00	50,000.00
3,,,,,,,,,,,,,,,,,,,,,,,,,,,,,,,,,,,,,,			_		,	· ·	50,000.00
				,,,,,,,		,,,,,,,,,,,,,,,,,,,,,,,,,,,,,,,,,,,,,,,	,,,,,,,,,,,,,,,,,,,,,,,,,,,,,,,,,,,,,,,

112,812.00

219,965.00

185,512.00

186,345.00

186,345.00

FUND PROFILE

The Solid Waste Management Enterprise Fund is responsible for operating the county's 610.19 acre (162.62 permitted acres) Subtitle D municipal solid waste Redbone Ridges Landfill and maintaining the permanently closed 40 acre Harris Beamer landfill. This fund operates six manned collection sites located throughout the county and performs recycling services. The Board of County Commissioners approved a twenty year management agreement with Santek Environmental of Georgia to manage the Redbone Ridges Landfill, the six manned collection sites, and the recycling center beginning February 1, 2006. The term of the agreement was extended to forty years during November 2010. The closed Harris Beamer landfill will remain the responsibility of the county. This Fund generates revenue from host fees, closure fees, lease payments for county-owned equipment, and interest earnings.

STAFFING PLAN

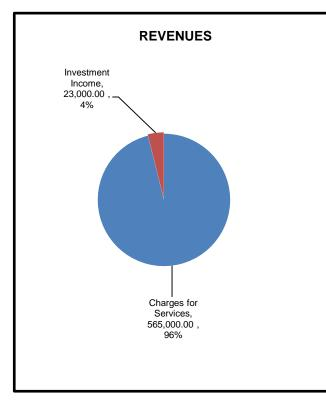
Position Title	FY 2015-16	FY 2016-17	FY 2017-18
No positions in this fund	-	1	-
TOTAL POSITIONS			-

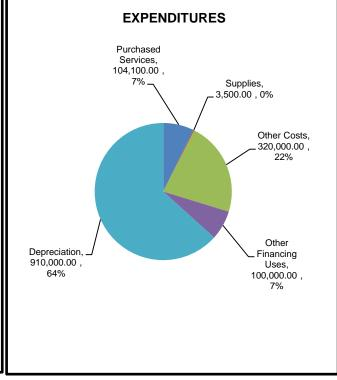
FY 2017-18 BUDGET HIGHLIGHTS

 Rental fee revenue decreased due to depreciation of county-owned equipment-\$15,000.

			FY 2017-18	FY 2017-18	
			Administrator's	Commission	% Change
Revenue	FY 2015-16	FY 2016-17	Recommended	Approved	From
Description	Actual	Budget	Budget	Budget	FY 2016-17
Charges for Services	293,954.76	565,000.00	565,000.00	565,000.00	0.00%
Investment Income	24,409.96	12,000.00	23,000.00	23,000.00	91.67%
Other Financing Sources	-	-	-	•	-
Use of Reserves	173,412.18	-	-	1	-
TOTAL REVENUES	491,776.90	577,000.00	588,000.00	588,000.00	1.91%

			FY 2017-18	FY 2017-18	
			Administrator's	Commission	% Change
Expenditure	FY 2015-16	FY 2016-17	Recommended	Approved	From
Description	Actual	Budget	Budget	Budget	FY 2016-17
Personal Services	-	-	-	-	-
Purchased Services	75,138.31	89,000.00	104,100.00	104,100.00	16.97%
Supplies	2,718.33	3,500.00	3,500.00	3,500.00	0.00%
Capital Outlay	-	-	-	-	-
Other Costs	313,920.26	240,000.00	320,000.00	320,000.00	33.33%
Other Financing Uses	100,000.00	100,000.00	100,000.00	100,000.00	0.00%
Total before NC Item	491,776.90	432,500.00	527,600.00	527,600.00	21.99%
Depreciation	883,902.11	970,000.00	910,000.00	910,000.00	-6.19%
TOTAL EXPENDITURES	1,375,679.01	1,402,500.00	1,437,600.00	1,437,600.00	2.50%





				FY 2017-18	FY 2017-18	FY 2017-18
				Department's	Administrator's	Commission
Account	Revenue	FY 2015-16	FY 2016-17	Requested	Recommended	Approved
Number	Description	Actual	Budget	Budget	Budget	Budget

CHARGES FOR SERVICES

540	344160 HOST FEES-SANTEK	293,954.76	275,000.00	290,000.00	290,000.00	290,000.00
540	344162 CLOSURE FEES-SANTEK	-	265,000.00	265,000.00	265,000.00	265,000.00
540	344164 RENTAL FEES-SANTEK	-	25,000.00	10,000.00	10,000.00	10,000.00
TOTAL	CHARGES FOR SERVICES	293,954.76	565,000.00	565,000.00	565,000.00	565,000.00

INVESTMENT INCOME

TOTAL	INVESTMENT INCOME	24,409.96	12,000.00	23,000.00	23,000.00	23,000.00
540	361000 INTEREST REVENUES	24,409.96	12,000.00	23,000.00	23,000.00	23,000.00

OTHER FINANCING SOURCES

540	390005 CAPITAL CONTRIBUTION REVENUE	-	ı	-	-	,
TOTAL	OTHER FINANCING SOURCES					

USE OF RESERVES

	USE OF RESERVES	173,412.18	-	-	-	-
TOTAL USE OF RESERVES		173,412.18	-	-		-

TOTAL REVENUES	491,776.90	577,000.00	588,000.00	588,000.00	588,000.00



EXPENDITURES

Account Expenditure Number Description	FY 2015-16 Actual	FY 2016-17 Budget	FY 2017-18 Department's Requested Budget	FY 2017-18 Administrator's Recommended Budget	FY 2017-18 Commission Approved Budget
PERSONAL SERVICES	7,0000.	Daugot	_ aagat	200901	2 a a got
	_	- 1	-	- 1	_
TOTAL PERSONAL SERVICES	-	-	-	-	-
PURCHASED SERVICES					
710 521202 AUDITING FEES	4,500.00	4,500.00	4,500.00	4,500.00	4,500.00
710 521505 ATTORNEY	- 04.750.04	10,000.00	15,000.00	15,000.00	15,000.00
710 521230 ENGINEERING 710 523570 HIGHWAY IMPACT FEES	61,758.31	64,400.00 600.00	75,000.00	75,000.00	75,000.00
710 523370 BANK TRANSACTION FEES	2,650.00	3,000.00	3,100.00	3,100.00	3,100.00
711 522310 RENTAL OF LAND & BLDGS	6,230.00	6,500.00	6,500.00	6,500.00	6,500.00
TOTAL PURCHASED SERVICES	75,138.31	89,000.00	104,100.00	104,100.00	104,100.00
SUPPLIES					
710 531210 WATER/SEWER	2,718.33	3,500.00	3,500.00	3,500.00	3,500.00
TOTAL SUPPLIES	2,718.33	3,500.00	3,500.00	3,500.00	3,500.00
CAPITAL OUTLAY	-	-	-	-	-
TOTAL CAPITAL OUTLAY	-	-	-	-	-
DEPRECIATION					
710 561000 DEPRECIATION	82,549.73	90,000.00	85,000.00	85,000.00	85,000.00
710 562000 AMORTIZATION 710 563000 DEPLETION RBR	72,975.61 728,376.77	80,000.00 800,000.00	75,000.00 750,000.00	75,000.00 750,000.00	75,000.00 750,000.00
TOTAL DEPRECIATION	883,902.11	970,000.00	910,000.00	910,000.00	910,000.00
OTHER COSTS		,			
710 575002 CLOSURE COSTS- RBR	172,369.44	100,000.00	175,000.00	175,000.00	175,000.00
710 575003 POST CLOSURE-HB	4,001.00	40,000.00	5,000.00	5,000.00	5,000.00
710 575004 POSTCLOSURE RBR TOTAL OTHER COSTS	137,549.82	100,000.00	140,000.00	140,000.00	140,000.00
OTHER FINANCING USES	313,920.26	240,000.00	320,000.00	320,000.00	320,000.00
THE STATE OF THE S	100,000.00	100,000.00	100,000.00	100,000.00	100,000.00
710 611019 OPERATING TRANSFER TO GEN FUND					
TOTAL OTHER FINANCING USES	100,000.00	100,000.00	100,000.00	100,000.00	100,000.00



CAPITAL PROJECT FUNDS

Capital Project Funds are used to account for financial resources that are used for the acquisition or construction of major capital facilities other than those financed by other funds. The county has three Capital Project Funds: SPLOST – Road Projects Fund, SPLOST – 2005 Projects Fund, and the SPLOST – 2012 Projects Fund.

<u>SPLOST – Road Projects Fund (323)</u> – this fund is used to account for the proceeds of the 1% SPLOST that was approved by the voters in November 2000 for a five year period effective April 1, 2001 through March 31, 2006 for existing road, street, and bridge purposes.

SPLOST – 2005 Projects Fund (325) – this fund is used to account for the proceeds of the 1% SPLOST that was approved by the voters in November 2005 for a six year period effective April 1, 2006 through March 31, 2012 to construct a new county justice center, fire station, courthouse repairs, road improvements, and allocations to the cities for their capital projects.

<u>SPLOST – 2012 Projects Fund (327)</u> – this fund is used to account for the proceeds of the 1% SPLOST that was approved by the voters in November 2011 for a six year period effective April 1, 2012 through March 31, 2018 to improve various county facilities and allocations to the cities for their capital projects.

FUND PROFILE

A referendum was held during November 2000 to determine if the county voters wanted to increase the sales tax from six percent to seven percent for a five year period to raise \$17,500,000 for recreational facilities and \$17,500,000 for existing road, street, and bridge purposes. During that referendum, a total of 11,149 citizens voted – 6,054 (54%) for the SPLOST and 5,095 (46%) against the SPLOST. At the time of the referendum, the county had 20,259 active voters. Therefore, the referendum had a 55% voter turnout rate. Since the referendum was approved, the SPLOST went into effect on April 1, 2001 and was in effect until March 31, 2006. The county received 65%, Calhoun received 23%, and the other four cities each received 3% of the proceeds.

STAFFING PLAN

Position Title	FY 2015-16	FY 2016-17	FY 2017-18
No positions in this fund	-	-	-
TOTAL POSITIONS	-		

FY 2017-18 BUDGET HIGHLIGHTS

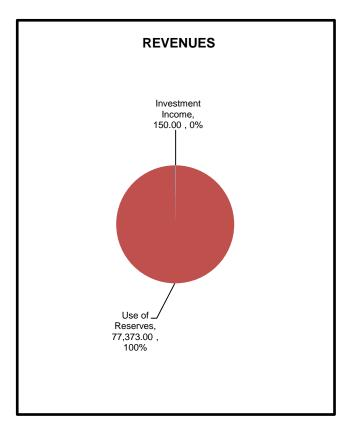
No significant change from the previous year budget.

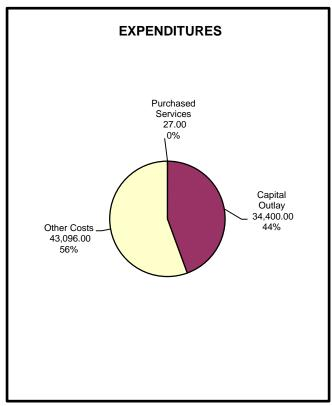
SUMMARY OF REVENUES

Devenue	EV 2045 40	EV 2040 47	FY 2017-18 Administrator's	FY 2017-18 Commission	% Change
Revenue	FY 2015-16	FY 2016-17	Recommended	Approved	From
Description	Actual	Budget	Budget	Budget	FY 2016-17
Taxes	-	•	-	•	-
Intergovernmental	-	-	-	-	-
Investment Income	234.55	100.00	150.00	150.00	50.00%
Use of Reserves	-	76,757.00	77,373.00	77,373.00	0.80%
TOTAL REVENUES	234.55	76,857.00	77,523.00	77,523.00	0.87%

SUMMARY OF EXPENDITURES

			FY 2017-18	FY 2017-18	
			Administrator's	Commission	% Change
Expenditure	FY 2015-16	FY 2016-17	Recommended	Approved	From
Description	Actual	Budget	Budget	Budget	FY 2016-17
Purchased Services	25.50	27.00	27.00	27.00	0.00%
Capital Outlay	-	33,734.00	34,400.00	34,400.00	1.97%
Other Costs	-	43,096.00	43,096.00	43,096.00	0.00%
Other Financing Uses	-	-	-	-	-
TOTAL EXPENDITURES	25.50	76,857.00	77,523.00	77,523.00	0.87%





REVENUES

Account Number	Revenue Description	FY 2015-16 Actual	FY 2016-17 Budget	FY 2017-18 Department's Requested Budget	FY 2017-18 Administrator's Recommended Budget	FY 2017-18 Commission Approved Budget
TAXES			-	<u> </u>		
TOTAL TAXES		-	-	_	-	-
INTERGOVER	RNMENTAL					
TOTAL INTERG	GOVERNMENTAL	-	-		-	-
INVESTMENT	INCOME					
	INTEREST REVENUES MENT INCOME	234.55 234.55	100.00 100.00	150.00 150.00	150.00 150.00	150.00 150.00
USE OF RES						
TOTAL USE OF	USE OF RESERVES FRESERVES	-	76,757.00 76,757.00	77,373.00 77,373.00	77,373.00 77,373.00	77,373.00 77,373.00
TOTAL REVEN	UES	234.55	76,857.00	77,523.00	77,523.00	77,523.00

EXPENDITURES

				FY 2017-18	FY 2017-18	FY 2017-18
				Department's	Administrator's	Commission
Account	Expenditure	FY 2015-16	FY 2016-17	Requested	Recommended	Approved
Number	Description	Actual	Budget	Budget	Budget	Budget
PURCHASED						
	BANK TRANSACTION FEES	25.50	27.00	27.00	27.00	27.00
TOTAL PURCH	ASED SERVICES	25.50	27.00	27.00	27.00	27.00
CAPITAL OU	TLAY					
	C.O. OTHER	•	33,734.00	34,400.00	34,400.00	34,400.00
TOTAL CAPITA	L OUTLAY		33,734.00	34,400.00	34,400.00	34,400.00
OTHER COST	rs					
	CITY OF PLAINVILLE	-	7,214.00	7,214.00	7,214.00	7,214.00
	CITY OF RANGER	-	35,882.00	35,882.00	35,882.00	35,882.00
TOTAL OTHER	COSTS	-	43,096.00	43,096.00	43,096.00	43,096.00
OTHER FINAL	NCING USES					
		-	-	-	-	-
TOTAL OTHER	FINANCING USES	-	-	-	-	-
TOTAL EXPEN	DITURES	25.50	76,857.00	77,523.00	77,523.00	77,523.00

FUND PROFILE

A referendum was held November 2005 to determine if the county voters wanted to continue the 1% Special Purpose Local Option Sales Tax for a six year period. The tax would raise approximately \$51.3 million dollars for a new county justice center, fire station, courthouse repairs, road improvements, and city projects. The referendum was approved by the voters with a vote of 3,512 (83%) in the affirmative and 708 (17%) in the negative. The SPLOST went into effect on April 1, 2006 and was in effect until March 31, 2012.

STAFFING PLAN

Position Title	FY 2015-16	FY 2016-17	FY 2017-18
No positions in this fund	-	-	-
TOTAL POSITIONS		-	

FY 2017-18 BUDGET HIGHLIGHTS

• All 2005 SPLOST projects have been completed and the excess proceeds have been applied to the Series 2008 debt for the Judicial Center - \$505,871.



Gordon County Fire Station Number 5

SUMMARY OF REVENUES

			FY 2017-18	FY 2017-18	
			Administrator's	Commission	% Change
Revenue	FY 2015-16	FY 2016-17	Recommended	Approved	From
Description	Actual	Budget	Budget	Budget	FY 2016-17
Taxes	•	ı	-	ı	-
Intergovernmental	•	ı	-	ı	-
Investment Income	1,960.46	500.00	-	ı	-100.00%
Miscellaneous	•	ı	-	ı	-
Other Financing Sources	•	ı	-	ı	-
Use of Reserves	580,867.64	505,521.00	-		-100.00%
TOTAL REVENUES	582,828.10	506,021.00	-	-	-100.00%

SUMMARY OF EXPENDITURES

			FY 2017-18	FY 2017-18	
			Administrator's	Commission	% Change
Expenditure	FY 2015-16	FY 2016-17	Recommended	Approved	From
Description	Actual	Budget	Budget	Budget	FY 2016-17
Purchased Services	228.10	150.00	-	1	-100.00%
Supplies	-	-	-	-	-
Capital Outlay	-	ı	-	ı	-
Other Costs	-	ı	-	ı	-
Debt Service	582,600.00	505,871.00	-	ı	-100.00%
Other Financing Uses	-		-	1	-
TOTAL EXPENDITURES	582,828.10	506,021.00	-	-	-100.00%

REVENUES

				FY 2017-18	FY 2017-18 Administrator's	FY 2017-18 Commission
Account	Revenue	FY 2015-16	FY 2016-17	Department's Requested	Recommended	Approved
Number	Description	Actual		Budget	Budget	Budget
Number	Description	Actual	Budget	Buagei	Buagei	Биадег
TAXES						
	2005-SPLOST REVENUE	-	-	=	-	-
TOTAL TAXES		-	-	•	-	-
INTERGOVE						
	CITY OF CALHOUN	-	-	-	-	-
TOTAL INTERC	GOVERNMENTAL	-	-	-	-	-
INVESTMENT						
	INTEREST REVENUES	1,960.46	500.00	-	-	-
TOTAL INVEST	MENT INCOME	1,960.46	500.00	-	-	-
MISCELLANE	EOUS					
TOTAL MISCEI	LANGOUS	-	-	-	-	-
TOTAL WISCEI	LLANEOUS	-	-	-	-	-
OTHER FINA	NCING SOURCES					
		-	-	-	-	-
TOTAL OTHER	FINANCING SOURCES	-	-	-	-	-
USE OF RES	ERVES					
	USE OF RESERVES/LOAN	580,867.64	505,521.00	-	-	-
TOTAL USE OF	RESERVES	580,867.64	505,521.00	-	-	-
TOTAL REVEN	UES	582,828.10	506,021.00	-	-	-

EXPENDITURES

Account Number	Expenditure Description	FY 2015-16 Actual	FY 2016-17 Budget	FY 2017-18 Department's Requested Budget	FY 2017-18 Administrator's Recommended Budget	FY 2017-18 Commission Approved Budget
PURCHASED	SERVICES		<u> </u>	<u> </u>		-
	BANK TRANSACTION FEES	228.10	150.00	-	-	-
TOTAL PURCH	IASED SERVICES	228.10	150.00	-	-	-
SUPPLIES						
		-	-	-	-	-
TOTAL SUPPL	IES	-	-	-	-	-
CAPITAL OU	TLAY					
	C.OCOURTHOUSE	-	-	-	-	-
	C.OROADS	-	-	-	-	-
TOTAL CAPITA	AL OUTLAY	-	-	-	-	-
OTHER COST	τς					
		-	-	-	-	-
TOTAL OTHER	COSTS	-	-	-	-	-
DEBT SERVI	CE					
325 581203	PRINCIPAL-CAP LEASE-ACCG	340,000.00	355,000.00	-	-	-
325 582023 TOTAL DEBT S	INTEREST-CAP LEASE-ACCG	242,600.00 582,600.00	150,871.00 505,871.00	-	-	-
TOTAL DEBT S	BERVICE	582,600.00	505,871.00	-	-	-
OTHER FINA	NCING USES					
	OPERATING TRANSFER TO GEN FUND	-	-	-	-	-
	TRANSFER TO GF (TRUST ACCT)	-	-	-	-	-
TOTAL OTHER	FINANCING USES	-	-	-	-	-
TOTAL EXPEN	DITURES	582,828.10	506,021.00	-	-	-

FUND PROFILE

A referendum was held during November 2011 to determine if the county voters wanted to continue the 1% Special Purpose Local Option Sales Tax for a six year period to raise \$51.6M to improve various county facilities and allocate funds to the cities for their capital projects. During that referendum, a total of 2,995 citizens voted – 2,069 (69%) for the SPLOST and 926 (31%) against the SPLOST. At the time of the referendum, the county had 23,464 registered voters. Therefore, the referendum had a 13% voter turnout rate. Since the referendum was approved and the county had intergovernmental agreements with four cities, the SPLOST went into effect on April 1, 2012 and will be in effect until March 31, 2018.

STAFFING PLAN

Position Title	FY 2015-16	FY 2016-17	FY 2017-18
No positions in this fund	-	-	-
TOTAL POSITIONS	-		-

FY 2017-18 BUDGET HIGHLIGHTS

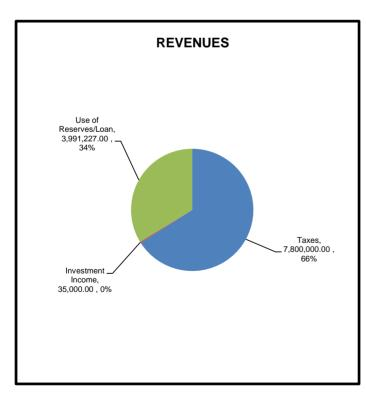
- Courthouse and courthouse annex renovations planning \$4,000,000.
- Continue the installation of fire hydrants throughout the county \$300,000.
- Continue planning for construction of health department building \$500,000.
- Animal Shelter facility construction \$1,200,000.
- Purchase a pick-up truck (\$30,000), heavy duty truck (\$32,000), water truck (\$49,500), and two mower attachments (\$38,500) \$150,000.
- Purchase fire trucks and equipment \$2,500,000.
- Allocate funds to the cities for their projects \$1,205,328.
- Transfer to the General Fund to pay for part of the annual Road Improvement Program \$1,865,899.

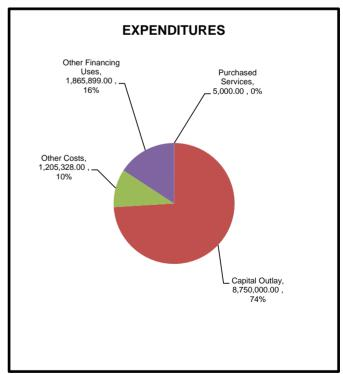
SUMMARY OF REVENUES

			FY 2017-18	FY 2017-18	
			Administrator's	Commission	% Change
Revenue	FY 2015-16	FY 2016-17	Recommended	Approved	From
Description	Actual	Budget	Budget	Budget	FY 2016-17
Taxes	7,925,267.20	7,720,000.00	7,800,000.00	7,800,000.00	1.04%
Intergovernmental	ı	ı	-	ı	-
Investment Income	38,347.12	20,000.00	35,000.00	35,000.00	75.00%
Miscellaneous	ı	ı	-	ı	-
Other Financing Sources	ı	ı	-	ı	-
Use of Reserves/Loan	-	2,246,416.00	3,991,227.00	3,991,227.00	77.67%
TOTAL REVENUES	7,963,614.32	9,986,416.00	11,826,227.00	11,826,227.00	18.42%

SUMMARY OF EXPENDITURES

			FY 2017-18	FY 2017-18	
			Administrator's	Commission	% Change
Expenditure	FY 2015-16	FY 2016-17	Recommended	Approved	From
Description	Actual	Budget	Budget	Budget	FY 2016-17
Purchased Services	4,146.26	4,000.00	5,000.00	5,000.00	25.00%
Supplies	•	ı	-	ı	-
Capital Outlay	1,987,478.38	6,750,000.00	8,750,000.00	8,750,000.00	29.63%
Other Costs	3,751,050.49	1,205,328.00	1,205,328.00	1,205,328.00	0.00%
Debt Service	•	ı	-	ı	-
Other Financing Uses	2,112,549.00	2,027,088.00	1,865,899.00	1,865,899.00	-7.95%
TOTAL EXPENDITURES	7,855,224.13	9,986,416.00	11,826,227.00	11,826,227.00	18.42%





REVENUES

Account Revenue FY 2015-16 FY 2016-17 Requested Budget Budget					FY 2017-18	FY 2017-18	FY 2017-18
Account Number Revenue Description Revenue Number Revenue Description Requested Budget Recommended Bud							Commission
Number Description Actual Budget Budget Budget Budget Budget Budget	Account	Revenue	FY 2015-16	FY 2016-17			Approved
327 313204 2012-SPLOST REVENUE 7,925,267.20 7,720,000.00 7,800,000.00	Number	Description	Actual	Budget		Budget	
327 313204 2012-SPLOST REVENUE 7,925,267.20 7,720,000.00 7,800,000.00		·					<u> </u>
TOTAL TAXES	TAXES						
INTERGOVERNMENTAL		2012-SPLOST REVENUE	· · · · · · · · · · · · · · · · · · ·				7,800,000.00
TOTAL INTERGOVERNMENTAL	TOTAL TAXES		7,925,267.20	7,720,000.00	7,800,000.00	7,800,000.00	7,800,000.00
INVESTMENT INCOME 38,347.12 20,000.00 35,000.0	INTERGOVER	RNMENTAL					
INVESTMENT INCOME 38,347.12 20,000.00 35,000.0	T0T41 NITED 6		-	-	-	-	-
327 361000 INTEREST REVENUES 38,347.12 20,000.00 35,000.00 35,000.00 35,000.00 TOTAL INVESTMENT INCOME 38,347.12 20,000.00 35,000.00 35,000.00 35,000.00 MISCELLANEOUS	TOTAL INTERG	GOVERNMENTAL	-	-	-	-	-
TOTAL INVESTMENT INCOME 38,347.12 20,000.00 35,000.00 35,000.00 35,000.00 MISCELLANEOUS	INVESTMENT	INCOME					
MISCELLANEOUS							35,000.00
TOTAL MISCELLANEOUS	TOTAL INVEST	MENT INCOME	38,347.12	20,000.00	35,000.00	35,000.00	35,000.00
TOTAL MISCELLANEOUS	MISCELLANE	EOUS					
OTHER FINANCING SOURCES			-	-	-	-	-
TOTAL OTHER FINANCING SOURCES	TOTAL MISCEL	LANEOUS	-	-	-	-	-
TOTAL OTHER FINANCING SOURCES	OTHER FINAL	NCING SOURCES					
USE OF RESERVES - 2,246,416.00 3,991,227.00 3,991,227.00 3,991,227.00 TOTAL USE OF RESERVES - 2,246,416.00 3,991,227.00 3,991,227.00 3,991,227.00			-	-	-	-	-
- 2,246,416.00 3,991,227.00 3,991,227.00 3,991,227.00 TOTAL USE OF RESERVES - 2,246,416.00 3,991,227.00 3,991,227.00 3,991,227.00 3,991,227.00	TOTAL OTHER	FINANCING SOURCES	-	-	-	-	-
TOTAL USE OF RESERVES - 2,246,416.00 3,991,227.00 3,991,227.00 3,991,227.00	USE OF RESI	ERVES					
			-	2,246,416.00	3,991,227.00	3,991,227.00	3,991,227.00
	TOTAL USE OF	RESERVES	-	2,246,416.00	3,991,227.00	3,991,227.00	3,991,227.00
TOTAL REVENUES 7,963,614.32 9,986,416.00 11,826,227.00 11,826,227.00 11,826,227.00	TOTAL REVEN	UES	7,963,614.32	9,986,416.00	11,826,227.00	11,826,227.00	11,826,227.00

EXPENDITURES

TOTAL EXPENDITURES

				FY 2017-18	FY 2017-18	FY 2017-18
				Department's	Administrator's	Commission
Account	Expenditure	FY 2015-16	FY 2016-17	Requested	Recommended	Approved
Number	Description	Actual	Budget	Budget	Budget	Budget
Number	Description	Actual	Buuget	Budget	Duuget	Duaget
PURCHASED	SERVICES					
	BANK TRANSACTION FEES	4,146.26	4,000.00	5,000.00	5,000.00	5,000.00
TOTAL PURCH	IASED SERVICES	4,146.26	4,000.00	5,000.00	5,000.00	5,000.00
SUPPLIES						
		-	-	-	-	-
TOTAL SUPPL	IES	-	-	-	-	-
CAPITAL OU						
	C.OSENIOR CITIZENS CENTER	-	-	50,000.00	50,000.00	50,000.00
	C.OBROOKSHIRE	-	-	50,000.00	50,000.00	50,000.00
	C.OFIRE STATION	1,007,979.40	2,500,000.00	2,500,000.00	2,500,000.00	2,500,000.00
	C.OCOURTHOUSE	687.85	3,000,000.00	4,000,000.00	4,000,000.00	4,000,000.00
	C.OPARKING DECK	17,418.13	-	-	-	-
	C.OHEALTH DEPT	-	500,000.00	500,000.00	500,000.00	500,000.00
	C.OANIMAL SHELTER	-	-	1,200,000.00	1,200,000.00	1,200,000.00
	C.OFIRE HYDRANTS	400,000.00	400,000.00	300,000.00	300,000.00	300,000.00
	C.O. ROADS C.O. SHERIFF PATROL CARS	- E64 202 00	350,000.00	150,000.00	150,000.00	150,000.00
	C.OPUBLIC SAFETY-COMMUNICATIONS	561,393.00	-	•	-	
TOTAL CAPITA		1,987,478.38	6,750,000.00	8,750,000.00	8,750,000.00	8,750,000.00
OTHER COST	τs	, ,	, ,	, ,		
	CITY OF CALHOUN	1,586,688.39	1,055,186.00	1,055,186.00	1,055,186.00	1,055,186.00
	CITY OF RESACA CITY OF PLAINVILLE	58,447.05 35,068.23	47,488.00 28,493.00	47,488.00 28,493.00	47,488.00 28,493.00	47,488.00 28,493.00
	CITY OF FLAINVILLE CITY OF FAIRMOUNT	88,407.18	74,161.00	74,161.00	74,161.00	74,161.00
	C.O. PETERS STREET	1,982,439.64	74,101.00	74,101.00	74,101.00	74,101.00
	LIBRARY EXPANSION	1,302,433.04	-	-	_	
TOTAL OTHER		3,751,050.49	1,205,328.00	1,205,328.00	1,205,328.00	1,205,328.00
DEBT SERVI	CE					
		-	-	-	-	-
TOTAL DEBT S	SERVICE	-	-	-	-	-
OTHER FINA	NCING USES					
327 611019	OPERATING TRANSFER TO GEN FUND	2,112,549.00	2,027,088.00	1,865,899.00	1,865,899.00	1,865,899.00
	FINANCING USES	2,112,549.00	2,027,088.00	1,865,899.00	1,865,899.00	1,865,899.00
		, , , , , , ,	, , , , , , , , , ,	, ,,,,,,,,,,,,,,,,,,,,,,,,,,,,,,,,,,,,,	, ,,,,,,,,,,,,,,,,,,,,,,,,,,,,,,,,,,,,,	, ,

7,855,224.13

9,986,416.00

11,826,227.00 11,826,227.00

11,826,227.00



LONG TERM DEBT SCHEDULE

LONG TERM DEBT

DFACS BUILDING LONG TERM DEBT

	Acquisition	Fiscal			
Facility Type	Date	Year Due	Principal	Interest	Total
DFACS Building for the Gordon	3-08	2017-18	188,397.30	122,502.59	310,899.89
County Public Purpose		2018-19	197,880.21	113,022.15	310,902.36
Corporation. Bank of America		2019-20	207,840.53	103,064.54	310,905.07
@4.92%. Paid by State of		2020-21	218,302.18	92,605.72	310,907.90
Georgia through the General		2021-22	229,290.43	81,620.44	310,910.87
Fund – 100100.		2022-23	240,831.80	70,082.23	310,914.03
		2023-24	252,954.07	57,963.24	310,917.31
		2024-25	265,686.58	45,234.20	310,920.78
		2025-26	279,059.85	31,864.48	310,924.33
		2026-27	293,106.40	17,821.79	310,928.19
		2027-28	201,853.12	3,724.20	205,577.32
Total			2,575,202.47	739,505.58	3,314,708.05

JUSTICE CENTER LONG TERM DEBT

	Acquisition	Fiscal			
Facility Type	Date	Year Due	Principal	Interest	Total
Sheriff's Administration Offices	1-30-08	2017-18	370,000.00	22,800.00	392,800.00
and equipment at the Justice		2018-19	385,000.00	7,700.00	392,700.00
Center. ACCG/Bank of America					
@ 3.5% Paid by General Fund					
– 421 .					
Total			755,000.00	30,500.00	785,500.00

JUSTICE CENTER 2016 REFUNDING - LONG TERM DEBT

	Acquisition	Fiscal			
Facility Type	Date	Year Due	Principal	Interest	Total
2016 Bond Refunding for	12-22-16	2017-18	-	91,530.00	91,530.00
Sheriff's Administration Offices		2018-19	-	91,530.00	91,530.00
and equipment at the Justice		2019-20	370,000.00	87,349.00	457,349.00
Center. ACCG/Bank of America		2020-21	375,000.00	78,930.50	453,930.50
@ 2.260% Paid by General		2021-22	380,000.00	70,399.00	450,399.00
Fund – 421.		2022-23	390,000.00	61,698.00	451,698.00
		2023-24	400,000.00	52,771.00	452,771.00
		2024-25	410,000.00	43,618.00	453,618.00
		2025-26	420,000.00	34,239.00	454,239.00
		2026-27	425,000.00	24,690.50	449,690.50
		2027-28	435,000.00	14,972.50	449,972.50
		2028-29	445,000.00	5,028.50	450,028.50
Total			4,050,000.00	656,756.00	4,706,756.00

LONG TERM DEBT

BB&T 2016 REFUNDING - LONG TERM DEBT

	Acquisition	Fiscal			
Facility Type	Date	Year Due	Principal	Interest	Total
2016 Bond Refunding for BB&T	12-22-16	2017-18	90,000.00	29,719.00	119,719.00
Building (Gordon County		2018-19	90,000.00	27,685.00	117,685.00
Government Plaza).		2019-20	90,000.00	25,651.00	115,651.00
Gordon County Public Facilities		2020-21	105,000.00	23,447.50	128,447.50
Authority @ 2.260%, Paid by		2021-22	105,000.00	21,074.50	126,074.50
General Fund – 100100.		2022-23	105,000.00	18,701.50	123,701.50
		2023-24	100,000.00	16,385.00	116,385.00
		2024-25	100,000.00	14,125.00	114,125.00
		2025-26	105,000.00	11,808.50	116,808.50
		2026-27	120,000.00	9,266.00	129,266.00
		2027-28	115,000.00	6,610.50	121,610.50
		2028-29	115,000.00	4,011.50	119,011.50
		2029-30	115,000.00	1,412.50	116,412.50
		2030-31	5,000.00	56.50	5,056.50
Total		1,360,000.00	209,954.00	1,569,954.00	

TOTAL DEBT PAYMENTS FOR FY 2017-18

Principal	Interest	Total	
648,397.30	266,551.59	914,948.89	

TOTAL DEBT OUTSTANDING

Principal	Interest	Total		
8,740,202.47	1,636,715.58	10,376,918.05		

DEBT PER CAPITA

\$10,376,918.05 / 56,928 = \$182



FIVE YEAR CAPITAL IMPROVEMENT PROGRAM FY 2017-18 to FY 2021-22

FIVE YEAR CIP - FY 2017-18

	New or		Estimated	Funding
Capital Item	Replacement	Department	Cost	Source
2018 Proposed SPLOST	N	SPLOST 2018	900,000	SPLOST-
Subject to Voter Approval				2018
Fire Hydrant Installation	N	Fire Department	300,000	SPLOST-
		(207)		2012
Courthouse & Annex Renovation	R	SPLOST-2012	4,000,000	SPLOST-
Construction		(327)		2012
Health Department Facility	R	SPLOST-2012	500,000	SPLOST-
Planning		(327)		2012
Animal Shelter Facility Design	R	SPLOST-2012	1,200,000	SPLOST-
and Construction		(327)		2012
Senior Citizens Center Expansion	R	SPLOST-2012	50,000	SPLOST-
Design and Construction		(327)		2012
Brookshire Park Improvement	N	SPLOST-2012	50,000	SPLOST-
Design and Construction		(327)		2012
Annual Road Improvement	R	Public Works Dept.	1,865,899	SPLOST-
Program		(431)		2012
Annual LMIG Road Program	R	Public Works Dept	734,101	Georgia DOT
		(431)		
Pick-Up Truck, Heavy Duty Truck,	R	Public Works Dept.	150,000	SPLOST-
Water Truck, & Two Mower		(431)		2012
Attachments				
Fire Trucks & Equipment	R	Fire Department	2,500,000	SPLOST-
Purchases		(207)		2012
3 Vehicles	R	Sheriff's Department	90,000	General Fund
		(420)		
Vehicle	R	Building Inspection	26,000	General Fund
		(425)		
Minivan	R	Senior Citizens	23,000	General Fund
		Center		
		(440)		
Vehicle	R	Magistrate Court	23,500	General Fund
		(407)		
Pick-Up Truck	R	Parks and Recreation	28,000	General Fund
•		(454)	, ,	
Total Cost for FY 2017-18			12,440,500	

FIVE YEAR CIP - FY 2018-19

	New or		Estimated	Funding
Capital Item	Replacement	Department	Cost	Source
2018 Proposed SPLOST	N	SPLOST 2018	6,200,000	SPLOST
Subject to Voter Approval				2018
Fire Hydrant Installation	N	Fire Department	100,000	SPLOST-
		(207)		2012
Courthouse & Annex Renovation	R	SPLOST-2012	5,000,000	SPLOST-
Construction		(327)		2012
Health Department Facility	R	SPLOST-2012	1,400,000	SPLOST-
Design and Construction		(327)		2012
Brookshire Park Improvement	N	SPLOST-2012	200,000	SPLOST-
Design and Construction		(327)		2102
Senior Citizens Center Expansion	N	SPLOST-2012	250,000	SPLOST-
Design and Construction		(327)		2012
Animal Shelter Facility Design	R	SPLOST-2012	285,062	SPLOST-
and Construction		(327)		2012
Annual Road Improvement	R	Public Works Dept.	722,499	SPLOST-
Program		(431)	,	2012
Annual LMIG Road Program	R	Public Works Dept	570,000	Georgia DOT
· · · · · · · · · · · · · · · · · · ·		(431)	21 2,222	5 5 5 1 g.u. = 5 1
2 Vehicles	R	Fire Dept.	87,500	Fire Fund
		(207)	0.,000	
Vehicle	R	Magistrate Court	25,000	General Fund
Vollidio	11	(407)	20,000	Contoral Faria
Cisco Switches & Routers	R	IT Dept	44,000	General Fund
Olsco Switches & Routers	IX	(411)	44,000	Ochicial i dila
Vehicle	R	Juvenile Court	34,000	General Fund
Vernoie	IX	(405)	34,000	Ocherai i una
Console Furniture	R	911 Center	69,000	General Fund
Console i difficare	IX	(445)	03,000	General Fund
Vehicle	R	911 Center	25,000	General Fund
Vernoie	IX	(445)	23,000	General Fund
Vehicle	R	Tax Assessor	20,775	General Fund
Verlicie	IX	(416)	20,773	General Fund
Mini-Bus	N	Extension Service	50,000	General Fund
Will II-Dus	IN	(417)	50,000	General Fund
Vehicle	R	, ,	30,000	General Fund
Verlicie	ĸ	Coroner	30,000	General Fund
Vohiolo	R	(418)	20.000	Conord Fund
Vehicle	ĸ	Code Compliance	30,000	General Fund
Diale Lla Truale	D	(429)	20.500	Conord Fire
Pick-Up Truck	R	Salacoa Creek Park	28,500	General Fund
Master Dien fan Dari	k 1	(452)	00.000	0
Master Plan for Park	N	Salacoa Creek Park	30,000	General Fund
		(452)		
Master Plan for Park	N	Parks and Recreation	150,000	General Fund
		(454)		
Light 1 Baseball Field and 2	N	Parks and Recreation	490,000	General Fund
Soccer Fields		(454)		
Total Cost for FY 2018-19			15,841,336	

FIVE YEAR CIP - FY 2019-20

	New or	5	Estimated	Funding
Capital Item	Replacement	Department	Cost	Source
2018 Proposed SPLOST	N	SPLOST 2018	6,200,000	SPLOST
Subject to Voter Approval				2018
Courthouse & Annex Renovation	R	SPLOST-2012	2,948,063	SPLOST-
Construction		(327)		2012
Health Department Facility	R	SPLOST-2012	1,300,000	SPLOST-
Design and Construction		(327)		2012
Brookshire Park Improvement	N	SPLOST-2012	150,000	SPLOST-
Design and Construction		(327)		2102
Senior Citizens Center Expansion	N	SPLOST-2012	200,000	SPLOST-
Design and Construction		(327)		2012
Annual LMIG Road Program	R	Public Works Dept	570,000	Georgia DOT
		(431)		_
New Dock for Boats	R	Salacoa Creek Park	25,000	General Fund
		(452)		
Pick-Up Truck	R	Parks and Recreation	30,000	General Fund
		(454)		
Total Cost for FY 2019-20		·	11,423,063	

FIVE YEAR CIP - FY 2020-21

	New or		Estimated	Funding
Capital Item	Replacement	Department	Cost	Source
2018 Proposed SPLOST	N	SPLOST 2018	6,200,000	SPLOST
Subject to Voter Approval				2018
Annual LMIG Road Program	R	Public Works Dept. (431)	570,000	Georgia DOT
Total Cost for FY 2020-21			6,770,000	

FIVE YEAR CIP - FY 2021-22

	New or		Estimated	Funding
Capital Item	Replacement	Department	Cost	Source
2018 Proposed SPLOST	N	SPLOST 2018	6,200,000	SPLOST
Subject to Voter Approval				2018
Annual LMIG Road Program	R	Public Works Dept.	570,000	Georgia DOT
_		(431)		_
Pick-Up Truck	R	Parks and Recreation	35,000	General Fund
		(454)		
Total Cost for FY 2021-22			6,805,000	

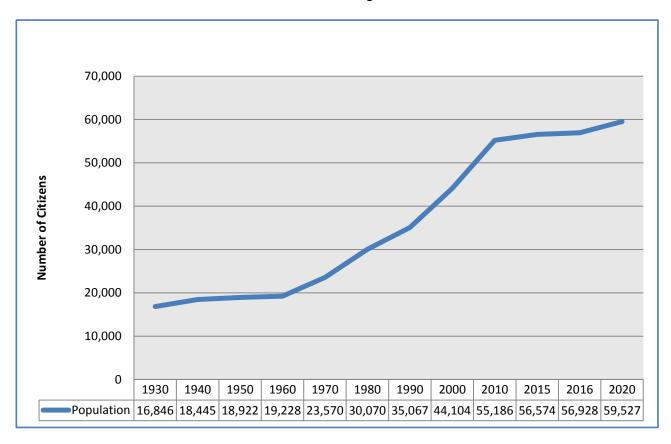




STATISTICAL INFORMATION

County Population

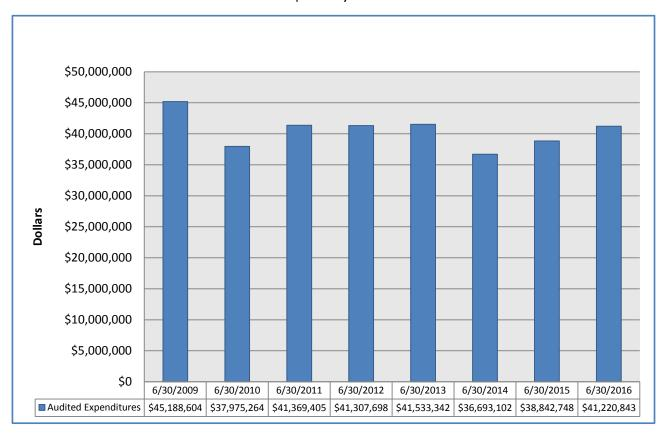
Including the Cities of Calhoun, Fairmount, Plainville, Resaca, & Ranger



Calendar Y	′ear	Population
1930	_	16,846
1940		18,445
1950		18,922
1960		19,228
1970		23,570
1980		30,070
1990		35,067
2000		44,104
2010		55,186
2015		56,574
2016		56,928
2020	estimate	59,527

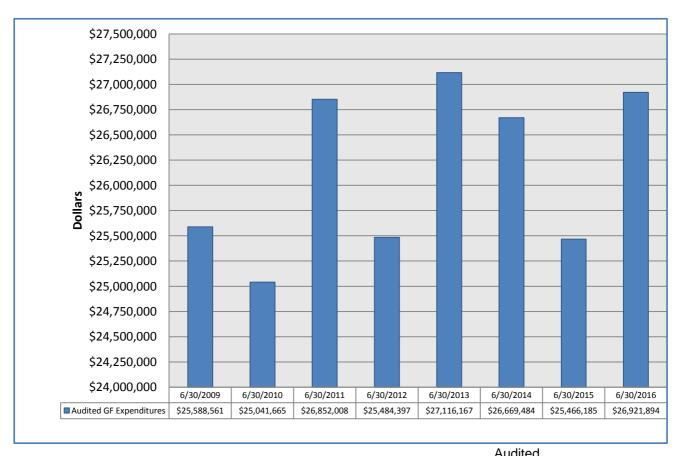
Annual Audited Expenditures

Audited Expenditures for the General, Special Revenue, Debt Service, and Capital Projects Funds



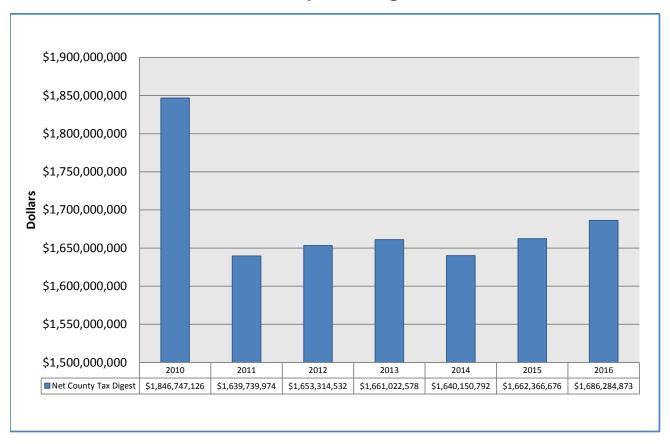
Fiscal Year	<u>Audited</u>	d Expenditures
6/30/2009	\$	45,188,604
6/30/2010	\$	37,975,264
6/30/2011	\$	41,369,405
6/30/2012	\$	41,307,698
6/30/2013	\$	41,533,342
6/30/2014	\$	36,693,102
6/30/2015	\$	38,842,748
6/30/2016	\$	41,220,843

Audited General Fund Expenditures



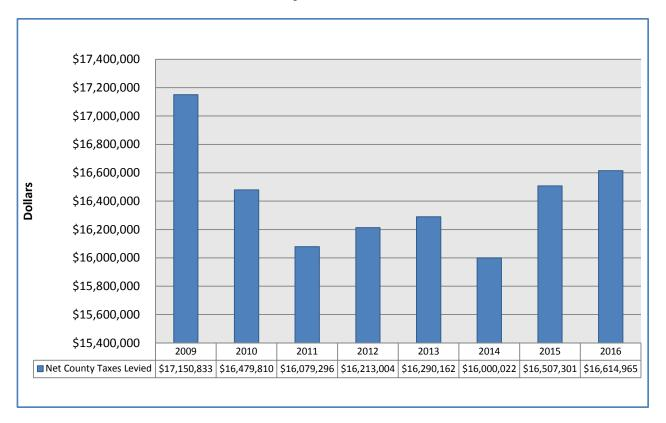
	Audited	
Fiscal Year	General Fund Expe	nditures
6/30/2009	\$ 25,588	,561
6/30/2010	\$ 25,041	,665
6/30/2011	\$ 26,852	,008
6/30/2012	\$ 25,484	,397
6/30/2013	\$ 27,116	,167
6/30/2014	\$ 26,669	,484
6/30/2015	\$ 25,466	,185
6/30/2016	\$ 26,921	,894

Net County Tax Digest



Tax Year	Net (County Tax Digest
2010	\$	1,846,747,126
2011	\$	1,639,739,974
2012	\$	1,653,314,532
2013	\$	1,661,022,578
2014	\$	1,640,150,792
2015	\$	1,662,366,676
2016	\$	1,686,284,873

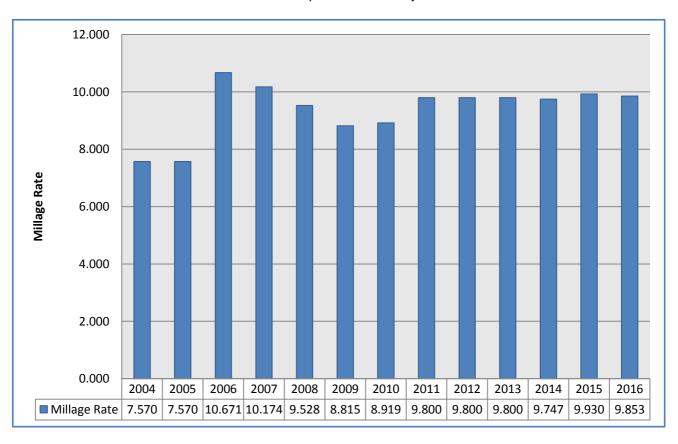
Net County Taxes Levied



Tax Year	Net C	ounty Taxes Levied
2009	\$	17,150,833
2010	\$	16,479,810
2011	\$	16,079,296
2012	\$	16,213,004
2013	\$	16,290,162
2014	\$	16,000,022
2015	\$	16,507,301
2016	\$	16,614,965

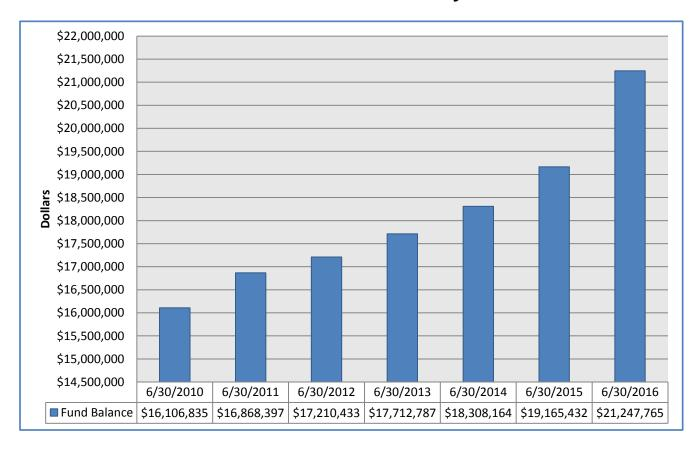
Millage Rate History

Unincorporated Area Only



Unincorporated Area Millage Rate
7.570
7.570
10.671
10.174
9.528
8.815
8.919
9.800
9.800
9.800
9.747
9.930
9.853

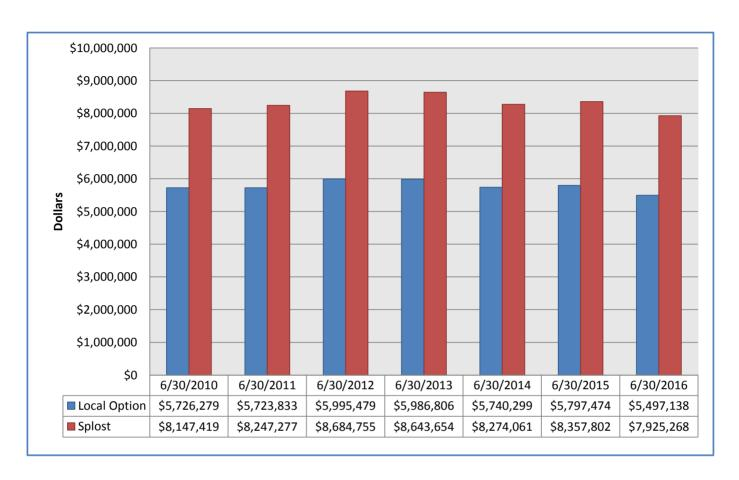
General Fund Fund Balance History



Fiscal Year Ended	<u>Fur</u>	nd Balance*
6/30/2010	\$	16,106,835
6/30/2011	\$	16,868,397
6/30/2012	\$	17,210,433
6/30/2013	\$	17,712,787
6/30/2014	\$	18,308,164
6/30/2015	\$	19,165,432
6/30/2016	\$	21,247,765

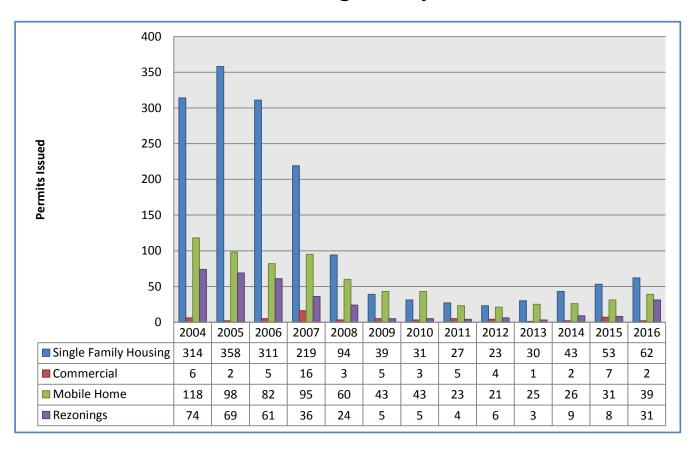
^{*}Unassigned and committed

Local Option and Splost Revenue History



Fiscal Year	Local Option	<u>Splost</u>
6/30/2010	\$ 5,726,279	\$ 8,147,419
6/30/2011	\$ 5,723,833	\$ 8,247,277
6/30/2012	\$ 5,995,479	\$ 8,684,755
6/30/2013	\$ 5,986,806	\$ 8,643,654
6/30/2014	\$ 5,740,299	\$ 8,274,061
6/30/2015	\$ 5,797,474	\$ 8,357,802
6/30/2016	\$ 5,497,138	\$ 7,925,268

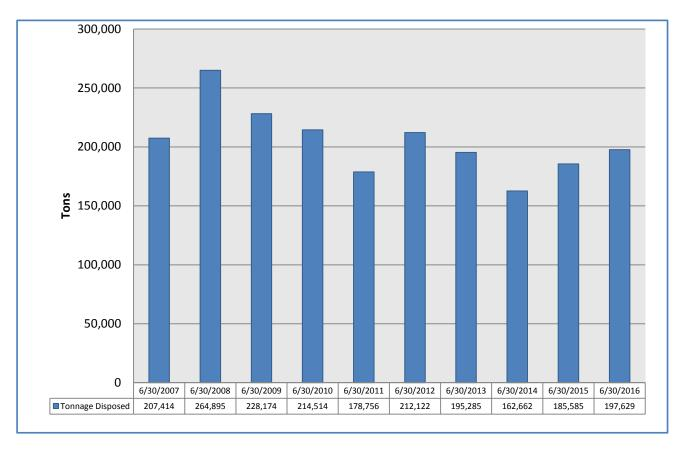
Building Activity



Calendar Year	SFH Permits	Comm Permit	MH Permits	<u>Rezonings</u>
2004	314	6	118	74
2005	358	2	98	69
2006	311	5	82	61
2007	219	16	95	36
2008	94	3	60	24
2009	39	5	43	5
2010	31	3	43	5
2011	27	5	23	4
2012	23	4	21	6
2013	30	1	25	3
2014	43	2	26	9
2015	53	7	31	8
2016	62	2	39	31

Redbone Ridges Landfill Tonnage Volume

(since Santek began management)



Fiscal Year	Tonnage Disposed
6/30/2007	207,414
6/30/2008	264,895
6/30/2009	228,174
6/30/2010	214,514
6/30/2011	178,756
6/30/2012	212,122
6/30/2013	195,285
6/30/2014	162,662
6/30/2015	185,585
6/30/2016	197,629

Principal Property Taxpayers for 2016

No.	Taxpayer	Taxable Assessed Value
1	Mohawk Industries	\$77,926,424
2	Shaw Industries Group Inc	\$68,442,132
3	CNH America LLC	\$31,066,164
4	Engineered Floors Inc.	\$30,243,359
5	Mannington Mills Inc.	\$13,728,279
6	Aladdin Manufacturing Corp	\$13,670,744
7	Apache Mills Inc.	\$13,657,548
8	North Georgia EMC	\$12,394,390
9	Fieldturf USA	\$12,374,616
10	Nourison Industries Inc.	\$11,023,612
		\$284,527,268 or 17.12% of the total
Total Taxable Assessed Value		county taxable assessed value.

Principal Employers for 2016

No.	Employer	Number of Employees
1	Mohawk Industries	2,539
2	Gordon Hospital	1,055
3	Shaw Industries Group	1,025
4	Gordon County Schools	815
5	Apache Mills	650
6	Mannington	625
7	Engineered Floors, LLC	600
8	Calhoun City Schools	450
9	Gordon County Government	409
10	Beaulieu Group	299
Total Principal Employees		8,467 or 31.56% of the total county employment

Source: Gordon County Audit



INVENTORY OF COUNTY-OWNED PROPERTY

Property Name	Year	Approx. Size	Location
Courthouse	Built/Acquired 1961	(s.f./acres) 22,873	100 S. Wall Street
Courthouse Annex	1989/1990	20,010/3.0	101 S. Piedmont St.
Public Defender Offices	1970	20,010/3.0	101 S. Pledifioni St.
	1912/2002	4,500/0.36 acres	201 N. Wall Street
County Admin. Building	2002		201 N. Wall Street
Buildings & Grds. Maint. Area		1,000	
Health Dept.	1961	6,963/1.80 acres	310 N. River Street 320 N. River Street
Mental Health Building	1982	3,000/1.75 acres	
Alms House (Coroner & EH)	1920	5,758/1.8 acres	316-318 N. River St.
Public Works Dept./Sheds/Fuel	2001	12,400	4011 SR 53
New GSP Building	2001	13,300	400 Belwood Dr.
Fire Station #1 HQ	2002	15,000	400 Belwood Dr.
Fire Station #2 (Sonoraville) (1)	1992	2,400	7409 SR 53
Fire Station #3 (Plainville) (2)	1980	1,400	116 York Dr.
Fire Station #4 (Oostanaula) (3)	1985	2,400	1587 Oostanaula Bend
Fire Station #5 (Resaca)	2007	7.619 acres	2660 U.S. 41 North
Fire Station #6 (Dews Pond)	2015	10,745/3.77	4861 Red Bud Road NE
Fig. 9: 41 41 42 43 44 41 4	100=/100=	acres	2227.2
Fire Station #7 (Sugar Valley)	1965/1985	4,368/0.50 acres	3295 Sugar Valley Rd.
Fire Station #8 (Fairmount) (4)	1992	2,400	2257 U.S. 411
Fire Station #9 (Oakman)	1992	2,400/0.33 acres	227 Oakman Road
Fire Station #10 (Ranger) (5)	1992	2,400/0.84 acres	131 U.S. 411
Fire Station #11 (Nickelsville)	1992	2,400/0.39 acres	3058 Pine Chapel Rd.
Buildings & Grounds Dept.	1930/1995	2,000	870 Harris Beamer Rd.
Salacoa Park Bath House	1985	1,196	388 Park Dr. (Ranger)
Salacoa Park Concession	1975	420	388 Park Dr. (Ranger)
Salacoa Park Restrooms	1985	275	388 Park Dr. (Ranger)
Salacoa Park Camp Bath	1980	475	388 Park Dr. (Ranger)
Salacoa Park Pavilion	1980	608	388 Park Dr. (Ranger)
Salacoa Park Ranger House	1980	1,479	388 Park Dr. (Ranger)
Animal Shelter	1980/1995	3,741	790 Harris Beamer Rd.
Records Retention Building	1999	4,800	788 Harris Beamer Rd.
Old Scale House	1990	160	790 Harris Beamer Rd.
Landfill Scale House	1995	4,080	1224 Pleasant Hill Rd.
Recycling Building	1995	31,474	1212 Pleasant Hill Rd.
Landfill Maintenance Building	1995	5,698	1498 Pleasant Hill Rd.
Compactor Site – Sugar Valley	1996	80/0.81 acres	472 Baugh Mt. Rd.
Compactor Site – Resaca (6)	1996	80	730 SR 136 NW
Compactor Site - Ranger	1996	64/0.91 acres	187 Pittman Rd.
Compactor Site – Plainville (7)	1996	80	188 Franklin Rd.
Compactor Site – Harris Beamer	1996	80	790 Harris Beamer Rd.
Compactor Site – Dews Pond	1996	80	1049 Cash Road
E-911 Center & Parking Lot	1993	2,937/1.09 acres	100 Nine-one-one Dr.
Senior Citizens Center	1997	6,176/2.00 acres	150 Cambridge Court
EMA Building	2002	3,000/2.45 acres	4543 Fairmount Hwy
George Chambers Resource Center	2002	5,934/1.00 acres	1000 SR 53 Spur, SW
Sugar Valley Community Center	Unknown	4,500/3.50 acres	SR 136 Conn.
Sonoraville Cell Tower		1,248/0.395 acre	SR 53
Old GSP Post	2004	2,300/2.836 acre	1166 Lovers Lane
Foremost Building (Wall St. Annex)	2004	6,800/0.06 acres	200 S. Wall Street
Sonoraville Recreation Complex	2006	73.90 acres	7494 Fairmount Highway

INVENTORY OF COUNTY-OWNED PROPERTY

Property Name	Year Built/Acquired	Approx. Size (s.f./acres)	Location
DFACS Building	2008	20,000/3.03 acre	619 Mauldin Road
Boys & Girls Club	2008	11,400/.574 acre	1001 S. Wall Street
New County Jail	2008	101,000/64 acres	2700 U.S. 41 North
Gordon County Social Services Bldg.	2011	2,500/0.92 acres	121 Newtown Road
Ag Service Center	2013	14,000/5 acres	1282 SR 53 Spur
Parking Deck	2015	58,060	200 S. Piedmont St.
Gordon County Government Plaza	2015	18,336/1.72	215 N. Wall St.
		acres	
	Vacant La		
Salacoa Creek Park		364.0 acres	388 Park Dr. (Ranger)
Multi-Facility Complex Property &			
Ooky Faith Park		27.81 acres	Belwood Drive
County Fairgrounds		38.90 acres	SR 53
Old Industrial Landfill		35.0 acres	SR 156/Harris Beamer
Old Harris Beamer Landfill		90.0 acres	790 Harris Beamer Rd.
Redbone Ridges Landfill		610.19 acres	Pleasant Hill Road
Chert Pit		63.8 acres	SR 136
Chert Pit Addition	2005	56 acres	SR 136
Parking Lot Behind Jail		0.15 acres	Behind Jail
Parking Lot Behind Jail		0.29 acres	Behind Jail
Parking Lot @ Sugar Valley Chrc		0.81 acres	Beside SV Post Office
Parking Lot Near Brannon Funeral			College St. @ Old Redbud
Home		0.11 acres	Road
ROW lot @ Peters St. and Erwin St.			Intersection of Peters St.
		1.0 acres	and Erwin St.
Joint Dev. Authority Property			SR 53 @ Hermitage Rd. in
		65.0 acres	N. Floyd County
Ft. Wayne Civil War Historic Site			SR 136 in Resaca
(Greenspace Funded)	2003	63.11 acres	
Additional Ft. Wayne Property	2007	1.754 acres	SR 136 in Resaca
Parking Lot at Public Defender Office		0.5 acres	Boston Road
Boat Ramp Land on SR 156	2007	8.5 acres	SR 156 on Oostanaula Riv.
Radio System Tower Site	2012	4.86 acres	1676 Firetower Rd. Fmount
Radio System Tower Site	2012	1.02 acre	475 Firetower Road Clhn

- 1)
- Land owned by Masonic Lodge Land owned by City of Plainville 2)
- Land owned by City of Plainville
 Land owned by Oostanaula School Community Club
 Land owned by City of Fairmount
 Land owned by Town of Ranger
 Land owned by W.M. Worley
 Land owned by W.R. Franklin 3)
- 4)
- 5)
- 6) 7)

BOARD OF COUNTY COMMISSIONERS (400)

Year	Make	Model	VIN Number
2001	Ford	Crown Victoria	6015

PROBATE COURT (404)

Equipment			
Year	Make	Model	VIN Number
2015	Eagle Print	Scan System	N/A

JUVENILE COURT (405)

Year	Make	Model	VIN Number
2003	Ford	Expedition	1650

MAGISTRATE COURT (407)

Year	Make	Model	VIN Number
2009	Ford	Crown Victoria	9307
2016	Ford	Escape	2585

DISTRICT ATTORNEY (409)

Year	Make	Model	VIN Number
2011	Chevy	Cruze	46727

INFORMATION TECHNOLOGY (411)

Year	Make	Model	VIN Number
1998	Jeep	Cherokee 4x4	3327
2002	Ford	Ranger	5616

TAX ASSESSOR (416)

Year	Make	Model	VIN Number
2002	Ford	Escape	5423
2008	Ford	Crown Victoria	4187

EXTENSION SERVICE (417)

Year	Make	Model	VIN Number
1994	Dodge	Ram Van	9902
2007		Trailer	6488
2007	Ford	Elkhart Mini-Bus	1FDWE35L67DA51551
	Tru-Tek	Trailer	2082

CORONER'S OFFICE (418)

Year	Make	Model	VIN Number
2003	Ford	Crown Victoria	61891
2013	Ford	Explorer	16059

BUILDINGS & GROUNDS (419)

Year	Make	Model	VIN Number
1993	Chevy	C-30 Step Van	06352
1994	Ford	F-150	2661
2006	Ford	F-250 Ext. Cab	1FTSX20526ED70342
2010	Ford	F-150 4x4	15518
	Equip	ment	
2004	Echo HC150	Hedge Trimmer	05027525
2004	Fimco TR25LX	25 Gal. Sprayer	3/04
2005	Grasshopper	Riding Mower 227	5610733
2005	Husqvarna	16 '' Chain Saw	052300373
2006	Stihl FS110R	String Trimmer	269262309
2008	Stihl FS100RX	String Trimmer	272330737
2008	Husquvarna	Push Mower	021208M000167
2008	Husquvarna	Push Mower	021208M000323
2008	6x12 Utility Trailer		5JTAU12128A018730
2009	Stihl	Blower	281680894
2012	Grasshopper	Riding Mower	6310705
2012	Stihl FS90R	String Trimmer	281104840
2012	Stihl BR600	Blower	82727387
2012	Stihl HS45	Hedge Trimmer	802085989
2012	Stihl HS45	Hedge Trimmer	803030304
2012		6 x 10 Dump Trailer	8476
2013	Grasshopper	Mower	6411494
2013		7 x 16 Utility Trailer	45711

SHERIFF'S OFFICE (420)

Year	Make	Model	VIN Number
1984	Chevy	M1010	6339
1986	International	S1654	9839
1993	Ford	F-350	9178
1995	Chevy	Suburban	0025
2001	Nissan	Truck	0061
2001	Buick	Regal	1125
2001	Ford	F-250 4-Door	6634
2001	Ford	F-350 Crew Cab 4x4	8575
2003	Ford	F-150	0077
2003	Mercury	Grand Marquis	6906
2003	Mazda	Truck	0934
2003	Acura		5031
2004	Chevy	Tahoe	6911

SHERIFF'S OFFICE (420)

Year	Make	Model	VIN Number
2005	Lexus	ES330	8628
2005	Ford	Expedition	05278
2006	Ford	Inmate Transport Van	8787
2008	Chevy	M1008	2966
2008	Ford	Explorer	9041
2008	Ford	Crown Victoria	164182
2008	Ford	Crown Victoria	164192
2008	Ford	Crown Victoria	164196
2008	Ford	Crown Victoria	164202
2008	Ford	Crown Victoria	164203
2008	Ford	Crown Victoria	164204
2009	Yamaha	VStar	5398
2009	Yamaha	VStar	6443
2009	Chevy	M1009	2292
2009	Chevy	M1009	0544
2009	Chevy	M1009	0574
2009	Chevy	M1009	5434
2009	Chevy	M1009	8428
2009	Chevy	M1009	9601
2009	Dodge	Charger	86569
2009	Dodge	Charger	86571
2010	Chevy	Tahoe	116737
2010	Ford	Explorer	78166
2010	Ford	-	78167
2010	Ford	Explorer	78168
2010	Ford	Explorer Explorer	78169
2010	Ford	Inmate Transport Van	2060
2011	Chevy	Tahoe	77954
2011	Ford	Crown Victoria	3249
2011	Ford	Crown Victoria	3343
2011	Ford	Crown Victoria	3344
2011	Ford	Crown Victoria	3346
2011	Ford	Crown Victoria	3347
2011	Ford	Crown Victoria	3417
2011	Ford	Crown Victoria	
			3418 3419
2011	Ford	Crown Victoria	
2011	Ford	Crown Victoria	3420
2011	Ford	Crown Victoria	3421
2011	Ford	Crown Victoria	3422
2011	Ford	Crown Victoria	3428
2011	Ford	Crown Victoria	3429
2011	Ford	Crown Victoria	3498
2011	Ford	Crown Victoria	3499
2011	Ford	Crown Victoria	3500
2011	Ford	Crown Victoria	3501

SHERIFF'S OFFICE (420)

Year	Make	Model	VIN Number	
2011	Ford	Crown Victoria	3502	
2011	Ford	Crown Victoria	3504	
2011	Ford	Crown Victoria	3505	
2011	Ford	Crown Victoria	3506	
2011	Ford	Crown Victoria	3507	
2011	Ford	Crown Victoria	3508	
2011	Ford	Crown Victoria	3509	
2011	Ford	Crown Victoria	3511	
2011	Ford	Crown Victoria	3512	
2012	Ford	F-150 Pick-Up	7345	
2012	Ford	F-150 Super cab	7346	
2013	Ford	Explorer	4803	
2014	Ford	F-250 Pick-Up	54616	
2014	Ford	Explorer	25302	
2015	Ford	Taurus	3691	
2015	Ford	Taurus	3692	
2015	Ford	Taurus	3693	
2015	Ford	Taurus	3694	
2015	Ford	Taurus	3695	
2015	Ford	Taurus	8112	
2015	Ford	Taurus	8113	
2015	Ford	Taurus	8114	
2015	Ford	Taurus	8115	
2015	Ford	Taurus	8116	
2015	Ford	Taurus	8117	
2015	Ford	Taurus	8118	
2016	Ford	Taurus	8936	
2016	Ford	Taurus	7054	
2016	Ford	Taurus	7055	
2016	Ford	Taurus	7056	
2016	Ford	Taurus	7057	
2016	Ford	Taurus	7058	
2016	Ford	Taurus	7059	
2016	Ford	Taurus	7538	
2016	Ford	Taurus	7539	
2016	Ford	Taurus	7540	
2016	Ford	Taurus	7541	
2016	Ford	Taurus	9005	
2016	Ford	Taurus	9006	
2016	Ford	Taurus	9007	
2017	Ford	Expedition	6863	
Equipment				
2015	Eagle Print	Scan System	N/A	

COUNTY JAIL (421)

Year	Make	Model	VIN Number
2008	Ford	Crown Victoria	164180
2008	Ford	Crown Victoria	164185
2009	Ford	Crown Victoria	9305

EMERGENCY MANAGEMENT (423)

Year	Make	Model	VIN Number
2004-Gordon Hospital	Ford	F-250 4x4 Crew Cab	1FTNW21P74ED64050
2005-Calhoun Fire Dept.	Ford	F-350 4x4 Crew Cab	1FTWW31P05EB30621
2007-Gordon County Fire Dept.	Ford	F-450 4x4 Flat Bed	1FDXW47P87EB31404
2010	Ford	Expedition	4904
2010	Ford	Expedition	1298
	Equi	pment	
1990-Gordon County Fire Dept.		EMA Haz Mat Trailer	1WC200R23L3020286
1999		Mobile Com.Trailer	9599
Unknown	Unknown	Water Buffalo	PH0BH2-6870
Unknown	Unknown	Water Buffalo	37TC53T-76-8IT
Unknown	Unknown	Water Buffalo	002763A
2003-Calhoun Fire Dept.	John Deere	Gator 6x4 ATV	W006X4D037510
		w/utility trailer (2011)	4EDUT08183T000230
2004	Polaris	Ranger 6x6 ATV	4XARF50A34D170791
		w/utility trailer	5JTAU1214BA033365
2004	Polaris	Ranger 4x4 ATV	4XACH68A24A070998
		w/utility trailer	4MNFB121141000201
2004-Calhoun Fire Dept.	Pace	EMA Haz Mat Trailer	
		Model SC8530TA3	4FPWB302356088722
2005-Calhoun Fire Dept.	Transhaul	Tartan Trailer	5KNEB16245G003143
2007	LDV	Command Vehicle	4UZAAPBW97CY78929

BUILDING INSPECTION (425)

Year	Make	Model	VIN Number
2003	Ford	Escape 4x4	1743
2003	Ford	Escape 4x4	1744
2013	Ford	Explorer	16061

ANIMAL CONTROL (428)

Year	Make	Model	VIN Number
1999		16 foot Horse Trailer	11WH51629Y252772
2002	Ford	F-150 Ext. Cab	525
2005	Grasshopper	Riding Mower 227	5610234
2007	Ford	F-150 4x4 Ext. Cab	1FTPX14V57NA12941
2016	Ford	F-250	2689

CODE COMPLIANCE (429)

Year	Make	Model	VIN Number
2009	Ford	F-150	97685

PUBLIC WORKS DEPARTMENT (431)

Year	Make	Model	VIN Number
		Jp Trucks	
1995	Ford	Spray Truck	23096
1997	Ford	Water Truck	30673
1997	Ford	Utility Truck	30674
1999	Ford	F-550 Flat Bed	48753
2000	Ford	F-150	26247
2000	Ford	F-450 Flat Bed	67561
2000	Ford	F-250 Crew Cab	6835
2001	Ford	F-250	93601
2002	Ford	F-150	70127
2003	Ford	F-150	57718
2012	Ford	F-150 Super Cab	01874
2012	Ford	F-250 Crew Cab	70342
2014	Ford	F-150	4300
2014	Ford	F-150	4299
2015	Ford	F-250	1500
2017	Ford	F-150	5399
2017	Ford	F-150	5400
	Dum	p Trucks	
1995	Ford	Dump Truck	71963
1995	Ford	Dump Truck	72065
1996	Ford	8000 Flat Bed DT	28957
1997	Ford	Dump Truck	37412
1997	Ford	Dump Truck	37413
1999	Ford	Dump Truck	33431
1999	Ford	Dump Truck	33433
2000	International	Dump Truck	386033
2000	International	Dump Truck	386034
2000	International	Dump Truck	386032
2003	International	7600 Dump Truck	094013
2003	International	7600 Dump Truck	094012
2012	Ford	F-450 Dump Body	96327
2012	International	Dump Truck	66794
2017	Mack	Dump Truck-GU713	4442
		iipment	
2003	International	4300 DT Asphalt	1HTMMAAN14H657356
		Dist.	
1998	International	4700	559005
	Athea	Loader	703-502
	International	Loader	32002
	Hwy Equip. Co.	Rock/Salt Spreader	103803
	Warren	Rock/Salt Spreader	SC9209
	Green Hill	Snow Plow	67599
	Green Hill	Snow Plow	67600
	Ford	6640 Tractor w/Mower	005850B
0004	Ford	6640 Tractor w/Mower	02196
2001	International	Road Tractor	401467
	Komatsu	Motor grader	210466

PUBLIC WORKS DEPARTMENT (431)

Year	Make	Model	VIN Number
	Equ	ipment	
	Komatsu	Motor grader	203690
	Gradall	Gradall	414265
2003	Gradall	XL 4100 Gradall	46200749
	Ford	Backhoe	A438825
	Wacker	Asphalt Packer	5266767
2003	Ingersol Rand	TC13 Packer	170559
	Belshe	Trailer	027567
	Caterpillar	Base Roller	00485
	Caterpillar	Asphalt Roller	24070
	Ingersol Rand	Asphalt Roller	153171
	Ingersol Rand	Traffic Roller	167913
	Etnyre	Chip Spreader	K4762
2003	Roadtech	Asphalt Spreader	1020088
	Midland	Widening Machine	193
	Waldon	Power Broom	25026159-004
2005	Trail-Eze	TE100HTLowboy	IDA73C7N35C017292
	Sheepsfoot		
2005	John Deere	6415 Tractor	L06415B 463068
		w/mower	TB60-1373
2005	John Deere	6415 Tractor	L06415B 471241
		w/mower	TRB-60CHP
2005	John Deere	6415 Tractor	L06415B 438314
		w/mower	Flail 784
2008	Komatsu	Bobcat	A30222
2008		Rake Attachment	
2008		Breaker Attachment	A00Y03495
2009		Utility Trailer	751399
2009	Asphalt Zipper	Asphalt Zipper	600000103
2010	Plains	Batwing Mower	46010
2011	John Deere	6400 Tractor	184870
2011	Diamond	Broom Mower	3034/10919
2012	Rosco	Road Sweeper	84568
2012	Gradall	XL 4100 Gradall	4100000518
2012	Kincaid	Strawblower	4124905351
2012		82 x 16 7 Ton Trailer	38305
2015		Fuel System	3G7242D
2015	Holland Tractor	TS6110	28002
		w/ mower	RBM2060D 141598
2015	Henderson	Snow Plow	16644
2015	Henderson	Salt/Sand Spreader	32207

FLEET MANAGEMENT (435)

Year	Make	Model	VIN Number
1995	Ford	Flat Bed	84777
1995	Ford	Flat Bed	84773
1995	Jeep	Cherokee	20349
1998	Clark	Forklift	485FB

FLEET MANAGEMENT (435)

Year	Make	Model	VIN Number
2001	Ford	F-450 Flat Bed	33013
2007	Chrysler	PT Cruiser	79386
2008	Ford	Crown Victoria	64191 – parts car
2008	Ford	Crown Victoria	64197 – parts car
2008	Ford	Crown Victoria	64205 – parts car
2008	Ford	Crown Victoria	164207 – parts car
2011	Ford	Crown Victoria	3345 – parts car
2011	Ford	Crown Victoria	3510 – parts car
2012	Ford	F-150	01873
2012	Ford	F-450	96326

PUBLIC DEFENDERS OFFICE (436)

Year	Make	Model	VIN Number
2005	Ford	Taurus	37606

PLANNING & DEVELOPMENT DEPARTMENT (438)

Year	Make	Model	VIN Number
1997	Jeep	Cherokee 4x4	7617

SENIOR CITIZENS CENTER (440)

Year	Make	Model	VIN Number
2000	Ford	Econoline Van	2753
2014	Ford	E-350 Van	34809

BATTLEFIELD PARKS (451)

Year	Make	Model	VIN Number		
2015	Ford	F-250	18106		
Equipment					
2013	Kubota	Tractor	35848		
2013		7 x 18 Enclosed	33099		
		Trailer			

SALACOA CREEK PARK (452)

Year	Make	Model	VIN Number
	Boat/Motor/Trailer		14' Boat - 753H596
	(1)		Motor 25 HP Evinrude
			Trailer - 25968
2002	Ford	F-150	0128
2005	Triton	14' Alumin. John Boat	TJ2121H4G405
2005	Triton	14' Alumin. John Boat	TJ2122H4G405
2005	Triton	14' Alumin. John Boat	TJ2125H4G405
2007	Gator	Utility Vehicle w/trailer	W04X25D020094
			MX21871-trailer

SALACOA CREEK PARK (452)

Year	Make	Model	VIN Number
2009	Kubota	Riding Mower	K3271-65512
2010	Exmark	54" Riding Mower	856832
2012	Kubota	L4600 Tractor with	02410\$
		Mower Attachment	
2013		Canoes & Kayaks (7)	
2013		6 x 12 Trailer	43282
2015	Gator	Utility Vehicle	100625

PARKS & RECREATION (454)

Year	Make	Model	VIN Number
1995		Utility Trailer	1276
2003	Branson	8x16 dual axle Trailer	4YNBN16263C014327
2003	Ford	F-150 4x4 Ext. Cab	7719
2005	Ford	F-250 Crew Cab	1FTSW20556ED01485
2006	Gator	Utility Vehicle	W04X25D011740
2007	Grasshopper w/bagger	Riding Mower 227	5719316
2007	Chandler	Top Dresser 3732	202835
2010	Exmark	60" Riding Mower	88928
2011	Exmark	Riding Mower	948848
2012	Grasshopper	Riding Mower	6310715
2012	Ford	F-150 Crew Cab	61075
2012	Gator	Utility Vehicle	22760
2013	Gator	Utility Vehicle	26952
2013	Toro 2020	Field Groomer	313000115
2014	Exmark Zero Turn	Mower	314626409
	John Deere	4210 Tractor	21279
2014		25' Gooseneck Trailer	52688
2015	Exmark	60' Zero Turn Mower	315623468
2016	Bobcat	3400 Utility Vehicle	B3FL12421
2017	Ford	F-350	6736

GIS OFFICE (458)

Year	Make	Model	VIN Number
1997	Ford	F-150 4x4	8968
	Trimble Geo XT	GPS Unit	42458
2014	Trimble Geo 7x	GPS Unit	42459

FIRE DEPARTMENT (207)

Year	Make	Model	VIN Number		
Engines					
1989 (2)	GMC	7000	519587		
1989 (7)	GMC	7000	518126		
1989 (9)	GMC	7000	517553		
1989 (11)	GMC	7000	517470		
1989 (3)	Spartan	Custom	002368		

FIRE DEPARTMENT (207)

Year	Make	Model	VIN Number
		gines	
1994 (4)	Ford	F-800	29250
1994 (8)	Ford	F-800	28750
1997 (6)	International	4900	516848
1999 (1)	Navistar-Pierce	4900 4x2	310664
2004 (1)	Spartan	4-Door Fire Truck	4S7HTZB974C048003
2004 (5)	Freightliner	FL80	1FVABXAK44DM03893
	Tai	nkers	
2003	Kenworth	Tanker	2NKMHZ8X04M061985
2007 (5)	Kenworth	Tanker	2NKMLZ9X07M185093
2009 (1)	Kenworth	Tanker	245647
	Rescue	Vehicles	
1979 (8)	Chevy	C-30	63428
1995 (9)	Ford	Super Duty 4x4	49122
1995 (4)	Ford	Super Duty	55740
1996 (11)	Ford	Super Duty	21047
1999 (6)	Ford	F-550	68514
2001 (3)	International	4700	398260
2009	Ford	550	42032
	,	p Trucks	
2000	Ford	F-150 Ext. Cab 4x4	26249
2000 (1)	Ford	F-250 Ext. Cab 4x4	5265
2000 (1)	Ford	F-150 4x4	26250
2000	Ford	F-250 4x4 Ext. Cab	3602 – Brush Truck
2006	Ford	F-450 4x4 Super	1404
		Duty	
2012	Ford	F-150 Truck	37930
2012	Ford	F-150 Super Cab	7931
		oats	
			14' Poot 1506
	Boat/Motor/Trailer		14' Boat – 1596
	Boat/Motor/Trailer (1)		Motor 25 HP Evinrude
	(1)		Motor 25 HP Evinrude Trailer – 012773
	(1) Boat/Motor/Trailer		Motor 25 HP Evinrude Trailer – 012773 14' Boat – JK596
	(1)		Motor 25 HP Evinrude Trailer – 012773 14' Boat – JK596 Motor 25 HP Johnson
	(1) Boat/Motor/Trailer (6)		Motor 25 HP Evinrude Trailer – 012773 14' Boat – JK596 Motor 25 HP Johnson Trailer – 10307
	(1) Boat/Motor/Trailer (6) Boat/Motor/Trailer		Motor 25 HP Evinrude Trailer – 012773 14' Boat – JK596 Motor 25 HP Johnson Trailer – 10307 14' Boat – B292
	(1) Boat/Motor/Trailer (6)		Motor 25 HP Evinrude Trailer – 012773 14' Boat – JK596 Motor 25 HP Johnson Trailer – 10307 14' Boat – B292 Motor 8 HP Evinrude
2015	(1) Boat/Motor/Trailer (6) Boat/Motor/Trailer (3)	Vamaha E40 IEHA	Motor 25 HP Evinrude Trailer – 012773 14' Boat – JK596 Motor 25 HP Johnson Trailer – 10307 14' Boat – B292 Motor 8 HP Evinrude Trailer – 68767
2015	(1) Boat/Motor/Trailer (6) Boat/Motor/Trailer (3) Motor	Yamaha F40JEHA	Motor 25 HP Evinrude Trailer – 012773 14' Boat – JK596 Motor 25 HP Johnson Trailer – 10307 14' Boat – B292 Motor 8 HP Evinrude Trailer – 68767 1047383
2016	(1) Boat/Motor/Trailer (6) Boat/Motor/Trailer (3) Motor Motor	Yamaha F40JEA	Motor 25 HP Evinrude Trailer – 012773 14' Boat – JK596 Motor 25 HP Johnson Trailer – 10307 14' Boat – B292 Motor 8 HP Evinrude Trailer – 68767 1047383 1055234
	(1) Boat/Motor/Trailer (6) Boat/Motor/Trailer (3) Motor Motor Make	Yamaha F40JEA Model	Motor 25 HP Evinrude Trailer – 012773 14' Boat – JK596 Motor 25 HP Johnson Trailer – 10307 14' Boat – B292 Motor 8 HP Evinrude Trailer – 68767 1047383
2016 Year	(1) Boat/Motor/Trailer (6) Boat/Motor/Trailer (3) Motor Motor Make Other Vehic	Yamaha F40JEA Model es/Equipment	Motor 25 HP Evinrude Trailer – 012773 14' Boat – JK596 Motor 25 HP Johnson Trailer – 10307 14' Boat – B292 Motor 8 HP Evinrude Trailer – 68767 1047383 1055234 VIN Number
2016 Year 1996 (11)	(1) Boat/Motor/Trailer (6) Boat/Motor/Trailer (3) Motor Motor Make Other Vehic Ford	Yamaha F40JEA Model es/Equipment Crown Victoria	Motor 25 HP Evinrude Trailer – 012773 14' Boat – JK596 Motor 25 HP Johnson Trailer – 10307 14' Boat – B292 Motor 8 HP Evinrude Trailer – 68767 1047383 1055234 VIN Number
2016 Year 1996 (11) 1997 (2)	(1) Boat/Motor/Trailer (6) Boat/Motor/Trailer (3) Motor Motor Motor Make Other Vehic Ford Ford	Yamaha F40JEA Model es/Equipment Crown Victoria Crown Victoria	Motor 25 HP Evinrude
2016 Year 1996 (11) 1997 (2) 1997	(1) Boat/Motor/Trailer (6) Boat/Motor/Trailer (3) Motor Motor Make Other Vehic Ford Ford Chevy	Yamaha F40JEA Model es/Equipment Crown Victoria Crown Victoria 7500 Crew Cab	Motor 25 HP Evinrude
2016 Year 1996 (11) 1997 (2) 1997 1998 (1)	(1) Boat/Motor/Trailer (6) Boat/Motor/Trailer (3) Motor Motor Make Other Vehic Ford Ford Chevy Ford	Yamaha F40JEA Model es/Equipment Crown Victoria Crown Victoria 7500 Crew Cab Explorer 4x4	Motor 25 HP Evinrude
2016 Year 1996 (11) 1997 (2) 1997 1998 (1) 1998 (1)	(1) Boat/Motor/Trailer (6) Boat/Motor/Trailer (3) Motor Motor Make Other Vehic Ford Ford Chevy Ford Pace	Yamaha F40JEA Model es/Equipment Crown Victoria Crown Victoria 7500 Crew Cab Explorer 4x4 Dive Trailer	Motor 25 HP Evinrude
2016 Year 1996 (11) 1997 (2) 1997 1998 (1) 1998 (1) 2003 (1)	(1) Boat/Motor/Trailer (6) Boat/Motor/Trailer (3) Motor Motor Make Other Vehic Ford Ford Chevy Ford Pace Wellscargo	Yamaha F40JEA Model es/Equipment Crown Victoria Crown Victoria 7500 Crew Cab Explorer 4x4 Dive Trailer 32 foot Trailer	Motor 25 HP Evinrude Trailer – 012773 14' Boat – JK596 Motor 25 HP Johnson Trailer – 10307 14' Boat – B292 Motor 8 HP Evinrude Trailer – 68767 1047383 1055234 VIN Number 2FALP71WOTX113432 2FALP71WOVX159605 104037 81346 25106 3020286
2016 Year 1996 (11) 1997 (2) 1997 1998 (1) 1998 (1)	(1) Boat/Motor/Trailer (6) Boat/Motor/Trailer (3) Motor Motor Make Other Vehic Ford Ford Chevy Ford Pace	Yamaha F40JEA Model es/Equipment Crown Victoria Crown Victoria 7500 Crew Cab Explorer 4x4 Dive Trailer	Motor 25 HP Evinrude

FIRE DEPARTMENT (207)

Year	Make	Model	VIN Number		
Other Vehicles/Equipment					
2009		Burn Trailer 1985	1TA144025F3403879		
2010	Ford	Expedition	71297		
2012		16' Trailer	9292		
2013	Ford	Explorer	40829		
2016	Snapper	48" Mower	2017444901		

E-911 CENTER (215)

Year	Make	Model	VIN Number	
2000	Ford	Taurus	2117	
Equipment				
2015	Generator	Generac SGO45	9292584	

CHERT FUND (501)

Year	Make	Model	VIN Number
	Volvo	Loader	61642
	Komatsu	Loader	68048
	Caterpillar	D8 Dozer	41Z02858
	Cedar Rapids	Crusher	46220
	Caterpillar	Track Loader	SMK01716
	Caterpillar	D7 Dozer	08Z80314

SOLID WASTE MANAGEMENT FUND (540)

Year	Make	Model	VIN Number	
Vehicles				
1994	Ford	F-350 Crew Cab Flat	8196	
1996	Ford	Ranger 4x4	4731	
2000	Ford	F-150 4x4	6248	
	Equipment			
1968	GMC	Fuel Truck	2583K	
1973	Frehauf	Tractor Trailer	458906	
1973	Frehauf	Tractor Trailer	612212	
1981	Frehauf	Tractor Trailer	006734	
1981	Budd	Tractor Trailer	291247	
1989	Mack	Truck w/Hydroseeder	007307	
1994	Caterpillar	627F Scraper	00044	
1994	Caterpillar	IT28 Loader	00646	
1994	Rexworks	425G Grinder	G40506	
1995	Bobcat	853 Loader	512828509	
1995	Acgo-Allis	5670 Tractor w/attach	001793	
1995	Mosely	Baler	20021	
1995	Ford	Super Duty Pick-Up	SEA705	
1996	Ford	LT 9000 Tractor	29059	
1996	Ford	L 9000 Roll Off	O9166	
1998	Caterpillar	836 Compactor	7FR00329	
2000	Aljon Impact	Landfill Compactor	13747	

SOLID WASTE MANAGEMENT FUND (540)

Year	Make	Model	VIN Number
Equipment			
1978	Caterpillar	140G Motorgrader	72V2726
2001	Komatsu	D61EX Bulldozer	B1699
2003	Dresser	TD20H Bulldozer	52588
2003	International	Roll-Off	553615
2004	Bandit 3680	Wood Grinder	1529

SECTION 5311 TRANSPORTATION PROGRAM (901)

Year	Make	Model	VIN Number
2013	Ford	Passenger Bus	9126
2013	Ford	Passenger Bus	9129
2013	Ford	Passenger Bus	9130

ENVIRONMENTAL HEALTH (5110)

Year	Make	Model	VIN Number
2001	Ford	F-150	4799
2004	Ford	F-150	63322
2013	Ford	F-150	54708
2015	Ford	F-150	8083

SUMMARY OF EMPLOYEE BENEFITS

COMPREHENSIVE GROUP INSURANCE PACKAGE

Gordon County offers all full time employees a comprehensive group insurance package. Included in the package are the following types of coverage: medical and prescription; basic dental; a term life policy; and short-term disability. Employees are eligible to be covered after ninety (90) days of employment, with Gordon County paying approximately ninety (90) percent of the cost and the employee contributing ten (10) percent.

OPTIONAL INSURANCE

Employees may purchase supplemental insurance coverage through payroll deduction, including life insurance through One America. Additionally, cancer, basic hospitalization, life, and accident policies may be purchased through AFLAC and vision insurance may be purchased through Cigna. All optional insurance premiums are paid 100% by the employee.

PAID VACATION

Full-time Employees

0.5 day per month (6 days per year) for employees with 0-3 years of service.

1 day per month (12 days per year) for employees with 4-9 years of service.

1.5 days per month (18 days per year) for employees with 10+ years of service.

Maximum accrual of 30 days may be carried to the next fiscal year.

Department Directors

1 day per month (12 days per year) for Department Directors with 0-9 years of service.

1.5 days per month (18 days per year) for Department Directors with 10+ years of service. Maximum accrual of 30 days may be carried to the next fiscal year.

PAID SICK LEAVE

0.5 day per month (6 days per year) for all full-time employees including Department Directors. Maximum accrual of 45 days may be carried to the next fiscal year.

PAID HOLIDAYS

New Year's Day	Memorial Day	Thanksgiving Day
Martin Luther King, Jr. Day	Independence Day	Day after Thanksgiving
Spring Holiday	Labor Day	Christmas Eve & Day

OTHER PAID LEAVE

All employees receive when necessary, military leave, jury duty, civil leave, and funeral leave.

SUMMARY OF EMPLOYEE BENEFITS

LONGEVITY PAY

All full-time employees receive longevity pay of \$15 for each year of service.

DEFERRED COMPENSATION

All full-time County employees may participate in Gordon County's 457 Deferred Compensation Plan administered by VOYA (formerly known as ING). In a Deferred Compensation Plan the employee may set aside funds for retirement and defer Federal and State taxes until time of withdrawal. However, FICA taxes may not be deferred and all contributions are subject to FICA. An employee must contribute at least 3% of his/her salary to qualify for a 5% County matching contribution. Several investment options are open to the employee including a daily guaranteed savings rate plan and investment in mutual funds. An employee under the age of 50 may defer up to \$18,000 for calendar year 2017 and \$24,000 for employees over the age of 50. This benefit is a payroll deduction and is fully funded with each payroll. An employee is eligible to participate in this plan after 30 days of employment.

Note: Paid holidays, longevity bonus, deferred compensation, and other benefits are subject to being unpaid based on available funds and at the Board of County Commissioners' discretion.

GORDON COUNTY GOVERNMENT OFFICIALS

Elected Officials

Becky Hood, Commission Chairman Chad Steward, Commission Vice Chairman Kevin Cunningham, Commissioner Bud Owens, Commissioner Norris Sexton, Commissioner David Smith, Superior Court Judge Carey Nelson, Superior Court Judge Scott Smith, Superior Court Judge Suzanne Smith, Superior Court Judge Grant Walraven, Clerk of Superior Court Pat Rasbury, Magistrate Court Judge Richie Parker, Probate Court Judge Rosemary Greene, District Attorney Mitch Ralston, Sheriff Scott Clements, Tax Commissioner James Carver, Coroner

Appointed Officials

James Ledbetter, Interim County Administrator and County Attorney
Annette Berry, County Clerk
Shea Hicks, Chairperson of the Board of Elections & Voter Registration
Dana Burch, Chief Appraiser
Lane Bearden, Juvenile Court Judge

Department Directors

Al Leonard, Finance Director
Sue Henson, Animal Control Director
Don Holley, Parks & Recreation Director
Garah Childers, Human Resources Director
Courtney Taylor, EMA Director
Debbie Vance, 911 Director
Tom Burgess, Building Inspection Director
Ann Bradford, Senior Citizens Center Director
Brian McClellan, Information Technology Director
Steve Parris, Interim Public Works Director
Doug Ralston, Fire Chief
Jeff Champion, Buildings & Grounds Director



Gordon County Board of Commissioners 201 N. Wall Street / P.O. Box 580 Calhoun, Georgia 30701 (706) 629-3795

www.gordoncounty.org