

APPLING COUNTY BOARD OF EDUCATION BAXLEY, GEORGIA

ANNUAL FINANCIAL REPORT FOR THE FISCAL YEAR ENDED JUNE 30, 2012 (Including Independent Auditor's Reports)



APPLING COUNTY BOARD OF EDUCATION

- TABLE OF CONTENTS -

		<u>Page</u>
	SECTION I	
	FINANCIAL	
STATEN	INDENT AUDITOR'S COMBINED REPORT ON BASIC FINANCIAL MENTS AND SUPPLEMENTARY INFORMATION - SCHEDULE OF DITURES OF FEDERAL AWARDS	
EXHIBIT	TS .	
	BASIC FINANCIAL STATEMENTS	
А В	DISTRICT-WIDE FINANCIAL STATEMENTS STATEMENT OF NET ASSETS STATEMENT OF ACTIVITIES	1 2
С	FUND FINANCIAL STATEMENTS BALANCE SHEET GOVERNMENTAL FUNDS	4
D	RECONCILIATION OF THE GOVERNMENTAL FUNDS BALANCE SHEET	
E	TO THE STATEMENT OF NET ASSETS STATEMENT OF REVENUES, EXPENDITURES AND CHANGES IN FUND BALANCES	5
F	GOVERNMENTAL FUNDS RECONCILIATION OF THE GOVERNMENTAL FUNDS STATEMENT OF REVENUES, EXPENDITURES AND CHANGES IN FUND	6
G	BALANCES TO THE STATEMENT OF ACTIVITIES STATEMENT OF FIDUCIARY NET ASSETS	7
Н	FIDUCIARY FUNDS NOTES TO THE BASIC FINANCIAL STATEMENTS	9 10
SCHED		
COLLED	REQUIRED SUPPLEMENTARY INFORMATION	
1	SCHEDULE OF REVENUES, EXPENDITURES AND CHANGES IN FUND BALANCES - BUDGET AND ACTUAL GENERAL FUND	25
	SUPPLEMENTARY INFORMATION	
2	SCHEDULE OF EXPENDITURES OF FEDERAL AWARDS SCHEDULE OF STATE REVENUE	26 28

APPLING COUNTY BOARD OF EDUCATION

- TABLE OF CONTENTS -

	<u>Page</u>
SECTION I	
FINANCIAL	
SCHEDULES	
SUPPLEMENTARY INFORMATION	
4 SCHEDULE OF APPROVED LOCAL OPTION SALES TAX PROJECTS 5 ALLOTMENTS AND EXPENDITURES GENERAL FUND - QUALITY BASIC EDUCATION PROGRAMS (QBE) BY PROGRAM	29 31
SECTION II	
COMPLIANCE AND INTERNAL CONTROL REPORTS	
INDEPENDENT AUDITOR'S REPORT ON INTERNAL CONTROL OVER FINANCIAL REPORTING AND ON COMPLIANCE AND OTHER MATTERS BASED ON AN AUDIT OF FINANCIAL STATEMENTS PERFORMED IN ACCORDANCE WITH GOVERNMENT AUDITING STANDARDS	
INDEPENDENT AUDITOR'S REPORT ON COMPLIANCE WITH REQUIREMENTS THAT COULD HAVE A DIRECT AND MATERIAL EFFECT ON EACH MAJOR PROGRAM AND ON INTERNAL CONTROL OVER COMPLIANCE IN ACCORDANCE WITH OMB CIRCULAR A-133	
SECTION III	
AUDITEE'S RESPONSE TO PRIOR YEAR FINDINGS AND QUESTIONED COSTS	
SUMMARY SCHEDULE OF PRIOR YEAR FINDINGS AND QUESTIONED COSTS	
SECTION IV	

FINDINGS AND QUESTIONED COSTS

SCHEDULE OF FINDINGS AND QUESTIONED COSTS

SECTION I

FINANCIAL



DEPARTMENT OF AUDITS AND ACCOUNTS

270 Washington Street, S.W., Suite 1-156 Atlanta, Georgia 30334-8400

Greg S. Griffin STATE AUDITOR (404) 656-2174

April 16, 2013

Honorable Nathan Deal, Governor
Members of the General Assembly
Members of the State Board of Education
and
Superintendent and Members of the
Appling County Board of Education

INDEPENDENT AUDITOR'S COMBINED REPORT ON BASIC FINANCIAL STATEMENTS AND SUPPLEMENTARY INFORMATION - SCHEDULE OF EXPENDITURES OF FEDERAL AWARDS

Ladies and Gentlemen:

We have audited the accompanying financial statements of the governmental activities, each major fund, and the aggregate remaining fund information (Exhibits A through H) of the Appling County Board of Education, as of and for the year ended June 30, 2012, which collectively comprise the Board's basic financial statements as listed in the table of contents. These financial statements are the responsibility of the Appling County Board of Education's management. Our responsibility is to express opinions on these financial statements based on our audit.

We conducted our audit in accordance with auditing standards generally accepted in the United States of America and the standards applicable to financial audits contained in *Government Auditing Standards*, issued by the Comptroller General of the United States. Those standards require that we plan and perform the audit to obtain reasonable assurance about whether the financial statements are free of material misstatement. An audit includes consideration of internal control over financial reporting as a basis for designing audit procedures that are appropriate in the circumstances, but not for the purpose of expressing an opinion on the effectiveness of the Board's internal control over financial reporting. Accordingly, we express no such opinion. An audit also includes examining, on a test basis, evidence supporting the amounts and disclosures in the financial statements, assessing the accounting principles used and significant estimates made by management, as well as evaluating the overall financial statement presentation. We believe that our audit provides a reasonable basis for our opinions.

In our opinion, the financial statements referred to previously present fairly, in all material respects, the respective financial position of the governmental activities, each major fund, and the aggregate remaining fund information of the Appling County Board of Education, as of June 30, 2012, and the respective changes in financial position thereof for the year then ended in conformity with accounting principles generally accepted in the United States of America.

Management has omitted Management's Discussion and Analysis that accounting principles generally accepted in the United States of America requires to be presented to supplement the basic financial statements. Such missing information, although not a part of the basic financial statements, is required by the Governmental Accounting Standards Board who considers it to be an

essential part of financial reporting for placing the basic financial statements in an appropriate operational, economic, or historical context. Our opinion on the basic financial statements is not affected by this missing information.

In accordance with *Government Auditing Standards*, we have also issued our report dated April 16, 2013, on our consideration of the Appling County Board of Education's internal control over financial reporting and on our tests of its compliance with certain provisions of laws, regulations, contracts, and grant agreements and other matters. The purpose of that report is to describe the scope of our testing of internal control over financial reporting and compliance and the results of that testing, and not to provide an opinion on the internal control over financial reporting or on compliance. That report is an integral part of an audit performed in accordance with *Government Auditing Standards* and should be considered in assessing the results of our audit.

The Schedule of Revenues, Expenditures and Changes in Fund Balances - Budget and Actual, as presented on page 25, is not a required part of the basic financial statements but is supplementary information required by accounting principles generally accepted in the United States of America. Such information, although not a part of the basic financial statements, is required by the Governmental Accounting Standards Board, who considers it to be an essential part of financial reporting for placing the basic financial statements in an appropriate operational, economic, or historical context. We have applied certain limited procedures to the required supplementary information in accordance with auditing standards generally accepted in the United States of America, which consisted of inquiries of management regarding the methods of preparing the information and comparing the information for consistency with management's responses to our inquiries, the basic financial statements, and other knowledge we obtained during our audit of the basic financial statements. We do not express an opinion or provide any assurance on the information because the limited procedures do not provide us with sufficient evidence to express an opinion or provide any assurance.

Our audit was conducted for the purpose of forming opinions on the financial statements that collectively comprise the Appling County Board of Education's financial statements as a whole. The accompanying supplementary information consists of Schedules 2 through 5, which includes the Schedule of Expenditures of Federal Awards as required by U. S. Office of Management and Budget Circular A-133, *Audits of States, Local Governments, and Non-Profit Organizations,* are presented for purposes of additional analysis and are not a required part of the financial statements. The accompanying supplementary information is the responsibility of management and was derived from and relates directly to the underlying accounting and other records used to prepare the financial statements. The information has been subjected to the auditing procedures applied in the audit of the basic financial statements and certain additional procedures, including comparing and reconciling such information directly to the underlying accounting and other records used to prepare the financial statements or to the financial statements themselves, and other additional procedures in accordance with auditing standards generally accepted in the United States of America. In our opinion, the information is fairly stated, in all material respects, in relation to the basic financial statements as a whole.

A copy of this report has been filed as a permanent record in the office of the State Auditor and made available to the press of the State, as provided for by Official Code of Georgia Annotated section 50-6-24.

Respectfully submitted,

Greg & Briggin

Greg S. Griffin State Auditor

GSG:as 2012ARL-11



APPLING COUNTY BOARD OF EDUCATION STATEMENT OF NET ASSETS JUNE 30, 2012

	_	GOVERNMENTAL ACTIVITIES
<u>ASSETS</u>		
Cash and Cash Equivalents Investments Accounts Receivable, Net Taxes State Government Federal Government Inventories Capital Assets, Non-Depreciable Capital Assets, Depreciable (Net of Accumulated Depreciation)	\$	8,426,479.99 9,024,520.14 1,154,863.96 2,110,741.60 879,615.15 71,560.33 1,757,732.33 38,967,789.28
Total Assets	\$ <u></u>	62,393,302.78
<u>LIABILITIES</u>		
Accounts Payable Salaries and Benefits Payable Contracts Payable Retainage Payable Deposits and Deferred Revenues	\$	46,791.25 3,450,915.73 505,287.00 63,429.15 2,565.67
Total Liabilities	\$_	4,068,988.80
NET ASSETS		
Invested in Capital Assets Restricted for Continuation of Federal Programs Capital Projects Unrestricted	\$	40,725,521.61 814,161.59 8,727,911.53 8,056,719.25
Total Net Assets	\$_	58,324,313.98
Total Liabilities and Net Assets	\$_	62,393,302.78

APPLING COUNTY BOARD OF EDUCATION STATEMENT OF ACTIVITIES FOR THE YEAR ENDED JUNE 30, 2012

	_	EXPENSES		CHARGES FOR SERVICES
GOVERNMENTAL ACTIVITIES				
Instruction	\$	22,030,285.80	\$	274,884.71
Support Services				
Pupil Services		864,868.04		
Improvement of Instructional Services		803,292.78		
Educational Media Services		487,250.30		
General Administration		552,850.59		
School Administration		1,553,449.44		
Business Administration		186,266.01		
Maintenance and Operation of Plant		2,523,143.65		6,000.00
Student Transportation Services		1,851,186.84		
Central Support Services		127,648.42		
Other Support Services		170,637.73		
Operations of Non-Instructional Services				
Food Services		1,758,152.05	_	296,657.46
Total Governmental Activities	\$	32,909,031.65	\$	577,542.17

General Revenues

Taxes

Property Taxes

For Maintenance and Operations

Railroad Cars

Sales Taxes

Special Purpose Local Option Sales Tax

For Capital Projects

Other Sales Tax

Grants and Contributions not Restricted to Specific Programs

Investment Earnings

Miscellaneous

Total General Revenues

Change in Net Assets

Net Assets - Beginning of Year

Net Assets - End of Year

F	PROGRAM REVENUES				NET (EXPENSES)
	OPERATING		CAPITAL		REVENUES
	GRANTS AND		GRANTS AND		AND CHANGES IN
	CONTRIBUTIONS		CONTRIBUTIONS		NET ASSETS
-		_		_	
\$	14,091,174.42	\$	22,434.33	\$	-7,641,792.34
	240,200.55				-624,667.49
	525,883.19				-277,409.59
	399,153.73				-88,096.57
	646,197.29				93,346.70
	1,042,517.85				-510,931.59
	17,338.62				-168,927.39
	1,131,579.18				-1,385,564.47
	712,422.35		381,315.00		-757,449.49
	9,364.69				-118,283.73
	102,425.57				-68,212.16
_	1,502,922.13	_		_	41,427.54
\$_	20,421,179.57	\$_	403,749.33	\$_	-11,506,560.58
					40.000.040.00
				\$	10,292,212.63
					15,386.24
					3,540,103.47
					51,321.74
					986,469.00
					25,081.86
				_	624,710.30
				\$_	15,535,285.24
				\$	4,028,724.66
				_	54,295,589.32
				\$_	58,324,313.98

APPLING COUNTY BOARD OF EDUCATION BALANCE SHEET GOVERNMENTAL FUNDS JUNE 30, 2012

	DISTRICT WIDE CAPITAL GENERAL PROJECTS FUND FUND	
ASSETS		
Cash and Cash Equivalents Investments Accounts Receivable, Net	\$ 8,252,384.75 \$ 174,095 136,846.04 8,887,674	
Taxes State Government Federal Government	917,439.95 237,424 2,110,741.60 879,615.15	1.01 1,154,863.96 2,110,741.60 879,615.15
Inventories	71,560.33	71,560.33
Total Assets	\$ <u>12,368,587.82</u> \$ <u>9,299,193</u>	3.35 \$ 21,667,781.17
LIABILITIES AND FUND BALANCES		
LIABILITIES		
Accounts Payable Salaries and Benefits Payable Contracts Payable Retainage Payable Deposits and Deferred Revenue	\$ 46,791.25 3,450,915.73 \$ 505,287 63,429 702,717.93 2,565	0.15 63,429.15
Total Liabilities	\$ 4,200,424.91 571,281	<u> </u>
FUND BALANCES		
Nonspendable Restricted Assigned Unassigned	\$ 71,560.33 742,601.26 \$ 8,727,911 262,444.59 7,091,556.73	\$ 71,560.33 53 9,470,512.79 262,444.59 7,091,556.73
Total Fund Balances	\$ 8,168,162.91 \$ 8,727,911	53 \$ 16,896,074.44
Total Liabilities and Fund Balances	\$ <u>12,368,587.82</u> \$ <u>9,299,193</u>	3.35 \$ 21,667,781.17

EXHIBIT "D"

APPLING COUNTY BOARD OF EDUCATION RECONCILIATION OF THE GOVERNMENTAL FUNDS BALANCE SHEET TO THE STATEMENT OF NET ASSETS JUNE 30, 2012

Total Fund Balances - Governmental Funds (Exhibit "C")

\$ 16,896,074.44

Amounts reported for Governmental Activities in the Statement of Net Assets are different because:

Capital Assets used in Governmental Activities are not financial resources and therefore are not reported in the funds. These assets consist of:

Land	\$ 672,748.98
Construction in Progress	1,084,983.35
Land Improvements	40,538,978.70
Buildings	6,274,480.58
Equipment	4,108,557.78
Accumulated Depreciation	-11,954,227.78

Total Capital Assets 40,725,521.61

Taxes that are not available to pay for current period expenditures are deferred in the funds.

702,717.93

Net Assets of Governmental Activities (Exhibit "A")

\$ 58,324,313.98

APPLING COUNTY BOARD OF EDUCATION STATEMENT OF REVENUES, EXPENDITURES AND CHANGES IN FUND BALANCES GOVERNMENTAL FUNDS YEAR ENDED JUNE 30, 2012

	_	GENERAL FUND	_	DISTRICT- WIDE CAPITAL PROJECTS FUND	-	TOTAL
REVENUES						
Property Taxes Sales Taxes	\$	10,254,715.94 51,321.74	\$	3,540,103.47	\$	10,254,715.94 3,591,425.21
State Funds		17,513,001.96	*	22,434.33		17,535,436.29
Federal Funds		4,275,961.61		22, 10 1100		4,275,961.61
Charges for Services		577,542.17				577,542.17
Investment Earnings		13,908.11		11,173.75		25,081.86
Miscellaneous	_	651,818.91	_	4,000.00	-	655,818.91
Total Revenues	\$_	33,338,270.44	\$_	3,577,711.55	\$	36,915,981.99
<u>EXPENDITURES</u>						
Current						
Instruction	\$	21,115,595.24	\$	72,511.93	\$	21,188,107.17
Support Services						
Pupil Services		864,868.04				864,868.04
Improvement of Instructional Services		792,762.91				792,762.91
Educational Media Services		470,755.37				470,755.37
General Administration		513,437.41				513,437.41
School Administration		1,457,005.57				1,457,005.57
Business Administration Maintenance and Operation of Plant		186,266.01 2,499,299.73		46.666.11		186,266.01 2,545,965.84
Maintenance and Operation of Plant Student Transportation Services		1,752,957.88		40,000.11		1,752,957.88
Central Support Services		127,648.42				127,648.42
Other Support Services		170,637.73				170,637.73
Food Services Operation		1,706,515.09				1,706,515.09
Capital Outlay	_	247,992.00	_	6,406,105.83		6,654,097.83
Total Expenditures	\$_	31,905,741.40	\$_	6,525,283.87	\$	38,431,025.27
Net Change in Fund Balances	\$	1,432,529.04	\$	-2,947,572.32	\$	-1,515,043.28
Fund Balances - Beginning	_	6,735,633.87	_	11,675,483.85	-	18,411,117.72
Fund Balances - Ending	\$_	8,168,162.91	\$_	8,727,911.53	\$	16,896,074.44

EXHIBIT "F"

APPLING COUNTY BOARD OF EDUCATION RECONCILIATION OF THE GOVERNMENTAL FUNDS STATEMENT OF REVENUES, EXPENDITURES AND CHANGES IN FUND BALANCES TO THE STATEMENT OF ACTIVITIES JUNE 30, 2012

Total Net Change in Fund Balances - Governmental Funds (Exhibit "E")

-1,515,043.28

Amounts reported for Governmental Activities in the Statement of Activities are different because:

Capital Outlays are reported as expenditures in Governmental Funds. However, in the Statement of Activities, the cost of Capital Assets is allocated over their estimated useful lives as depreciation expense. In the current period, these amounts are:

Capital Outlay \$ 6,806,536.74
Depreciation Expense -1,272,958.43
Excess of Capital Outlay over Depreciation Expense

5,533,578.31

The net effect of various miscellaneous transactions involving capital assets (i.e., sales, trade-ins, donations, and disposals) is to decrease net assets.


-42,693.30

Taxes reported in the Statement of Activities that do not provide current financial resources are not reported as revenues in the funds.

52,882.93

Change in Net Assets of Governmental Activities (Exhibit "B")

\$ 4,028,724.66



APPLING COUNTY BOARD OF EDUCATION STATEMENT OF FIDUCIARY NET ASSETS

EXHIBIT "G"

FIDUCIARY FUNDS JUNE 30, 2012

	_	AGENCY FUNDS
<u>ASSETS</u>		
Cash and Cash Equivalents Investments Accounts Receivable, Net	\$	51,372.37 2,910.85
State	_	10,616.83
Total Assets	\$ =	64,900.05
LIABILITIES		
Funds Held for Others	\$	64,900.05

Note 1: DESCRIPTION OF SCHOOL DISTRICT AND REPORTING ENTITY

REPORTING ENTITY

The Appling County Board of Education (School District) was established under the laws of the State of Georgia and operates under the guidance of a school board elected by the voters and a Superintendent appointed by the Board. The Board is organized as a separate legal entity and has the power to levy taxes and issue bonds. Its budget is not subject to approval by any other entity. Accordingly, the School District is a primary government and consists of all the organizations that compose its legal entity.

Note 2: SUMMARY OF SIGNIFICANT ACCOUNTING POLICIES

BASIS OF PRESENTATION

The School District's basic financial statements are collectively comprised of the District-wide financial statements, fund financial statements and notes to the basic financial statements of the Appling County Board of Education.

District-wide Statements:

The Statement of Net Assets and the Statement of Activities display information about the financial activities of the overall School District, except for fiduciary activities. Eliminations have been made to minimize the double counting of internal activities. Governmental activities generally are financed through taxes, intergovernmental revenues, and other nonexchange transactions.

The Statement of Activities presents a comparison between direct expenses and program revenues for each function of the School District's governmental activities.

- Direct expenses are those that are specifically associated with a program or function and, therefore, are clearly identifiable to a particular function. Indirect expenses (expenses of the School District related to the administration and support of the School District's programs, such as office and maintenance personnel and accounting) are not allocated to programs.
- Program revenues include (a) charges paid by the recipients of goods or services offered by the
 programs and (b) grants and contributions that are restricted to meeting the operational or
 capital requirements of a particular program. Revenues that are not classified as program
 revenues, including all taxes, are presented as general revenues.

Fund Financial Statements:

The fund financial statements provide information about the School District's funds, including fiduciary funds. Eliminations have been made to minimize the double counting of internal activities. Separate statements for each category (governmental and fiduciary) are presented. The emphasis of fund financial statements is on major governmental funds, each displayed in a separate column.

The School District reports the following major governmental funds:

• General Fund is the School District's primary operating fund. It accounts for and reports all financial resources not accounted for and reported in another fund.

 District-wide Capital Projects Fund accounts for and reports financial resources including Special Purpose Local Option Sales Tax (SPLOST) and grants from Georgia Department of Community Affairs that are restricted, committed or assigned to the expenditure for capital outlays, including the acquisition or construction of capital facilities and other capital assets.

The School District reports the following fiduciary fund type:

 Agency funds account for assets held by the School District as an agent for various other funds, governments or individuals.

BASIS OF ACCOUNTING

The basis of accounting determines when transactions are reported on the financial statements. The District-wide governmental and fiduciary fund financial statements are reported using the economic resources measurement focus and the accrual basis of accounting. Revenues are recorded when earned and expenses are recorded at the time liabilities are incurred, regardless of when the related cash flows take place. Nonexchange transactions, in which the School District gives (or receives) value without directly receiving (or giving) equal value in exchange, include property taxes, sales taxes, grants and donations. On an accrual basis, revenue from property taxes is recognized in the fiscal year for which the taxes are levied. Revenue from sales taxes is recognized in the fiscal year in which the underlying transaction (sale) takes place. Revenue from grants and donations is recognized in the fiscal year in which all eligibility requirements have been satisfied.

The School District uses funds to report on its financial position and the results of its operations. Fund accounting is designed to demonstrate legal compliance and to aid financial management by segregating transactions related to certain governmental functions or activities. A fund is a separate accounting entity with a self-balancing set of accounts.

Governmental funds are reported using the current financial resources measurement focus and the modified accrual basis of accounting. Under this method, revenues are recognized when measurable and available. The School District considers all revenues reported in the governmental funds to be available if they are collected within sixty days after year-end. Property taxes, sales taxes and interest are considered to be susceptible to accrual. Expenditures are recorded when the related fund liability is incurred. Capital asset acquisitions are reported as expenditures in governmental funds.

The School District funds certain programs by a combination of specific cost-reimbursement grants, categorical grants, and general revenues. Thus, when program costs are incurred, there are both restricted and unrestricted net assets available to finance the program. It is the School District's policy to first apply grant resources to such programs, followed by cost-reimbursement grants, then general revenues.

CASH AND CASH EQUIVALENTS

Composition of Deposits

Cash and cash equivalents consist of cash on hand, demand deposits and short-term investments with original maturities of three months or less from the date of acquisition in authorized financial institutions. Official Code of Georgia Annotated Section 45-8-14 authorizes the School District to deposit its funds in one or more solvent banks, insured Federal savings and loan associations or insured chartered building and loan associations.

INVESTMENTS

Composition of Investments

Investments made by the School District in nonparticipating interest-earning contracts (such as certificates of deposit) and repurchase agreements are reported at cost. Participating interest-earning contracts and money market investments with a maturity at purchase of one year or less are reported at amortized cost. Both participating interest-earning contracts and money market investments with a maturity at purchase greater than one year are reported at fair value. The Official Code of Georgia Annotated Section 36-83-4 authorizes the School District to invest its funds. In selecting among options for investment or among institutional bids for deposits, the highest rate of return shall be the objective, given equivalent conditions of safety and liquidity. Funds may be invested in the following:

- (1) Obligations issued by the State of Georgia or by other states,
- (2) Obligations issued by the United States government,
- (3) Obligations fully insured or guaranteed by the United States government or a United States government agency,
- (4) Obligations of any corporation of the United States government,
- (5) Prime banker's acceptances,
- (6) The Georgia Fund 1 administered by the State of Georgia, Office of the State Treasurer,
- (7) Repurchase agreements, and
- (8) Obligations of other political subdivisions of the State of Georgia.

The School District does not have a formal policy regarding investment policies that address credit risks, custodial credit risks, concentration of credit risks, interest rate risks or foreign currency risks.

RECEIVABLES

Receivables consist of amounts due from property and sales taxes, grant reimbursements due on Federal, State or other grants for expenditures made but not reimbursed and other receivables disclosed from information available. Receivables are recorded when either the asset or revenue recognition criteria has been met. Receivables recorded on the basic financial statements do not include any amounts which would necessitate the need for an allowance for uncollectible receivables.

PROPERTY TAXES

The Appling County Board of Commissioners fixed the property tax levy for the 2011 tax digest year (calendar year) on September 6, 2011 (levy date). Taxes were due on December 20, 2011 (lien date. Taxes collected within the current fiscal year or within 60 days after year-end on the 2011 tax digest are reported as revenue in the governmental funds for fiscal year 2012. The Appling County Tax Commissioner bills and collects the property taxes for the School District and remits the taxes collected to the School District. Property tax revenues, at the fund reporting level, during the fiscal year ended June 30, 2012, for maintenance and operations amounted to \$10,239,329.70.

The tax millage rate levied for the 2011 tax year (calendar year) for the Appling County Board of Education was as follows (a mill equals \$1 per thousand dollars of assessed value):

School Operations

15.00 mills

SALES TAXES

Special Purpose Local Option Sales Tax, at the fund reporting level, during the year amounted to \$3,540,103.47 and is to be used for capital outlay for educational purposes. This sales tax was authorized by local referendum and the sales tax must be re-authorized at least every five years.

INVENTORIES

Food Inventories

On the basic financial statements, inventories of donated food commodities used in the preparation of meals are reported at their Federally assigned value and purchased foods inventories are reported at cost (first-in, first-out). The School District uses the consumption method to account for inventories whereby donated food commodities are recorded as an asset and as revenue when received, and expenses/expenditures are recorded as the inventory items are used. Purchased foods are recorded as an asset when purchased and expenses/expenditures are recorded as the inventory items are used.

CAPITAL ASSETS

Capital assets purchased, including capital outlay costs, are recorded as expenditures in the fund financial statements at the time of purchase (including ancillary charges). On the District-wide financial statements, all purchased capital assets are valued at cost where historical records are available and at estimated historical cost based on appraisals or deflated current replacement cost where no historical records exist. Donated capital assets are recorded at estimated fair market value on the date donated. Disposals are deleted at depreciated recorded cost. The cost of normal maintenance and repairs that do not add to the value of assets or materially extend the useful lives of the assets is not capitalized. Depreciation is computed using the straight-line method. The School District does not capitalize book collections or works of art. During the fiscal year under review, no events or changes in circumstances affecting a capital asset that may indicate impairment were known to the School District.

Capitalization thresholds and estimated useful lives of capital assets reported in the District-wide statements are as follows:

		Capitalization	Estimated
	_	Policy	Useful Life
Land		Any Amount	N/A
Land Improvements	\$	50,000.00	15 years
Buildings and Improvements	\$	50,000.00	20 to 80 years
Equipment	\$	5,000.00	5 to 15 years
Intangible Assets	\$	10,000.00	15 years

Depreciation is used to allocate the actual or estimated historical cost of all capital assets over estimated useful lives, with the exception of intangible assets which are amortized.

Amortization of intangible assets such as water, timber, and mineral rights, easements, patents, trademarks, copyrights and software is computed using the straight-line method over the estimated useful lives of the assets, generally 15 years.

NET ASSETS

The School District's net assets in the District-wide Statements are classified as follows:

Invested in capital assets, net of related debt - This represents the School District's total investment in capital assets, net of outstanding debt obligations related to those capital assets. To the extent debt has been incurred but not yet expended for capital assets, such amounts are not included as a component of invested in capital assets, net of related debt.

Restricted net assets - These represent resources for which the School District is legally or contractually obligated to spend resources for bus replacement, continuation of Federal programs, debt service and capital projects in accordance with restrictions imposed by external third parties.

Unrestricted net assets - Unrestricted net assets represent resources derived from property taxes, sales taxes, grants and contributions not restricted to specific programs, charges for services, and miscellaneous revenues. These resources are used for transactions relating to the educational and general operations of the School District, and may be used at the discretion of the Board to meet current expenses for those purposes.

FUND BALANCES

The School District's fund balances are classified as follows:

Nonspendable – Amounts that cannot be spent either because they are in a nonspendable form or because they are legally or contractually required to be maintained intact.

Restricted – Constraints are placed on the use of resources are either (1) externally imposed conditions by creditors, grantors, contributors, or laws and regulations of other governments or (2) imposed by law through constitutional provisions or enabling legislation.

Committed – Amounts that can be used only for specific purposes pursuant to constraints imposed by formal action of the Board of Education. The Board of Education is the School District's highest level of decision-making authority, and the formal action that is required to be taken to establish, modify, or rescind a fund balance commitment is a resolution approved by the Board. Committed fund balance also should incorporate contractual obligations to the extent that existing resources in the fund have been specifically committed for use in satisfying those contractual requirements.

Assigned – Amounts that are constrained by the School District's *intent* to be used for specific purposes, but are neither restricted nor committed. The intent should be expressed by (1) the Board of Education or (2) the budget or finance committee, or the Superintendent, or designee, to assign amounts to be used for specific purposes.

Unassigned – The residual classification for the General Fund. This classification represents fund balances that has not been assigned to other funds and that has not been restricted, committed, or assigned to specific purposes within the General Fund.

Fund Balances of the Governmental Funds at June 30, 2012, are as follows:

Nonspendable		
Inventories		\$ 71,560.33
Restricted		
Continuation of Federal Programs	\$ 742,601.26	
Capital Projects	8,727,911.53	9,470,512.79
Assigned		
School Activity Accounts		262,444.59
Unassigned		7,091,556.73
Fund Balance, June 30, 2012		\$ 16,896,074.44

It is the goal of the School District to achieve and maintain a committed, assigned, and unassigned fund balance in the general fund at fiscal year end of not less than 5% of expenditures, not to exceed 15% of the total budget of the subsequent fiscal year, net of any committed reserve balance for capital expenditures and assigned fund balances "to cover unanticipated deficiencies in revenue or unanticipated expenditures", in compliance with Official Code of Georgia Annotated Section 20-2-167(a)5. If the total of the unassigned, assigned, and committed fund balances (net of previous allowances) at fiscal year end falls below the goal, the School District shall develop a restoration plan to achieve and maintain the minimum fund balance.

When multiple categories of fund balance are available for expenditure, the School District will start with the most restricted category and spend those funds first before moving down to the next category with available funds.

USE OF ESTIMATES

The preparation of the financial statements in conformity with accounting principles generally accepted in the United States requires management to make estimates and assumptions that affect the amounts reported in the financial statements and accompanying notes. Actual results may differ from those estimates.

Note 3: BUDGETARY DATA

The budget is a complete financial plan for the School District's fiscal year, and is based upon careful estimates of expenditures together with probable funding sources. The budget is legally adopted each year for the general and capital project funds. There is no statutory prohibition regarding over expenditure of the budget at any level. The budget for all governmental funds, except the various school activity (principal) accounts, is prepared and adopted by fund. The legal level of budgetary control was established by the Board at the aggregate level. The budget for the General Fund was prepared in accordance with accounting principles generally accepted in the United States of America.

The budgetary process begins with the School District's administration presenting an initial budget for the Board's review. The administration makes revisions as necessary based on the Board's guidelines and a tentative budget is approved. After approval of this tentative budget by the Board, such budget is advertised at least once in a newspaper of general circulation in the locality. At the next regularly scheduled meeting of the Board after advertisement, the Board receives comments on

the tentative budget, makes revisions as necessary and adopts a final budget. The approved budget is then submitted, in accordance with provisions of Official Code of Georgia Annotated section 20-2-167(c), to the Georgia Department of Education. The Board may increase or decrease the budget at any time during the year. All unexpended budget authority lapses at fiscal year-end.

The Board must approve, for management purposes, any changes between the appropriations by fund. However, the Superintendent or other personnel so authorized by the Board shall have the authority to transfer appropriations within functions.

See Schedule 1 – General Fund Schedule of Revenues, Expenditures and Changes in Fund Balances – Budget to Actual for a detail of any over/under expenditures during the fiscal year under review.

Note 4: DEPOSITS AND INVESTMENTS

COLLATERALIZATION OF DEPOSITS

Official Code of Georgia Annotated (O.C.G.A.) Section 45-8-12 provides that there shall not be on deposit at any time in any depository for a time longer than ten days a sum of money which has not been secured by surety bond, by guarantee of insurance, or by collateral. The aggregate of the face value of such surety bond and the market value of securities pledged shall be equal to not less than 110 percent of the public funds being secured after the deduction of the amount of deposit insurance. If a depository elects the pooled method (O.C.G.A. Section 45-8-13.1) the aggregate of the market value of the securities pledged to secure a pool of public funds shall be not less than 110 percent of the daily pool balance.

Acceptable security for deposits consists of any one of or any combination of the following:

- (1) Surety bond signed by a surety company duly qualified and authorized to transact business within the State of Georgia.
- (2) Insurance on accounts provided by the Federal Deposit Insurance Corporation,
- (3) Bonds, bills, notes, certificates of indebtedness or other direct obligations of the United States or of the State of Georgia.
- (4) Bonds, bills, notes, certificates of indebtedness or other obligations of the counties or municipalities of the State of Georgia,
- (5) Bonds of any public authority created by the laws of the State of Georgia, providing that the statute that created the authority authorized the use of the bonds for this purpose,
- (6) Industrial revenue bonds and bonds of development authorities created by the laws of the State of Georgia, and
- (7) Bonds, bills, notes, certificates of indebtedness, or other obligations of a subsidiary corporation of the United States government, which are fully guaranteed by the United States government both as to principal and interest or debt obligations issued by or securities guaranteed by the Federal Land Bank, the Federal Home Loan Bank, the Federal Intermediate Credit Bank, the Central Bank for Cooperatives, the Farm Credit Banks, the Federal Home Loan Mortgage Association, and the Federal National Mortgage Association.

CATEGORIZATION OF DEPOSITS

Custodial credit risk is the risk that in the event of a bank failure, the School District's deposits may not be returned to it. The School District does not have a deposit policy for custodial credit risk. At June 30, 2012, the bank balances were \$9,592,663.21. The bank balances were entirely covered by Federal depository insurance or collateralized with securities held by the pledging financial institution in the School District's name or pledging financial institution's trust department or agent but not in the School District's name.

CATEGORIZATION OF INVESTMENTS

At June 30, 2012, the carrying value of the School District's total investments was \$8,887,674.10, which is materially the same as fair value. This investment consisted entirely of funds invested in the Georgia Fund 1, formerly referred to as LGIP, administered by the State of Georgia, Office of the State Treasurer which is not required to be categorized since the School District did not own any specific identifiable securities in the pool. The investment policy of the State of Georgia, Office of the State Treasurer for the Georgia Fund 1 (Primary Liquidity Portfolio) does not provide for investment in derivatives or similar investments. Additional information on the Georgia Fund 1 is disclosed in the *State of Georgia* Comprehensive Annual Financial Report. This audit can be obtained from the Georgia Department of Audits and Accounts at www.audits.ga.gov/SGD/CAFR.html.

The Primary Liquidity Portfolio consists of Georgia Fund 1 which is not registered with the SEC as an investment company but does operate in a manner consistent with the SEC's Rule 2a-7 of the Investment Company Act of 1940. The investment is valued at the pool's share price, \$1.00 per share. The pool is an AAAm rated investment pool by Standard and Poor's. The weighted average maturity of Georgia Fund 1 may not exceed 60 days. The weighted average maturity for Georgia Fund 1 on June 30, 2012, was 48 days.

Note 5: NON-MONETARY TRANSACTIONS

The School District receives food commodities from the United States Department of Agriculture (USDA) for school breakfast and lunch programs. These commodities are recorded at their Federally assigned value. **See Note 2 - Inventories**

Note 6: CAPITAL ASSETS

The following is a summary of changes in the Capital Assets during the fiscal year:

		Balances July 1, 2011		Increases		Decreases		Balances June 30, 2012
Governmental Activities	-		-		_		-	<u> </u>
Capital Assets, Not Being Depreciated:								
Land	\$	684,333.67			\$	11,584.69	\$	672,748.98
Construction Work In Progress		1,474,134.79	\$	1,045,655.46		1,434,806.90		1,084,983.35
	_				_		_	
Total Capital Assets, Not Being Depreciated	\$_	2,158,468.46	\$	1,045,655.46	\$_	1,446,391.59	\$_	1,757,732.33
			· '=				_	_
Capital Assets, Being Depreciated:								
Buildings and Improvements	\$	34,355,399.30	\$	6,183,579.40			\$	40,538,978.70
Equipment		6,042,137.67		495,465.00	\$	263,122.09		6,274,480.58
Land Improvements		3,591,914.00		516,643.78				4,108,557.78
Less: Accumulated Depreciation:								
Buildings and Improvements		5,267,629.83		665,620.54				5,933,250.37
Equipment		4,572,379.00		400,940.19		232,013.48		4,741,305.71
Land Improvements		1,073,274.00		206,397.70				1,279,671.70
	-				_		-	
Total Capital Assets, Being Depreciated, Net	\$	33,076,168.14	\$	5,922,729.75	\$	31,108.61	\$	38,967,789.28
	-		•		_		-	
Governmental Activity Capital Assets - Net	\$	35,234,636.60	\$	6,968,385.21	\$	1,477,500.20	\$	40,725,521.61

Current year depreciation expense by function is as follows:

Instruction		\$ 800,531.57
Support Services		
Improvement of Instructional Services	\$ 7,859.50	
Educational Media Services	18,254.14	
General Administration	37,211.74	
School Administration	94,633.78	
Maintenance and Operation of Plant	20,570.68	
Student Transportation Services	237,506.08	416,035.92
Food Services		 56,390.94
		\$ 1,272,958.43

Note 7: RISK MANAGEMENT

The School District is exposed to various risks of loss related to torts; theft of, damage to, and destruction of assets; errors or omissions; job related illness or injuries to employees; acts of God and unemployment compensation.

The School District participates in the Georgia School Boards Association Risk and Insurance Management System, a public entity risk pool organized on July 1, 1994, to develop and administer a plan to reduce risk of loss on account of general liability, motor vehicle liability, or property damage, including safety engineering and other loss prevention and control techniques, and to administer one or more groups of self-insurance funds, including the processing and defense of claims brought against members of the system. The School District pays an annual premium to the system for its general insurance coverage. Additional coverage is provided through agreements by the system with other companies according to their specialty for property, boiler and machinery (including coverage for flood and earthquake), general liability (including coverage for sexual harassment, molestation and abuse), errors and omissions, crime and automobile risks. Payment of excess insurance for the system varies by line of coverage.

The School District is self-insured with regard to unemployment compensation claims. The School District accounts for claims within the General Fund with expenses/expenditures and liability being reported when it is probable that a loss has occurred, and the amount of that loss can be reasonably estimated.

Changes in the unemployment compensation claims liability during the last two fiscal years are as follows:

			Claims and			
		Beginning of Year	Changes in		Claims	End of Year
	_	Liability	Estimates	_	Paid	Liability
	•	_				
2011	\$	7,415.00	\$ 33,244.62	\$	39,999.62	\$ 660.00
2012	\$	660.00	\$ 7,886.00	\$	6,412.00	\$ 2,134.00

The School District participates in the Georgia Education Workers' Compensation Trust, a public entity risk pool organized on December 1, 1991, to develop, implement and administer a program of workers' compensation self-insurance for its member organizations. The School District pays an annual premium to the Trust for its general workers' compensation insurance coverage. Specific excess of loss insurance coverage is provided through an agreement by the Trust with the Safety National Casualty Company to provide coverage for potential losses sustained by the Trust in excess of \$1,000,000.00 loss per occurrence, up to the statutory limit. Employers' Liability insurance coverage is also provided with limits of \$2,000,000.00. The Trust covers the first \$1,000,000.00 of each Employers Liability claim with Safety National providing additional Employers Liability limits up to a \$2,000,000.00 per occurrence maximum. Safety National Casualty Company also provides aggregate cover to the Trust with a loss fund percentage of 100%, based on the Fund's annual normal premium, up to a maximum limit of indemnity of aggregate limit of \$2,000,000.00.

The School District has purchased a surety bond to provide additional insurance coverage as follows:

Position Covered	Amount
Superintendent	\$50,000.00

Note 8: ON-BEHALF PAYMENTS

The School District has recognized revenues and costs in the amount of \$2,438,658.07 for health insurance and retirement contributions paid on the School District's behalf by the following State Agencies.

Georgia Department of Education
Paid to the Georgia Department of Community Health
For Health Insurance of Certified Personnel
In the amount of \$2,372,339.00

Paid to the Teachers' Retirement System of Georgia For Teachers' Retirement System (TRS) Employer's Cost In the amount of \$35.789.07

Office of State Treasurer
Paid to the Public School Employees' Retirement System
For Public School Employees' Retirement (PSERS) Employer's Cost
In the amount of \$30,530.00

Note 9: SIGNIFICANT COMMITMENTS

The following is an analysis of significant outstanding construction or renovation contracts executed by the School District as of June 30, 2012.

		Unearned
		Executed
Project	_	Contracts
Altamaha Elementary School Renovation	\$	4,253,530.00
Fourth District Elementary School Renovation		754,528.00
Pump Station - Middle School		17,250.00
		_
	\$	5,025,308.00

The amounts described in this note are not reflected in the basic financial statements.

Note 10: SIGNIFICANT CONTINGENT LIABILITIES

Amounts received or receivable principally from the Federal government are subject to audit and review by grantor agencies. This could result in requests for reimbursement to the grantor agency for any costs which are disallowed under grant terms. The School District believes that such disallowances, if any, will be immaterial to its overall financial position. The School District is a defendant in various legal proceedings pertaining to matters incidental to the performance of routine School District operations. The ultimate disposition of these proceedings is not presently determinable, but is not believed to be material to the basic financial statements.

Note 11: POST-EMPLOYMENT BENEFITS

Georgia School Personnel Post-employment Health Benefit Fund

Plan Description. The Georgia School Personnel Post-employment Health Benefit Fund (School OPEB Fund) is a cost-sharing multiple-employer defined benefit post-employment healthcare plan that covers eligible former employees of public school systems, libraries and regional educational service agencies. The School OPEB Fund provides health insurance benefits to eligible former employees and their qualified beneficiaries through the State Employees Health Benefit Plan administered by the Department of Community Health. The Official Code of Georgia Annotated (O.C.G.A.) assigns

the authority to establish and amend the benefit provisions of the group health plans, including benefits for retirees, to the Board of Community Health (Board). The Department of Community Health, which includes the School OPEB Fund, issues a separate stand alone financial audit report and a copy can be obtained from the Georgia Department of Audits and Accounts.

Funding Policy. The contribution requirements of plan members and participating employers are established by the Board in accordance with the current Appropriations Act and may be amended by the Board. Contributions of plan members or beneficiaries receiving benefits vary based on plan election, dependent coverage, and Medicare eligibility and election. For members with fewer than five years of service as of January 1, 2012, contributions also vary based on years of service. On average, members with five years or more of service as of January 1, 2012, pay approximately 25 percent of the cost of the health insurance coverage. In accordance with the Board resolution dated December 8, 2011, for members with fewer than five years of service as of January 1, 2012, the State provides a premium subsidy in retirement that ranges from 0% for fewer than 10 years of service to 75% (but no greater than the subsidy percentage offered to active employees) for 30 or more years of service. The subsidy for eligible dependents ranges from 0% to 55% (but no greater than the subsidy percentage offered to dependents of active employees minus 20%). No subsidy is available to Medicare eligible members not enrolled in a Medicare Advantage Option. The Board of Community Health sets all member premiums by resolution and in accordance with the law and applicable revenue and expense projections. Any subsidy policy adopted by the Board may be changed at any time by Board resolution and does not constitute a contract or promise of any amount of subsidy.

Participating employers are statutorily required to contribute in accordance with the employer contribution rates established by the Board. The contribution rates are established to fund all benefits due under the health insurance plans for both active and retired employees based on projected "pay-as-you-go" financing requirements. Contributions are not based on the actuarially calculated annual required contribution (ARC) which represents a level of funding that, if paid on an ongoing basis, is projected to cover normal cost each year and amortize any unfunded actuarial liabilities (or funding excess) over a period not to exceed thirty years.

The combined active and retiree contribution rates established by the Board for employers participating in the School OPEB Fund were as follows for the fiscal year ended June 30, 2012:

For certificated teachers, librarians and regional educational service agencies and certain other eligible participants:

June 2011 1.429% of covered payroll for July coverage
July 2011 18.534% of covered payroll for August coverage

August 2011 - March 2012 24.000% of covered payroll for September - April coverage

April 2012 - June 2012 3.958% of covered payroll for May - July coverage

For non-certificated school personnel:

July 2011 - August 2011 \$246.20 per member per month September 2011 - June 2012 \$296.20 per member per month

No additional contribution was required by the Board for fiscal year 2012 nor contributed to the School OPEB Fund to prefund retiree benefits. Such additional contribution amounts are determined annually by the Board in accordance with the School plan for other post-employment benefits and are subject to appropriation.

The School District's combined active and retiree contributions to the health insurance plans, which equaled the required contribution, for the current fiscal year and the preceding two fiscal years were as follows:

		Percentage	9	Required
Fiscal	Year	Contribute	d	Contribution
202	12	100%	\$	3,210,799.44
202	11	100%	\$	2,982,897.49
20:	10	100%	\$	2,992,430.47

Note 12: RETIREMENT PLANS

TEACHERS' RETIREMENT SYSTEM OF GEORGIA (TRS)

Plan Description. The TRS is a cost-sharing multiple-employer defined benefit plan created in 1943 by an act of the Georgia General Assembly to provide retirement benefits for qualifying employees in educational service. A Board of Trustees comprised of active and retired members and ex-officio State employees is ultimately responsible for the administration of TRS. The Teachers' Retirement System of Georgia issues a separate stand alone financial audit report and a copy can be obtained from the Georgia Department of Audits and Accounts.

On October 25, 1996, the Board created the Supplemental Retirement Benefits Plan of the Georgia Teachers' Retirement System (SRBP-TRS). SRBP-TRS was established as a qualified excess benefit plan in accordance with Section 415 of the Internal Revenue Code (IRC) as a portion of TRS. The purpose of SRBP-TRS is to provide retirement benefits to employees covered by TRS whose benefits are otherwise limited by IRC Section 415. Beginning July 1, 1997, all members and retired former members in TRS are eligible to participate in the SRBP-TRS whenever their benefits under TRS exceed the IRC Section 415 imposed limitation on benefits.

TRS provides service retirement, disability retirement, and survivor's benefits. The benefit structure of TRS is defined and may be amended by State statute. A member is eligible for normal service retirement after 30 years of creditable service, regardless of age, or after 10 years of service and attainment of age 60. A member is eligible for early retirement after 25 years of creditable service.

Normal retirement (pension) benefits paid to members are equal to 2% of the average of the member's two highest paid consecutive years of service, multiplied by the number of years of creditable service up to 40 years. Early retirement benefits are reduced by the lesser of one-twelfth of 7% for each month the member is below age 60 or by 7% for each year or fraction thereof by which the member has less than 30 years of service. It is also assumed that certain cost-of-living adjustments, based on the Consumer Price Index, will be made in future years. Retirement benefits are payable monthly for life. A member may elect to receive a partial lump-sum distribution in addition to a reduced monthly retirement benefit. Death, disability and spousal benefits are also available.

Funding Policy. TRS is funded by member and employer contributions as adopted and amended by the Board of Trustees. Members become fully vested after 10 years of service. If a member terminates with less than 10 years of service, no vesting of employer contributions occurs, but the member's contributions may be refunded with interest. Member contributions are limited by State law to not less than 5% or more than 6% of a member's earnable compensation. Member contributions as adopted by the Board of Trustees for the fiscal year ended June 30, 2012, were


5.53% of annual salary. The member contribution rate will increase to 6.00% effective July 1, 2012. Employer contributions required for fiscal year 2012 were 10.28% of annual salary as required by the June 30, 2009, actuarial valuation. The employer contribution rate will increase to 11.41% effective July 1, 2012.

Employer contributions for the current fiscal year and the preceding two fiscal years are as follows:

•	Fiscal Year	Percentage Contributed	 Required Contribution
	2012	100%	\$ 1,859,610.95
	2011	100%	\$ 1,886,923.64
	2010	100%	\$ 1,885,928.13

PUBLIC SCHOOL EMPLOYEES' RETIREMENT SYSTEM (PSERS)

Bus drivers, lunchroom personnel, and maintenance and custodial personnel are members of the Public School Employees' Retirement System of Georgia. The System is funded by contributions by the employees and by the State of Georgia. The School District makes no contribution to this plan.



APPLING COUNTY BOARD OF EDUCATION GENERAL FUND

SCHEDULE OF REVENUES, EXPENDITURES AND CHANGES IN FUND BALANCES BUDGET AND ACTUAL

YEAR ENDED JUNE 30, 2012

	_	NONAPPROPRIATED BUDGETS ORIGINAL (1) FINAL (1)		_	ACTUAL AMOUNTS		VARIANCE OVER/UNDER	
REVENUES								
Property Taxes Sales Taxes State Funds Federal Funds Charges for Services Investment Earnings Miscellaneous	\$	9,485,040.00 16,079,657.00 1,243,000.00 317,050.00 7,600.00 188,564.00	\$	9,485,040.00 16,863,195.99 4,321,029.00 317,050.00 7,600.00 188,564.00	\$	10,254,715.94 51,321.74 17,513,001.96 4,275,961.61 577,542.17 13,908.11 651,818.91	\$	769,675.94 51,321.74 649,805.97 -45,067.39 260,492.17 6,308.11 463,254.91
Total Revenues	\$_	27,320,911.00	\$_	31,182,478.99	\$_	33,338,270.44	\$_	2,155,791.45
EXPENDITURES								
Current Instruction Support Services Pupil Services Improvement of Instructional Services Educational Media Services General Administration School Administration Business Administration Maintenance and Operation of Plant Student Transportation Services Central Support Services Other Support Services Food Services Operation Capital Outlay	\$	17,606,258.46 788,085.13 523,664.50 461,489.70 599,359.00 1,547,077.80 186,029.00 2,404,610.40 1,500,120.00 122,873.00 70,829.20 1,597,900.00	\$	19,807,137.46 956,619.13 998,528.50 461,489.70 654,193.00 1,547,077.80 186,029.00 2,404,610.40 1,540,423.00 126,553.00 180,219.20 1,597,900.00	\$	21,115,595.24 864,868.04 792,762.91 470,755.37 513,437.41 1,457,005.57 186,266.01 2,499,299.73 1,752,957.88 127,648.42 170,637.73 1,706,515.09 247,992.00	\$	-1,308,457.78 91,751.09 205,765.59 -9,265.67 140,755.59 90,072.23 -237.01 -94,689.33 -212,534.88 -1,095.42 9,581.47 -108,615.09 -247,992.00
Total Expenditures	\$_	27,408,296.19	\$	30,460,780.19	\$	31,905,741.40	\$	-1,444,961.21
Net Change in Fund Balances	\$	-87,385.19	\$	721,698.80	\$	1,432,529.04	\$	710,830.24
Fund Balances - Beginning		6,735,052.84		6,735,052.84		6,735,633.87		581.03
Adjustments	_		_	-34,086.11	=		_	34,086.11
Fund Balances - Ending	\$_	6,647,667.65	\$_	7,422,665.53	\$_	8,168,162.91	\$_	745,497.38

Notes to the Schedule of Revenues, Expenditures and Changes in Fund Balances Budget and Actual

(1) Original and Final Budget amounts do not include actual revenues (\$854,675.71) or expenditures (\$824,664.96) of the various principal accounts.

The accompanying schedule of revenues, expenditures and changes in fund balances budget and actual is presented on the modified accrual basis of accounting which is the basis of accounting used in the presentation of the fund financial statements.

APPLING COUNTY BOARD OF EDUCATION SCHEDULE OF EXPENDITURES OF FEDERAL AWARDS YEAR ENDED JUNE 30, 2012

FUNDING AGENCY PROGRAM/GRANT		PASS- THROUGH ENTITY EDA ID MBER NUMBER		PENDITURES IN PERIOD
Agriculture, U. S. Department of				
Child Nutrition Cluster				
Pass-Through From Georgia Department of Education Food Services				
School Breakfast Program	* 10.	553 N/A		(2)
National School Lunch Program	* 10.	555 N/A	\$	1,663,271.29 (1)
Total Child Nutrition Cluster			\$	1,663,271.29
Other Programs				
Pass-Through From Georgia Department of Education				
Food Services				
ARRA - Child Nutrition Discretionary Grants Limited Availability	10.	579 N/A		15,000.00
Total U.S. Department of Agriculture			\$	1,678,271.29
Education, U. S. Department of				
Special Education Cluster				
Pass-Through From Georgia Department of Education				
Special Education Grants to States	* 84	027 N/A	\$	699,339.96
Preschool Grants	O 1.	173 N/A	Ψ	31,168.80
Total Special Education Cluster			\$	730,508.76
Title I, Part A Cluster				
Pass-Through From Georgia Department of Education				
ARRA - Title I Grants to Local Educational Agencies		389 N/A	\$	23,410.09
Title I Grants to Local Educational Agencies	84.	010 N/A		1,484,028.87
Total Title I, Part A Cluster			\$	1,507,438.96
Other Programs				
Pass-Through From Georgia Department of Education				
Career and Technical Education - Basic Grants to States	84.	048 N/A	\$	43,548.00
Education Jobs Fund	84.	410 N/A		8,791.00
English Language Acquisition Grants		365 N/A		19,122.39
Improving Teacher Quality State Grants		367 N/A		201,027.87
Migrant Education - State Grant Program Rural Education		011 N/A 358 N/A		188,479.81
Rural Education	84.	358 N/A		76,341.88
Total Other Programs			\$	537,310.95
Total U. S. Department of Education			\$	2,775,258.67
Health and Human Services, U.S. Department of				
Child Care and Development Fund Cluster				
Pass-Through From Bright From the Start:				
Georgia Department of Early Care and Learning				
ARRA - Child Care and Development Block Grant	93.	713 N/A	\$	1,000.00
Total Expenditures of Federal Awards			\$	4,454,529.96
			· 	

N/A = Not Available

APPLING COUNTY BOARD OF EDUCATION SCHEDULE OF EXPENDITURES OF FEDERAL AWARDS YEAR ENDED JUNE 30, 2012

Notes to the Schedule of Expenditures of Federal Awards

- (1) Includes the Federally assigned value of donated commodities for the Food Donation Program in the amount of \$186,882.17.
- (2) Expenditures for the funds earned on the School Breakfast Program (\$316,826.97) were not maintained separately and are included in the 2012 National School Lunch Program.

Major Programs are identified by an asterisk (*) in front of the CFDA number.

The School District did not provide Federal Assistance to any Subrecipient.

The accompanying schedule of expenditures of Federal awards includes the Federal grant activity of the Appling County Board of Education and is presented on the modified accrual basis of accounting which is the basis of accounting used in the presentation of the fund financial statements.

See notes to the basic financial statements.

APPLING COUNTY BOARD OF EDUCATION SCHEDULE OF STATE REVENUE YEAR ENDED JUNE 30, 2012

		GOVERNMENTAL FUND TYPES		
			CAPITAL	
		GENERAL	PROJECTS	
ICY/FUNDING		FUND	FUND	TOTAL
RANTS				
Bright From the Start:				
Georgia Department of Early Care and Learning				
Pre-Kindergarten Program	\$	783,538.99	\$	783,538
Community Affairs, Georgia Department of				
Governor's Emergency Funds (1)		\$	22,434.33	22,434
Education, Georgia Department of				
Quality Basic Education				
Direct Instructional Cost				
Kindergarten Program		941,432.00		941,432
Kindergarten Program - Early Intervention Program		127,805.00		127,805
Primary Grades (1-3) Program		2,174,120.00		2,174,120
Primary Grades - Early Intervention (1-3) Program		254,569.00		254,569
Upper Elementary Grades (4-5) Program		965,314.00		965,314
Upper Elementary Grades - Early Intervention (4-5) Program		283,014.00		283,014
Middle Grades (6-8) Program		22,508.00		22,508
Middle School (6-8) Program		1,610,936.00		1,610,936
High School General Education (9-12) Program		1,391,837.00		1,391,837
Vocational Laboratory (9-12) Program		587,546.00		587,546
Students with Disabilities		2,791,450.00		2,791,450
Gifted Student - Category VI		292,500.00		292,500
Remedial Education Program		231,789.00		231,789
Alternative Education Program		135,034.00		135,034
English For Speakers of Other Languages (ESOL)		180,612.00		180,612
Media Center Program		318,575.00		318,575
20 Days Additional Instruction		94,664.00		94,664
Staff and Professional Development		71,187.00		71,187.
Indirect Cost		,		,
Central Administration		465,632.00		465,632.
School Administration		764,081.00		764,081.
Facility Maintenance and Operations		835,654.00		835,654
Amended Formula Adjustment		-2,722,534.00		-2,722,534
Categorical Grants		2,122,554.00		2,122,004
Pupil Transportation				
Regular		622,589.00		622,589.
-				
Education Equalization Funding Grant		986,469.00		986,469
Food Services		51,416.00		51,416
Vocational Education		141,120.00		141,120
Vocational Supervisors		14,094.00		14,094
Nursing Services		65,243.00		65,243
State Health Reimbursement		24,492.80		24,492
Other State Programs				
Bus Replacement - State Bonds		381,315.00		381,315
Dual Enrollment		3,765.00		3,765
Equalization		45,133.00		45,133.
Health Insurance		2,372,339.00		2,372,339
Math and Science Supplements		5,329.10		5,329
Preschool Handicapped Program		46,892.00		46,892
Residential and Reintegration Services		85,222.00		85,222
Teachers' Retirement		35,789.07		35,789
Office of State Treasurer				
Public School Employees' Retirement		30,530.00		30,530
	-			

 $^{(1) \ \} The purpose of the funds is to assist in the construction of a physical education building at Appling County Middle School.$

APPLING COUNTY BOARD OF EDUCATION SCHEDULE OF APPROVED LOCAL OPTION SALES TAX PROJECTS YEAR ENDED JUNE 30, 2012


PROJECT	=	ORIGINAL ESTIMATED COST (1)	CURRENT ESTIMATED COSTS (2)	AMOUNT EXPENDED IN CURRENT YEAR (3)	AMOUNT EXPENDED IN PRIOR YEARS (3)	TOTAL COMPLETION COST	EXCESS PROCEEDS NOT EXPENDED (4)	ESTIMATED COMPLETION DATE
2011 SPLOST REFERENDUM								
(1) Acquiring, constructing and equipping new school buildings and facilities useful and desirable in connection therewith, including a new Pre-K center;	\$	3,500,000.00 \$	3,796,279.69 \$	2,717,197.85 \$	1,079,081.84 \$	3,796,279.69 \$	53,720.31	Completed
(2) Access drive to Highway 1 and a transportation facility, adding to, renovating, repairing, demolishing, improving, furnishing and equipping existing school buildings and other buildings and facilities useful and desirable in connection therewith, including but not limited to additional classrooms, playgrounds, physical education/athletic facilities, roofing, HVAC, sewer sanitation system and paving, acquiring land for		42.500.000.00	42.450.000.00	2 020 540 00	4.402.000.40			lura 2012
school purposes;		13,500,000.00	13,150,000.00	3,636,540.09	4,463,298.18			June 2013
(3) System-wide technology improvements;		1,000,000.00	1,000,000.00		131,189.09			June 2013
(4) Acquiring new school equipment, including school buses and other school vehicles; and		1,000,000.00	1,022,184.00	480,349.00	541,835.00			June 2013
(5) Purchasing textbooks.	_	1,000,000.00	1,000,000.00	72,511.93	389,462.26			June 2013
	\$	20,000,000.00 \$	19,968,463.69 \$	6,906,598.87 \$	6,604,866.37 \$	3,796,279.69 \$	53,720.31	

⁽¹⁾ The School District's original cost estimate as specified in the resolution calling for the imposition of the Local Option Sales Tax.

⁽²⁾ The School District's current estimate of total cost for the projects. Includes all cost from project inception to completion.

⁽³⁾ The voters of Appling County approved the imposition of a 1% sales tax to fund the above projects. Amounts expended for these projects may include sales tax proceeds, state, local property taxes and/or other funds over the life of the projects.

⁽⁴⁾ Project (1) / 2011 SPLOST Referendum was completed in June 2012 with total actual expenditures of \$3,796,279.69. The previous estimated cost was \$3,850,000.00. The surplus of SPLOST proceeds will be used to fund other approved SPLOST projects.



APPLING COUNTY BOARD OF EDUCATION GENERAL FUND - QUALITY BASIC EDUCATION PROGRAMS (QBE) ALLOTMENTS AND EXPENDITURES - BY PROGRAM YEAR ENDED JUNE 30, 2012

ALLOTMENTS
FROM GEORGIA

		DEPARTMENT OF	ELIG	iBLI	E QBE PROGRAM (COSTS	
DESCRIPTION	_	EDUCATION (1)(2)	SALARIES		OPERATIONS		TOTAL
Direct Instructional Programs							
Kindergarten Program	\$	1,152,127.00 \$	1,392,923.19	\$	34,778.67	\$	1,427,701.86
Kindergarten Program-Early Intervention Program		161,282.00	178,829.19				178,829.19
Primary Grades (1-3) Program		2,604,361.00	2,155,834.11		22,339.32		2,178,173.43
Primary Grades-Early Intervention (1-3) Program		300,780.00	437,375.59				437,375.59
Upper Elementary Grades (4-5) Program		1,163,240.00	1,371,666.95		7,128.19		1,378,795.14
Upper Elementary Grades-Early Intervention (4-5)							
Program		339,577.00	196,036.03				196,036.03
Middle Grades (6-8) Program		25,947.00			16,293.38		16,293.38
Middle School (6-8) Program		1,965,987.00	2,187,898.80		78,281.75		2,266,180.55
High School General Education (9-12) Program		1,674,886.00	2,417,355.57		182,705.18		2,600,060.75
Vocational Laboratory (9-12) Program		700,842.00	799,687.76		33,252.17		832,939.93
Students with Disabilities		3,327,534.00					
Category I			150,168.17				150,168.17
Category II			273,075.34				273,075.34
Category III			2,010,121.84		25,025.74		2,035,147.58
Category IV			706,829.44		13,951.07		720,780.51
Category V			381,853.68				381,853.68
Gifted Student - Category VI		357,073.00	170,307.70		1,621.23		171,928.93
Remedial Education Program		264,757.00	128,888.93				128,888.93
Alternative Education Program		163,471.00	16,074.96				16,074.96
English Speakers of Other Languages (ESOL)	_	208,994.00	252,949.91	_			252,949.91
TOTAL DIRECT INSTRUCTIONAL PROGRAMS	\$	14,410,858.00 \$	15,227,877.16	\$	415,376.70	\$	15,643,253.86
Media Center Program		383,446.00	443,045.12		26,313.10		469,358.22
Staff and Professional Development	_	85,372.00		_			46,764.89
TOTAL QBE FORMULA FUNDS	\$	14,879,676.00 \$	15,670,922.28	\$	441,689.80	\$	16,159,376.97

⁽¹⁾ Comprised of State Funds plus Local Five Mill Share

⁽²⁾ Allotments do not include the impact of the State amended formula adjustment.

SECTION II COMPLIANCE AND INTERNAL CONTROL REPORTS



DEPARTMENT OF AUDITS AND ACCOUNTS

270 Washington Street, S.W., Suite 1-156 Atlanta, Georgia 30334-8400

Greg S. Griffin STATE AUDITOR (404) 656-2174

April 16, 2013

Honorable Nathan Deal, Governor Members of the General Assembly Members of the State Board of Education and Superintendent and Members of the Appling County Board of Education

INDEPENDENT AUDITOR'S REPORT ON INTERNAL CONTROL OVER FINANCIAL REPORTING AND ON COMPLIANCE AND OTHER MATTERS BASED ON AN AUDIT OF FINANCIAL STATEMENTS PERFORMED IN ACCORDANCE WITH GOVERNMENT AUDITING STANDARDS

Ladies and Gentlemen:

We have audited the financial statements of the governmental activities, each major fund, and the aggregate remaining fund information of Appling County Board of Education as of and for the year ended June 30, 2012, which collectively comprise Appling County Board of Education's basic financial statements and have issued our report thereon dated April 16, 2013. We conducted our audit in accordance with auditing standards generally accepted in the United States of America and the standards applicable to financial audits contained in *Government Auditing Standards*, issued by the Comptroller General of the United States.

Internal Control Over Financial Reporting

Management of Appling County Board of Education is responsible for establishing and maintaining effective internal control over financial reporting. In planning and performing our audit, we considered Appling County Board of Education's internal control over financial reporting as a basis for designing our auditing procedures for the purpose of expressing our opinions on the financial statements, but not for the purpose of expressing an opinion on the effectiveness of the Appling County Board of Education's internal control over financial reporting. Accordingly, we do not express an opinion on the effectiveness of the Appling County Board of Education's internal control over financial reporting.

A *deficiency in internal control* exists when the design or operation of a control does not allow management or employees, in the normal course of performing their assigned functions, to prevent or detect and correct misstatements on a timely basis. A *material weakness* is a deficiency, or combination of deficiencies, in internal control, such that there is a reasonable possibility that a material misstatement of the entity's financial statements will not be prevented, or detected and corrected on a timely basis.

Our consideration of internal control over financial reporting was for the limited purpose described in the first paragraph of this section and was not designed to identify all deficiencies in internal control over financial reporting that might be deficiencies, significant deficiencies or material weaknesses. We did not identify any deficiencies in internal control over financial reporting that we consider to be material weaknesses, as defined above.

Compliance and Other Matters

As part of obtaining reasonable assurance about whether Appling County Board of Education's financial statements are free of material misstatement, we performed tests of its compliance with certain provisions of laws, regulations, contracts and grant agreements, noncompliance with which could have a direct and material effect on the determination of financial statement amounts. However, providing an opinion on compliance with those provisions was not an objective of our audit, and accordingly, we do not express such an opinion. The results of our tests disclosed no instances of noncompliance or other matters that are required to be reported under *Government Auditing Standards*.

We noted certain matters that we have reported to management of Appling County Board of Education in a separate letter dated April 16, 2013.

This report is intended solely for the information and use of management, members of the Appling County Board of Education, others within the entity, Federal awarding agencies and pass-through entities and is not intended to be and should not be used by anyone other than these specified parties.

Respectfully submitted,

Greg & Briggin

Greg S. Griffin State Auditor

GSG:as 2012YB-10



DEPARTMENT OF AUDITS AND ACCOUNTS

270 Washington Street, S.W., Suite 1-156 Atlanta, Georgia 30334-8400

Greg S. Griffin STATE AUDITOR (404) 656-2174

April 16, 2013

Honorable Nathan Deal, Governor
Members of the General Assembly
Members of the State Board of Education
and
Superintendent and Members of the
Appling County Board of Education

INDEPENDENT AUDITOR'S REPORT ON COMPLIANCE WITH REQUIREMENTS THAT COULD HAVE A DIRECT AND MATERIAL EFFECT ON EACH MAJOR PROGRAM AND ON INTERNAL CONTROL OVER COMPLIANCE IN ACCORDANCE WITH OMB CIRCULAR A-133

Ladies and Gentlemen:

Compliance

We have audited Appling County Board of Education's compliance with the types of compliance requirements described in the *OMB Circular A-133 Compliance Supplement* that could have a direct and material effect on each of its major Federal programs for the year ended June 30, 2012. Appling County Board of Education's major Federal programs are identified in the Summary of Auditor's Results section of the accompanying Schedule of Findings and Questioned Costs. Compliance with the requirements of laws, regulations, contracts, and grants applicable to each of its major Federal programs is the responsibility of Appling County Board of Education's management. Our responsibility is to express an opinion on Appling County Board of Education's compliance based on our audit.

We conducted our audit of compliance in accordance with auditing standards generally accepted in the United States of America; the standards applicable to financial audits contained in *Government Auditing Standards*, issued by the Comptroller General of the United States; and OMB Circular A-133, *Audits of States, Local Governments, and Non-Profit Organizations*. Those standards and OMB Circular A-133 require that we plan and perform the audit to obtain reasonable assurance about whether noncompliance with the types of compliance requirements referred to above that could have a direct and material effect on a major Federal program occurred. An audit includes examining, on a test basis, evidence about the Appling County Board of Education's compliance with those requirements and performing such other procedures as we considered necessary in the circumstances. We believe that our audit provides a reasonable basis for our opinion. Our audit does not provide a legal determination on Appling County Board of Education's compliance with those requirements.

In our opinion, the Appling County Board of Education complied, in all material respects, with the compliance requirements referred to above that could have a direct and material effect on each of its major Federal programs for the year ended June 30, 2012.

Internal Control Over Compliance

Management of Appling County Board of Education is responsible for establishing and maintaining effective internal control over compliance with the requirements of laws, regulations, contracts, and grants applicable to Federal programs. In planning and performing our audit, we considered Appling County Board of Education's internal control over compliance with the requirements that could have a direct and material effect on a major Federal program to determine the auditing procedures for the purpose of expressing our opinion on compliance and to test and report on internal control over compliance in accordance with OMB Circular A-133, but not for the purpose of expressing an opinion on the effectiveness of internal control over compliance. Accordingly, we do not express an opinion on the effectiveness of the Appling County Board of Education's internal control over compliance.

A deficiency in internal control over compliance exists when the design or operation of a control over compliance does not allow management or employees, in the normal course of performing their assigned functions, to prevent, or detect and correct, noncompliance with a type of compliance requirement of a Federal program on a timely basis. A material weakness in internal control over compliance is a deficiency, or combination of deficiencies, in internal control over compliance, such that there is a reasonable possibility that material noncompliance with a type of compliance requirement of a Federal program will not be prevented, or detected and corrected, on a timely basis.

Our consideration of internal control over compliance was for the limited purpose described in the first paragraph of this section and was not designed to identify all deficiencies in internal control over compliance that might be deficiencies, significant deficiencies, or material weaknesses. We did not identify any deficiencies in internal control over compliance that we consider to be *material weaknesses*, as defined above.

This report is intended solely for the information and use of management, members of the Appling County Board of Education, others within the entity, Federal awarding agencies and pass-through entities and is not intended to be and should not be used by anyone other than these specified parties.

Respectfully submitted,

Greg & Diffin

Greg S. Griffin State Auditor

GSG:as 2012SA-10

SECTION III

AUDITEE'S RESPONSE TO PRIOR YEAR FINDINGS AND QUESTIONED COSTS

APPLING COUNTY BOARD OF EDUCATION AUDITEE'S RESPONSE SUMMARY SCHEDULE OF PRIOR YEAR FINDINGS AND QUESTIONED COSTS YEAR ENDED JUNE 30, 2012

PRIOR YEAR FINANCIAL STATEMENT FINDINGS AND QUESTIONED COSTS

FINDING CONTROL NUMBER	AUDITEE'S RESPONSE/STATUS	SEE AUDITOR'S <u>COMMENTS</u>
FS-6011-10-01 FS-6011-11-01	Further Action Not Warranted Further Action Not Warranted	(1) (1)

AUDITOR'S COMMENTS

(1) Findings/internal control deficiencies of this nature, that are not deemed significant deficiencies or material weaknesses and do not require reporting in the audit report in accordance with *Statements on Auditing Standards* (SAS) 115 or *Governmental Auditing Standards* (Yellow Book), will be communicated in a management letter.

PRIOR YEAR FEDERAL AWARD FINDINGS AND QUESTIONED COSTS

No matters were reported.

SECTION IV FINDINGS AND QUESTIONED COSTS

APPLING COUNTY BOARD OF EDUCATION SCHEDULE OF FINDINGS AND QUESTIONED COSTS YEAR ENDED JUNE 30, 2012

I SUMMARY OF AUDITOR'S RESULTS

Financial Statements

Type of auditor's report issue:

Governmental Activities; General Fund; Capital Projects Fund;

Aggregate Remaining Fund Information Unqualified

Internal control over financial reporting:

• Material weakness identified?
No

Significant deficiency identified?
None Reported

Noncompliance material to financial statements noted:

No

Federal Awards

Internal Control over major programs:

Material weakness identified?
No

Significant deficiency identified?None Reported

Type of auditor's report issued on compliance for major programs:

All major programs Unqualified

Any audit findings disclosed that are required to be reported in accordance with OMB Circular A-133, Section 510(a)?

No

Identification of major programs:

<u>CFDA Numbers</u> <u>Name of Federal Program or Cluster</u>

10.553, 10.555 Child Nutrition Cluster 84.027, 84.173 Special Education Cluster

Dollar threshold used to distinguish between Type A and Type B programs: \$300,000.00

Auditee qualified as low-risk auditee?

II FINANCIAL STATEMENT FINDINGS AND QUESTIONED COSTS

No matters were reported.

III FEDERAL AWARD FINDINGS AND QUESTIONED COSTS

No matters were reported.