

# EVANS COUNTY BOARD OF EDUCATION CLAXTON, GEORGIA


ANNUAL FINANCIAL REPORT FOR THE FISCAL YEAR ENDED JUNE 30, 2016 (Including Independent Auditor's Reports)



# EVANS COUNTY BOARD OF EDUCATION

# - TABLE OF CONTENTS -

		<u>Page</u>
	SECTION I	
	FINANCIAL	
INDEPE	NDENT AUDITOR'S REPORT	
	REQUIRED SUPPLEMENTARY INFORMATION	
MANAGE	EMENT'S DISCUSSION AND ANALYSIS	i
EXHIBITS	S BASIC FINANCIAL STATEMENTS	
А В	GOVERNMENT-WIDE FINANCIAL STATEMENTS STATEMENT OF NET POSITION STATEMENT OF ACTIVITIES	1 2
С	FUND FINANCIAL STATEMENTS  BALANCE SHEET  GOVERNMENTAL FUNDS	4
D	RECONCILIATION OF THE GOVERNMENTAL FUNDS BALANCE SHEET TO THE STATEMENT OF NET POSITION	5
E	STATEMENT OF REVENUES, EXPENDITURES AND CHANGES IN FUND BALANCES	
F	GOVERNMENTAL FUNDS RECONCILIATION OF THE GOVERNMENTAL FUNDS STATEMENT OF REVENUES, EXPENDITURES AND CHANGES IN FUND	6
G	BALANCES TO THE STATEMENT OF ACTIVITIES STATEMENT OF FIDUCIARY NET POSITION	7
Н	FIDUCIARY FUNDS NOTES TO THE BASIC FINANCIAL STATEMENTS	8 9
SCHEDL		
	REQUIRED SUPPLEMENTARY INFORMATION	
1	SCHEDULE OF PROPORTIONATE SHARE OF THE NET PENSION LIABILITY TEACHERS RETIREMENT SYSTEM OF GEORGIA	29
2	SCHEDULE OF PROPORTIONATE SHARE OF THE NET PENSION LIABILITY PUBLIC SCHOOL EMPLOYEES RETIREMENT SYSTEM OF GEORGIA	30
3	SCHEDULE OF CONTRIBUTIONS - TEACHERS RETIREMENT SYSTEM OF GEORGIA	31
4 5	NOTES TO THE REQUIRED SUPPLEMENTARY INFORMATION SCHEDULE OF REVENUES, EXPENDITURES AND CHANGES IN FUND BALANCES - BUDGET AND ACTUAL	32
	GENERAL FUND	33




# EVANS COUNTY BOARD OF EDUCATION

# - TABLE OF CONTENTS -


	<u>Page</u>
SECTION I	
FINANCIAL	
SCHEDULES	
SUPPLEMENTARY INFORMATION	
6 SCHEDULE OF EXPENDITURES OF FEDERAL AWARDS 7 SCHEDULE OF STATE REVENUE 8 SCHEDULE OF APPROVED LOCAL OPTION SALES TAX	34 35 37
SECTION II	
COMPLIANCE AND INTERNAL CONTROL REPORTS	
INDEPENDENT AUDITOR'S REPORT ON INTERNAL CONTROL OVER FINANCIAL REPORTING AND ON COMPLIANCE AND OTHER MATTERS BASED ON AN AUDIT OF FINANCIAL STATEMENTS PERFORMED IN ACCORDANCE WITH GOVERNMENT AUDITING STANDARDS	
INDEPENDENT AUDITOR'S REPORT ON COMPLIANCE FOR EACH MAJOR PROGRAM AND ON INTERNAL CONTROL OVER COMPLIANCE REQUIRED BY THE UNIFORM GUIDANCE	
SECTION III	
AUDITEE'S RESPONSE TO PRIOR YEAR FINDINGS AND QUESTIONED COSTS	
SUMMARY SCHEDULE OF PRIOR YEAR FINDINGS AND QUESTIONED COSTS	
SECTION IV	
FINDINGS AND QUESTIONED COSTS	

SCHEDULE OF FINDINGS AND QUESTIONED COSTS



SECTION I

FINANCIAL



270 Washington Street, S.W., Suite 1-156 Atlanta, Georgia 30334-8400

Greg S. Griffin STATE AUDITOR (404) 656-2174

March 28, 2017

Honorable Nathan Deal, Governor Members of the General Assembly Members of the State Board of Education and Superintendent and Members of the Evans County Board of Education

#### INDEPENDENT AUDITOR'S REPORT

Ladies and Gentlemen:

#### Report on the Financial Statements

We have audited the accompanying financial statements of the governmental activities, each major fund, and the aggregate remaining fund information of the Evans County Board of Education (School District), as of and for the year ended June 30, 2016, and the related notes to the financial statements, which collectively comprise the School District's basic financial statements as listed in the table of contents.


#### Management's Responsibility for the Financial Statements

Management is responsible for the preparation and fair presentation of these financial statements in accordance with accounting principles generally accepted in the United States of America; this includes the design, implementation, and maintenance of internal control relevant to the preparation and fair presentation of financial statements that are free from material misstatement, whether due to fraud or error.

### Auditor's Responsibility

Our responsibility is to express opinions on these financial statements based on our audit. We conducted our audit in accordance with auditing standards generally accepted in the United States of America and the standards applicable to financial audits contained in *Government Auditing Standards*, issued by the Comptroller General of the United States. Those standards require that we plan and perform the audit to obtain reasonable assurance about whether the financial statements are free from material misstatement.

An audit involves performing procedures to obtain audit evidence about the amounts and disclosures in the financial statements. The procedures selected depend on the auditor's judgment, including the assessment of the risks of material misstatement of the financial statements, whether due to fraud or error. In making those risk assessments, the auditor considers internal control relevant to the entity's preparation and fair presentation of the financial statements in order to design audit procedures that are appropriate in the circumstances, but not for the purpose of expressing an opinion on the effectiveness of the entity's internal control. Accordingly, we express no such opinion. An audit also



includes evaluating the appropriateness of accounting policies used and the reasonableness of significant accounting estimates made by management, as well as evaluating the overall presentation of the financial statements.

We believe that the audit evidence we have obtained is sufficient and appropriate to provide a basis for our audit opinions.

#### **Opinions**

In our opinion, the basic financial statements referred to above present fairly, in all material respects, the respective financial position of the governmental activities, each major fund, and the aggregate remaining fund information of the School District, as of June 30, 2016, and the respective changes in financial position, and, where applicable, cash flows thereof for the year then ended in accordance with accounting principles generally accepted in the United States of America.

#### **Emphasis of Matter**

As described in Note 2 to the financial statements, in 2016, the School District adopted new accounting guidance, Governmental Accounting Standards Board (GASB) Statement No. 72, Fair Value Measurement and Application, GASB Statement No. 73, Accounting and Financial Reporting for Pensions and Related Assets that are not within the Scope of GASB Statement No. 68, and Amendments to Certain Provisions of GASB Statements No. 67 and 68, and GASB Statement No. 79, Certain External Investment Pools and Pool Participants. Our opinions are not modified with respect to this matter.


#### Other Matters

#### Required Supplementary Information

Accounting principles generally accepted in the United States of America require that the Management's Discussion and Analysis, Schedules of Proportionate Share of the Net Pension Liability, Schedule of Contributions to Retirement Systems, Notes to the Required Supplementary Information and the Schedule of Revenues, Expenditures and Changes in Fund Balances - Budget and Actual as presented on pages i through vii and pages 29 through 33 respectively, be presented to supplement the basic financial statements. Such information, although not a part of the basic financial statements, is required by the Governmental Accounting Standards Board, who considers it to be an essential part of financial reporting for placing the basic financial statements in an appropriate operational, economic, or historical context. We have applied certain limited procedures to the required supplementary information in accordance with auditing standards generally accepted in the United States of America, which consisted of inquiries of management regarding the methods of preparing the information and comparing the information for consistency with management's responses to our inquiries, the basic financial statements, and other knowledge we obtained during our audit of the basic financial statements. We do not express an opinion or provide any assurance on the information because the limited procedures do not provide us with sufficient evidence to express an opinion or provide any assurance.

#### Other Information

Our audit was conducted for the purpose of forming opinions on the financial statements that collectively comprise the School District's basic financial statements. The accompanying supplementary information, consisting of Schedules 6 through 8, is presented for the purposes of additional analysis and is not a required part of the basic financial statements. The Schedule of



Expenditures of Federal Awards is presented for purposes of additional analysis as required by Title 2 U. S. Code of Federal Regulations (CFR) Part 200, *Uniform Administrative Requirements, Cost Principles, and Audit Requirements for Federal Awards,* and is also not a required part of the basic financial statements.

The accompanying supplementary information is the responsibility of management and was derived from and relates directly to the underlying accounting and other records used to prepare the basic financial statements. Such information has been subjected to the auditing procedures applied in the audit of the basic financial statements and certain additional procedures, including comparing and reconciling such information directly to the underlying accounting and other records used to prepare the basic financial statements or to the basic financial statements themselves, and other additional procedures in accordance with auditing standards generally accepted in the United States of America. In our opinion, the information is fairly stated in all material respects in relation to the basic financial statements as a whole.


# Other Reporting Required by Government Auditing Standards

In accordance with *Government Auditing Standards*, we have also issued our report dated March 28, 2017, on our consideration of the School District's internal control over financial reporting and on our tests of its compliance with certain provisions of laws, regulations, contracts, and grant agreements and other matters. The purpose of that report is to describe the scope of our testing of internal control over financial reporting and compliance and the results of that testing, and not to provide an opinion on internal control over financial reporting or on compliance. That report is an integral part of an audit performed in accordance with *Government Auditing Standards* in considering the School District's internal control over financial reporting and compliance.

A copy of this report has been filed as a permanent record in the office of the State Auditor and made available to the press of the State, as provided for by Official Code of Georgia Annotated section 50-6-24.

Respectfully submitted,

Greg S. Griffin State Auditor



#### INTRODUCTION

Our discussion and analysis of the Evans County School District's financial performance provides an overview of the School District's financial activities for the fiscal year ended June 30, 2016. The intent of this discussion and analysis is to look at the School District's financial performance as a whole; readers should also review the notes to the basic financial statements and financial statements to enhance their understanding of the School District's financial performance.

#### FINANCIAL HIGHLIGHTS

Key financial highlights for fiscal year 2016 are as follows:

- (1) On the government-wide financial statements, the assets and deferred outflows of resources of the School District exceed liabilities and deferred inflows of resources by \$19,423,968.59. Because GASB Statements 68 and 71 required school districts to report the net pension liability, deferred outflows of resources and deferred inflows of resources related to pensions, and pension expense, the School District reports a Deficit Unrestricted Net Position of \$9,279,496.94. Before reporting a net unfunded proportionate share of the TRS pension liability, deferred inflows of resources, and deferred outflows of resources as required by GASB Statements 68 and 71 of \$13,123,407.15 the School District had an unrestricted net position of \$3,843,910.21 on the government-wide financial statements.
- (2) The School District had \$18,786,887.57 in expenses relating to governmental activities; only \$13,275,170.09 of these expenses is offset by program specific charges for services and grants and contributions. General revenues (primarily property and sales taxes) of \$6,005,704.72 were adequate to provide for these programs.

#### **OVERVIEW OF THE FINANCIAL STATEMENTS**

This report consists of several parts including management's discussion and analysis, the basic financial statements and supplementary information. The basic financial statements include two levels of statements that present different views of the School District. These include the government-wide and the fund financial statements.

The government-wide financial statements include the Statement of Net Position and the Statement of Activities. These statements provide information about the activities of the School District presenting both short-term and long-term information about the School District's overall financial status.

The fund financial statements focus on the individual parts of the School District, reporting the School District's operation in more detail. The governmental funds statements disclose how basic services are financed in the short-term as well as what remains for future spending. The fiduciary funds statement provides information about the financial relationships in which the School District acts solely as an agent for the benefit of others. The fund financial statements reflect the School District's most significant funds. In the case of the Evans County Board of Education, the general fund, capital projects fund and debt service fund are the most significant funds.

The financial statements also include notes that explain some of the information in the statements and provide more detailed data. The statements are followed by a section of required supplementary information that further explains and supports the financial statements. Additionally, other supplementary information (not required) is also presented that further supplements understanding of the financial statements.

#### **GOVERNMENT-WIDE STATEMENTS**

The government-wide financial statements are basically a consolidation of all of the School District's operating funds into one column called governmental activities. In reviewing the government-wide financial statements, a reader might ask the question about whether the School District is in a better financial position than last year? The Statement of Net Position and the Statement of Activities provide the basis for answering this question. These financial statements include all of the District's assets and liabilities and use the accrual basis of accounting similar to the accounting used by most private-sector companies. This basis of accounting considers all of the current year's revenues and expenses regardless of when cash is received or paid.

These two statements report the School District's net position and any changes in net position. The change in net position is important because it tells the reader whether, for the School District as a whole, the financial position of the School District has improved or diminished. The causes of this change may be the results of many factors, including those not under the School District's control, such as the property tax base, facility conditions, required educational programs, GASB 68 and 71 pension reporting requirements and other factors.

The Statement of Net Position and the Statement of Activities reflect the School District's governmental activities.

#### **FUND FINANCIAL STATEMENTS**

The School District uses many funds to account for a multitude of financial transactions during the fiscal year. However, the fund financial statements presented in this report provide detailed information about only the School District's significant or major funds.

Governmental Funds - Most of the School District's activities are reported in governmental funds, which focus on how money flows into and out of those funds and the balances left at year-end available for spending in future periods. These funds are reported using the modified accrual basis of accounting which measures cash and all other financial assets that can readily be converted to cash. The governmental fund statements provide a detailed short-term view of the School District's general government operations and the basic services it provides. Governmental fund information helps determine whether there are more or fewer financial resources that can be spent in the near future to finance educational programs. The differences between governmental activities (reported in the Statement of Net Position and the Statement of Activities) and governmental funds are reconciled within the financial statements.

<u>Fiduciary Funds</u> - The School District is the trustee, or fiduciary, for assets that belong to others, such as school clubs and organizations within the principals' accounts. The School District is responsible for ensuring that the assets reported in these funds are used only for their intended purposes and by those to whom the assets belong. The School District excludes these activities from the government-wide financial statements because it cannot use these assets to finance its operations.

#### FINANCIAL ANALYSIS OF THE SCHOOL DISTRICT AS A WHOLE

Table 1, Statement of Net Position, provides the perspective of the School District as a whole. Table 2 shows the Change in Net Position for the year.

# Table 1 Net Position

		Governmental Activities				
	•	Fiscal Fiscal				Net
		Year 2016		Year 2015		Change
Assets	•				•	
Cash and Cash Equivalents Accounts Receivable, Net	\$	5,466,978.51	\$	5,568,609.65	\$	(101,631.14)
Taxes		384,699.57		410,948.23		(26,248.66)
State Government		1,410,481.38		1,378,848.26		31,633.12
Federal Government		283,171.84		450,659.90		(167,488.06)
Local		58,242.38		24,297.89		33,944.49
Inventories		50,082.20		42,408.95		7,673.25
Capital Assets, Non-Depreciable		642,336.60		642,336.60		-
Capital Assets, Depreciable		-,		,		
(Net of Accumulated Depreciation)	-	28,782,753.11		29,027,935.28		(245,182.17)
Total Assets		37,078,745.59		37,546,044.76		(467,299.17)
Deferred Outflows of Resources						
Related to Defined Benefit Pension Plan	-	1,494,363.85		1,217,636.50		276,727.35
Total Assets and Deferred Outflows	=	38,573,109.44	. ,	38,763,681.26	-	(190,571.82)
Liabilities						
Accounts Payable		235,632.47		134,102.24		101,530.23
Salaries and Benefits Payable		1,856,468.61		1,859,335.48		(2,866.87)
Interest Payable		17,141.67		21,250.00		(4,108.33)
Net Pension Liability		13,195,256.00		10,796,870.00		2,398,386.00
Long-Term Liabilities						
Due Within One Year		590,000.00		580,000.00		10,000.00
Due in More Than One Year	-	1,832,127.10		2,427,813.19		(595,686.09)
Total Liabilities	-	17,726,625.85		15,819,370.91		1,907,254.94
Deferred Inflows of Resources						
Related to Defined Benefit Pension Plan	-	1,422,515.00	. ,	4,014,329.00	-	(2,591,814.00)
Net Position						
Net Investment in Capital Assets Restricted for		27,071,134.24		26,736,316.41		334,817.83
Continuation of Federal Programs		288,036.27		365,706.03		(77,669.76)
Debt Service		593,428.33		584,250.00		9,178.33
Capital Projects		750,866.69		452,768.38		298,098.31
Unrestricted (Deficit)	-	(9,279,496.94)		(9,209,059.47)		(70,437.47)
Total Net Position	\$	19,423,968.59	\$	18,929,981.35	\$	493,987.24

Table 2 Change in Net Position

	Governmental Activities					
	-	Fiscal Year		Fiscal Year		Net
	_	2016		2015	_	Change
Revenues						
Program Revenues:						
Charges for Services and Sales	\$	117,035.80	\$	125,261.64	\$	(8,225.84)
Operating Grants and Contributions		13,080,914.29		12,548,722.31		532,191.98
Capital Grants and Contributions	-	77,220.00			-	77,220.00
Total Program Revenues	-	13,275,170.09		12,673,983.95	_	601,186.14
General Revenues:						
Taxes						
Property Taxes						
For Maintenance and Operations		3,512,805.22		3,449,887.86		62,917.36
Railroad Cars		8,922.92		8,807.82		115.10
Sales Taxes						
Special Purpose Local Option Sales Tax						
For Capital Projects		1,055,633.19		1,166,636.17		(111,002.98)
Other Sales Tax		12,646.28		4,324.20		8,322.08
Grants and Contributions not						
Restricted to Specific Programs		814,772.00		1,036,007.00		(221,235.00)
Investment Earnings		3,969.49		5,961.35		(1,991.86)
Miscellaneous	_	596,955.62		693,923.76		(96,968.14)
Total General Revenues	_	6,005,704.72		6,365,548.16	_	(359,843.44)
Total Revenues	_	19,280,874.81		19,039,532.11	_	241,342.70
Program Expenses:						
Instruction		10,729,897.19		10,395,463.80		334,433.39
Support Services						
Pupil Services		597,658.38		569,904.34		27,754.04
Improvement of Instructional Services		813,484.30		527,171.59		286,312.71
Educational Media Services		315,127.99		306,072.55		9,055.44
General Administration		449,649.40		580,267.89		(130,618.49)
School Administration		1,289,611.40		1,254,158.79		35,452.61
Business Administration		155,786.87		148,519.40		7,267.47
Maintenance and Operation of Plant		1,280,369.07		1,176,616.13		103,752.94
Student Transportation Services		886,416.54		849,231.29		37,185.25
Central Support Services		115,475.99		116,592.73		(1,116.74)
Other Support Services		140,021.74		118,683.33		21,338.41
Operations of Non-Instructional Services						
Enterprise Operations		143,544.86		124,310.86		19,234.00
Community Services		162,133.96		164,950.69		(2,816.73)
Food Services		1,665,693.44		1,578,678.10		87,015.34
Interest on Short-Term and Long-Term Debt	_	42,016.44		51,011.30	-	(8,994.86)
Total Expenses	-	18,786,887.57		17,961,632.79	_	825,254.78
Increase in Net Position	\$	493,987.24	\$	1,077,899.32	\$ _	(583,912.08)

#### **GOVERNMENTAL ACTIVITIES**

The Statement of Activities shows the cost of program services and the charges for services and grants offsetting these services. Table 3 shows, for governmental activities, the total cost of services and the net cost of services. It identifies the cost of these services supported by tax revenue and unrestricted State entitlements.

Table 3
Governmental Activities

	Total Cost of Services			Net Cost of Services
	Fiscal			Fiscal
		Year 2016		Year 2016
Instruction	\$	10,729,897.19	\$	1,996,295.08
Support Services:				
Pupil Services		597,658.38		377,688.56
Improvement of Instructional Services		813,484.30		240,550.95
Educational Media Services		315,127.99		75,574.99
General Administration		449,649.40		(56,715.56)
School Administration		1,289,611.40		784,121.47
Business Administration		155,786.87		155,786.87
Maintenance and Operation of Plant		1,280,369.07		750,069.04
Student Transportation Services		886,416.54		443,054.48
Central Support Services		115,475.99		113,662.30
Other Support Services		140,021.74		99,318.99
Operations of Non-Instructional Services:				
Enterprise Operations		143,544.86		143,544.86
Community Services		162,133.96		162,133.96
Food Services		1,665,693.44		184,615.05
Interest on Short-Term and Long-Term Debt		42,016.44		42,016.44
	-		_	
Total Expenses	\$	18,786,887.57	\$	5,511,717.48

#### FINANCIAL ANALYSIS OF THE SCHOOL DISTRICT'S FUNDS

The School District's governmental funds are accounted for using the modified accrual basis of accounting. The governmental funds had total revenues of \$19,280,729.74 and total expenditures of \$19,628,684.64. The excess of expenditures over revenues was due mainly to debt service expenditures for the principal and interest payments on a 2013 general obligation bond to fund construction of a new athletic complex and to general fund's increase of salaries and the HVAC system for the gym.

#### **GENERAL FUND BUDGETING HIGHLIGHTS**

The School District's budget is prepared in accordance with Georgia law. The most significant budgeted fund is the general fund, which includes local, state and federal funds collected and disbursed for the purpose of operating the school system.

The School District's budget is based on its overall mission and incorporates site-based budgeting into the budget process to control total site budgets but provide flexibility for site management.

For the general fund, the actual revenues of \$18,224,017.63 exceeded the final budgeted amount of \$15,285,828.34 by \$2,938,189.29. This difference between actual revenues and final budget revenues was due to several reasons. Property tax collections were higher than budgeted. State funds were better than budgeted due to the fact that the School District did not budget for state Pre-kindergarten funds, state bond revenue for Pupil Transportation, and Connections for Classrooms state technology funds. Actual Federal Funds and Charges for Services were also higher than budgeted because the School District does not budget for any special revenue funds except for the school food service fund nor does it budget for school activity accounts. Actual miscellaneous revenues exceeded budget because the School District budgets conservatively for miscellaneous revenues in the general fund and does not budget at all for school activity accounts.

The actual expenditures of \$18,875,140.84 exceeded the final budgeted amount of \$16,762,242.05 by \$2,112,898.79. This difference was created because the School District did not budget in fiscal year 2016 for school activity accounts or special revenue funds. In addition, the School District's School Food Service actual expenditures were about \$175,000.00 more than budgeted expenditures.

General fund expenditures exceeded revenues by \$651,123.21.

#### CAPITAL ASSETS

At fiscal year ended June 30, 2016, the School District had \$29,425,089.71 invested in capital assets in the governmental activities. Table 4 reflects a summary of these balances net of accumulated depreciation. The School District sold bonds in fiscal year 2014 in the amount of \$3,000,000.00 to be paid back by August 2019 with Special Purpose Local Option Sales Tax funds. These general obligation bonds helped finance a newly constructed athletic complex completed in the previous fiscal year. The School District's capital assets, net of accumulated depreciation, totaling \$29,425,089.71 are comprised of buildings and building improvements (92.76%), land and land improvements (3.19%), and equipment (4.05%).

Table 4
Capital Assets at June 30
(Net of Depreciation)

	Governmental Activities								
	Fiscal Year 2016	-	Fiscal Year 2015		Net Change				
Land	\$ 642,336.60	\$	642,336.60	\$	-				
Buildings and Building Improvements	27,293,368.36		27,548,837.11		(255,468.75)				
Equipment	1,192,858.42		1,156,549.86		36,308.56				
Land Improvements	296,526.33		322,548.31		(26,021.98)				
	\$ 29,425,089.71	\$	29,670,271.88	\$	(245,182.17)				

#### **LONG-TERM LIABILITIES**


At June 30, 2016, the School District owed \$2,420,000.00 in general obligation bonds. The Long-Term Liability for compensated absences at June 30, 2016 was \$2,127.10.

#### **CURRENT ISSUES**


The following statements should help to explain the current financial position of the Evans County School System. Not unlike most school systems in the State of Georgia, the Evans County School System has been negatively impacted since 2003 by the effects of the economic recession. This negative impact resulted in more than \$10.5 million in state authorized austerity cuts (or amended formula adjustments) while seeing federal funding reductions. Our School District has seen the weight of taxpayer burden shift from the state taxpayer level to the local taxpayer level over the past 13 years as the state continues to underfund education. In addition to state and federal funding cuts, the employer-funded health insurance costs have continued to increase for both certified and classified staff. As a result, over the past several years the School District was forced to increase local taxpayer support with an increase of 2 mills of local tax revenue, to implement furlough days for all staff for several consecutive years, and to eliminate locally-funded teaching supplements. Fortunately, this financial strategy along with the use of SPLOST funds to fund textbooks and school buses has allowed the general fund balance to accumulate beyond the maximum amount allowed by the State of Georgia, which is 15% of the subsequent fiscal year's operating budget. This accumulation of general fund balance has not only allowed us to prepare for any additional future state and federal revenue reductions and to absorb continued rising employer-funded benefit costs, but also it has allowed us to pay our staff a one-time supplement based on the number of years worked in our school system. This one-time supplement has hopefully helped ease the burden to our staff of years without raises. The School District will continue to look for ways to align resources and costs in a way to ensure the best opportunity for student success.

#### CONTACTING THE SCHOOL DISTRICT'S FINANCIAL MANAGEMENT

This financial report is designed to provide our citizens, taxpayers, and creditors with a general overview of the School District's finances and to show the School District's accountability for the money it receives. If you have questions about this report or need additional financial information, please contact Mrs. Alison A. Boatright, CPA, Executive Director of Finance, Facilities and Operations, at the Evans County Board of Education, 613 West Main Street, Claxton, GA 30417. You may also email your questions to Alison Boatright at aboatright@evans.k12.ga.us.







#### EVANS COUNTY BOARD OF EDUCATION STATEMENT OF NET POSITION JUNE 30, 2016

		GOVERNMENTAL ACTIVITIES
<u>ASSETS</u>		
Cash and Cash Equivalents	\$	5,466,978.51
Receivables, Net		
Taxes		384,699.57
State Government		1,410,481.38
Federal Government Local		283,171.84 58,242.38
Inventories		50,082.20
Capital Assets, Non-Depreciable		642,336.60
Capital Assets, Depreciable (Net of Accumulated Depreciation)	_	28,782,753.11
Total Assets	_	37,078,745.59
DEFERRED OUTFLOWS OF RESOURCES		
Related to Defined Benefit Pension Plans	_	1,494,363.85
LIABILITIES		
Accounts Payable		235,632.47
Salaries and Benefits Payable		1,856,468.61
Interest Payable		17,141.67
Net Pension Liability		13,195,256.00
Long-Term Liabilities		<b>500 000 00</b>
Due Within One Year		590,000.00
Due in More Than One Year		1,832,127.10
Total Liabilities	_	17,726,625.85
DEFERRED INFLOWS OF RESOURCES		
Related to Defined Benefit Pension Plans	_	1,422,515.00
NET POSITION		
Net Investment in Capital Assets		27,071,134.24
Restricted for		000 000 07
Continuation of Federal Programs		288,036.27
Debt Service Capital Projects		593,428.33 750,866.69
Unrestricted (Deficit)		(9,279,496.94)
on controlled (portor)	_	(3,213,430.34)
Total Net Position	\$	19,423,968.59
	· -	

#### EVANS COUNTY BOARD OF EDUCATION STATEMENT OF ACTIVITIES FOR THE YEAR ENDED JUNE 30, 2016

			_	
	_	EXPENSES	_	CHARGES FOR SERVICES
GOVERNMENTAL ACTIVITIES				
Instruction	\$	10,729,897.19	\$	67,333.19
Support Services				
Pupil Services		597,658.38		-
Improvement of Instructional Services		813,484.30		-
Educational Media Services		315,127.99		-
General Administration		449,649.40		-
School Administration		1,289,611.40		-
Business Administration		155,786.87		-
Maintenance and Operation of Plant		1,280,369.07		-
Student Transportation Services		886,416.54		-
Central Support Services		115,475.99		-
Other Support Services		140,021.74		-
Operations of Non-Instructional Services				
Enterprise Operations		143,544.86		-
Community Services		162,133.96		-
Food Services		1,665,693.44		49,702.61
Interest on Short-Term and Long-Term Debt	<del></del>	42,016.44	_	
Total Governmental Activities	\$	18,786,887.57	\$_	117,035.80

General Revenues

Taxes

Property Taxes

For Maintenance and Operations

Railroad Cars

Sales Taxes

Special Purpose Local Option Sales Tax

For Capital Projects

Other Sales Tax

Grants and Contributions not Restricted to Specific Programs

Investment Earnings

Miscellaneous

**Total General Revenues** 

Change in Net Position

Net Position - Beginning of Year

Net Position - End of Year

	PROGRAM REVENUES	i		_	NET (EXPENSES)
	OPERATING		CAPITAL		REVENUES
	<b>GRANTS AND</b>		<b>GRANTS AND</b>		AND CHANGES IN
	CONTRIBUTIONS		CONTRIBUTIONS		NET POSITION
-		_			
\$	8,666,268 <b>.</b> 92	\$	-	\$	(1,996,295.08)
	219,969.82		-		(377,688.56)
	572,933.35		-		(240,550.95)
	239,553.00		-		(75,574.99)
	506,364.96		-		56,715.56
	505,489.93		=		(784,121.47)
	=		=		(155,786.87)
	530,300.03		=		(750,069.04)
	366,142.06		77,220.00		(443,054.48)
	1,813.69		=		(113,662.30)
	40,702.75		-		(99,318.99)
	-		-		(143,544.86)
	-		-		(162,133.96)
	1,431,375.78		-		(184,615.05)
_	-		-		(42,016.44)
\$	13,080,914.29	\$	77,220.00		(5,511,717.48)

3,512,805.22 8,922.92

1,055,633.19 12,646.28 814,772.00 3,969.49 596,955.62

6,005,704.72

493,987.24

18,929,981.35

\$ 19,423,968.59

#### EVANS COUNTY BOARD OF EDUCATION BALANCE SHEET GOVERNMENTAL FUNDS JUNE 30, 2016

	_	GENERAL FUND	. <u>-</u>	CAPITAL PROJECTS FUND	_	DEBT SERVICE FUND		TOTAL
<u>ASSETS</u>								
Cash and Cash Equivalents Receivables, Net Taxes State Government Federal Government Local Due from Other Funds Inventories	\$	4,225,807.78 290,555.05 1,410,481.38 283,171.84 58,242.38 50,082.20	\$	1,239,099.57 94,144.52 - - - 26,121.44	\$	2,071.16	\$	5,466,978.51 384,699.57 1,410,481.38 283,171.84 58,242.38 26,121.44 50,082.20
Total Assets	\$_	6,318,340.63	\$	1,359,365.53	\$	2,071.16	\$	7,679,777.32
LIABILITIES								
Accounts Payable Salaries and Benefits Payable Due to Other Funds	\$	235,632.47 1,856,468.61 26,121.44	\$	= = =	\$	- - -	\$	235,632.47 1,856,468.61 26,121.44
Total Liabilities	_	2,118,222.52		-	_	-	_	2,118,222.52
DEFERRED INFLOWS OF RESOURCES								
Unavailable Revenue - Property Taxes	_	185,130.36		-	_	<del>-</del>	_	185,130.36
FUND BALANCES								
Nonspendable Restricted Committed Assigned Unassigned Total Fund Balances	-	50,082.20 237,954.07 92,166.74 1,152,937.54 2,481,847.20 4,014,987.75	- <u>-</u>	1,359,365.53 - - - 1,359,365.53	- <u>-</u>	2,071.16	· <u>-</u>	50,082.20 1,599,390.76 92,166.74 1,152,937.54 2,481,847.20 5,376,424.44
Total Liabilities, Deferred Inflows of Resources, and Fund Balances	\$_	6,318,340.63	\$	1,359,365.53	\$	2,071.16	\$	7,679,777.32

# EVANS COUNTY BOARD OF EDUCATION RECONCILIATION OF THE GOVERNMENTAL FUNDS BALANCE SHEET TO THE STATEMENT OF NET POSITION JUNE 30, 2016

Total fund balances - governmental funds (Exhibit "C")

\$ 5,376,424.44

Amounts reported for governmental activities in the Statement of Net Position are different because:

Capital assets used in governmental activities are not financial resources and therefore are not reported in the funds.

 Land
 \$ 642,336.60

 Buildings and improvements
 32,419,842.99

 Equipment
 3,359,946.41

 Land improvements
 1,722,818.52

 Assumptions the relationship of the provision of the prov

Accumulated depreciation (8,719,854.81) 29,425,089.71

Some liabilities are not due and payable in the current period and, therefore, are not reported in the funds.

Net pension liability (13,195,256.00)

Deferred outflows and inflows of resources related to pensions are applicable to future periods and, therefore, are not reported in the funds.

71,848.85

Taxes that are not available to pay for current period expenditures are deferred in the funds.

185,130.36

Long-term liabilities, and related accrued interest, are not due and payable in the current period and therefore are not reported in the funds.

Bonds payable \$ (2,420,000.00)
Accrued interest payable (17,141.67)

Compensated absences payable (2,127.10) (2,439,268.77)

Net position of governmental activities (Exhibit "A") \$ 19,423,968.59

# EVANS COUNTY BOARD OF EDUCATION STATEMENT OF REVENUES, EXPENDITURES AND CHANGES IN FUND BALANCES GOVERNMENTAL FUNDS YEAR ENDED JUNE 30, 2016

		GENERAL FUND	CAPITAL PROJECTS FUND	DEBT SERVICE FUND	TOTAL
REVENUES					
Property Taxes Sales Taxes State Funds Federal Funds Charges for Services Investment Earnings Miscellaneous	\$	3,494,553.60 \$ 12,646.28 10,954,872.14 3,045,063.62 117,035.80 2,890.57 596,955.62	1,055,633.19 - - 1,068.30	\$	\$ 3,494,553.60 1,068,279.47 10,954,872.14 3,045,063.62 117,035.80 3,969.49 596,955.62
Total Revenues	_	18,224,017.63	1,056,701.49	10.62	19,280,729.74
<u>EXPENDITURES</u>					
Current Instruction Support Services		10,670,130.38	73,235.36	-	10,743,365.74
Pupil Services Improvement of Instructional Services Educational Media Services General Administration School Administration Business Administration Maintenance and Operation of Plant Student Transportation Services Central Support Services		617.828.05 828,294.19 306,412.73 449,960.00 1,314,968.43 161,569.79 1,452,611.14 882,599.50 122,345.13	35,183.67 - 19,000.00	- - - - - - -	617,828.05 828,294.19 306,412.73 485,143.67 1,314,968.43 161,569.79 1,471,611.14 882,599.50 122,345.13
Other Support Services Enterprise Operations Community Services Food Services Operation Debt Services Principal Interest		137,136.39 143,544.86 162,133.96 1,625,606.29	- - - - -	- - - 580,000.00 46,124.77	137,136.39 143,544.86 162,133.96 1,625,606.29 580,000.00 46,124.77
Total Expenditures		18,875,140.84	127,419.03	626,124.77	19,628,684.64
Revenues over (under) Expenditures		(651,123.21)	929,282.46	(626,114.15)	(347,954.90)
OTHER FINANCING SOURCES (USES)					
Transfers In Transfers Out		<u>-</u> <u>-</u>	- (626,092.77)	626,092.77	626,092.77 (626,092.77)
Total Other Financing Sources (Uses)	_	<u> </u>	(626,092.77)	626,092.77	=
Net Change in Fund Balances		(651,123.21)	303,189.69	(21.38)	(347,954.90)
Fund Balances - Beginning	_	4,666,110.96	1,056,175.84	2,092.54	5,724,379.34
Fund Balances - Ending	\$	4,014,987.75 \$	1,359,365.53	\$ 2,071.16	\$ 5,376,424.44

# EVANS COUNTY BOARD OF EDUCATION RECONCILIATION OF THE GOVERNMENTAL FUNDS STATEMENT OF REVENUES, EXPENDITURES AND CHANGES IN FUND BALANCES TO THE STATEMENT OF ACTIVITIES JUNE 30, 2016

Net change in fund balances total governmental funds (Exhibit "E") (347,954.90) Amounts reported for governmental activities in the Statement of Activities are different because: Governmental funds report capital outlays as expenditures. However, in the Statement of Activities, the cost of capital assets is allocated over their estimated useful lives as depreciation expense. Capital outlay 419,061.91 Depreciation expense (664,244.08) (245, 182.17)Taxes reported in the Statement of Activities that do not provide current financial resources are not reported as revenues in the funds. 27,174.54 The issuance of long-term debt provides current financial resources to governmental funds, while the repayment of the principal of long-term debt consumes the current financial resources of governmental funds. Neither transaction, however, has any effect on net position. Also, governmental funds report the effect of premiums, discounts and the difference between the carrying value of refunded debt and the acquisition cost of refunded debt when debt is first issued. These amounts are deferred and amortized in the Statement of Activities. 580,000.00 Bond principal retirements District pension contributions are reported as expenditures in the governmental funds when made. However, they are reported as deferred outflows of resources in the Statement of Net Position because the reported net pension liability is measured a year before the District's report date. Pension expense, which is the change in the net pension liability adjusted for changes in deferred outflows and inflows of resources related to pensions, is reported in the Statement of Activities. Pension expense 470,155.35 Some items reported in the Statement of Activities do not require the use of current financial resources and therefore are not reported as expenditures in governmental funds. 4,108.33 Accrued interest on issuance of bonds \$ Compensated absences 5,686.09 9,794.42

Change in net position of governmental activities (Exhibit "B")

493,987.24

#### EVANS COUNTY BOARD OF EDUCATION STATEMENT OF FIDUCIARY NET POSITION FIDUCIARY FUNDS JUNE 30, 2016

EXHIBIT "G"

	AGE FUI	NCY NDS
<u>ASSETS</u>		
Cash and Cash Equivalents	\$ <u>25,</u>	787.73
Funds Held for Others	\$ 25,	787.73

#### NOTE 1: DESCRIPTION OF SCHOOL DISTRICT AND REPORTING ENTITY

#### REPORTING ENTITY

The Evans County Board of Education (School District) was established under the laws of the State of Georgia and operates under the guidance of a board elected by the voters and a Superintendent appointed by the Board. The School District is organized as a separate legal entity and has the power to levy taxes and issue bonds. Its budget is not subject to approval by any other entity. Accordingly, the School District is a primary government and consists of all the organizations that compose its legal entity.

#### **NOTE 2: SUMMARY OF SIGNIFICANT ACCOUNTING POLICIES**

The accompanying financial statements of the School District have been prepared in conformity with generally accepted accounting principles (GAAP) as prescribed by the Governmental Accounting Standards Board (GASB). GASB is the accepted standard-setting body for governmental accounting and financial reporting principles. The most significant of the School District's accounting policies are described below.

#### BASIS OF PRESENTATION

The School District's basic financial statements are collectively comprised of the government-wide financial statements, fund financial statements and notes to the basic financial statements. The government-wide statements focus on the School District as a whole, while the fund financial statements focus on major funds. Each presentation provides valuable information that can be analyzed and compared between years and between governments to enhance the information's usefulness.

#### **GOVERNMENT-WIDE STATEMENTS:**

The Statement of Net Position and the Statement of Activities display information about the financial activities of the overall School District, except for fiduciary activities. Eliminations have been made to minimize the double counting of internal activities. Governmental activities generally are financed through taxes, intergovernmental revenues, and other non-exchange transactions.

The Statement of Net Position presents the School District's non-fiduciary assets and liabilities, with the difference reported as net position. Net position is reported in three categories as follows:

- Net investment in capital assets consists of the School District's total investment in capital
  assets, net of accumulated depreciation, and reduced by outstanding debt obligations related
  to those capital assets. To the extent debt has been incurred but not yet expended for capital
  assets, such amounts are not included as a component of net investment in capital assets.
- 2. **Restricted net position** consists of resources for which the School District is legally or contractually obligated to spend in accordance with restrictions imposed by external third parties or imposed by law through constitutional provisions or enabling legislation.
- Unrestricted net position consists of resources not meeting the definition of the two preceding categories. Unrestricted net position often has constraints on resources imposed by management which can be removed or modified.

The Statement of Activities presents a comparison between direct expenses and program revenues for each function of the School District's governmental activities.

Direct expenses are those that are specifically associated with a program or function and, therefore, are clearly identifiable to a particular function. Indirect expenses (expenses of the School District related to the administration and support of the School District's programs, such as office and maintenance personnel and accounting) are not allocated to programs.

Program revenues include (a) charges paid by the recipients of goods or services offered by the programs and (b) grants and contributions that are restricted to meeting the operational or capital requirements of a particular program. Revenues that are not classified as program revenues, including all taxes, are presented as general revenues.

#### **FUND FINANCIAL STATEMENTS**

The fund financial statements provide information about the School District's funds, including fiduciary funds. Eliminations have been made to minimize the double counting of internal activities. Separate financial statements are presented for governmental and fiduciary funds. The emphasis of fund financial statements is on major governmental funds, each displayed in a separate column.

The School District reports the following major governmental funds:

- The general fund is the School District's primary operating fund. It accounts for and reports all financial resources not accounted for and reported in another fund.
- The capital projects fund accounts for and reports financial resources including Education Special Purpose Local Option Sales Tax (ESPLOST), and Bond Proceeds that are restricted, committed or assigned for capital outlay expenditures, including the acquisition or construction of capital facilities and other capital assets.
- The debt service fund accounts for and reports financial resources that are restricted, committed, or assigned including taxes (sales) legally restricted for the payment of general long-term principal and interest.

The School District reports the following fiduciary fund type:

 Agency funds are used to report resources held by the School District in a purely custodial capacity (assets equal liabilities) and do not involve measurement of results of operations.

#### **BASIS OF ACCOUNTING**

The basis of accounting determines when transactions are reported on the financial statements. The government-wide and fiduciary fund financial statements are reported using the economic resources measurement focus and the accrual basis of accounting. Revenues are recorded when earned and expenses are recorded at the time liabilities are incurred, regardless of when the related cash flows take place. Non-exchange transactions, in which the School District gives (or receives) value without directly receiving (or giving) equal value in exchange, include property taxes, sales taxes, grants and donations. On an accrual basis, revenue from property taxes is recognized in the fiscal year for which the taxes are levied. Revenue from sales taxes is recognized in the fiscal year in which the underlying transaction (sale) takes place. Revenue from grants and donations is recognized in the fiscal year in which all eligibility requirements have been satisfied.

The School District uses funds to report on its financial position and the results of its operations. Fund accounting is designed to demonstrate legal compliance and to aid financial management by segregating transactions related to certain governmental functions or activities. A fund is a separate accounting entity with a self-balancing set of accounts.

Governmental funds are reported using the current financial resources measurement focus and the modified accrual basis of accounting. Under this method, revenues are recognized when measurable and available. The School District considers all revenues reported in the governmental funds to be available if they are collected within sixty days after year-end. The School District considers all

intergovernmental revenues to be available if they are collected within 120 days after year-end. Property taxes, sales taxes and interest are considered to be susceptible to accrual. Expenditures are recorded when the related fund liability is incurred, except for principal and interest on general long-term debt and compensated absences, which are recognized as expenditures to the extent they have matured. Capital asset acquisitions are reported as expenditures in governmental funds. Proceeds of general long-term liabilities are reported as other financing sources.

The School District funds certain programs by a combination of specific cost-reimbursement grants, categorical grants, and general revenues. Thus, when program costs are incurred, there are both restricted and unrestricted net assets available to finance the program. It is the School District's policy to first apply grant resources to such programs, followed by cost-reimbursement grants, then general revenues.

#### **NEW ACCOUNTING PRONOUNCEMENTS**

In fiscal year 2016, the School District adopted Governmental Accounting Standards Board (GASB) Statement No. 72, Fair Value Measurement and Application. This statement addresses accounting and financial reporting issues related to fair value measurements. The definition of fair value is the price that would be received to sell an asset or paid to transfer a liability in an orderly transaction between market participants at the measurement date. This statement provides guidance for determining a fair value measurement for financial reporting purposes. This statement also provides guidance for applying fair value to certain investments and disclosures related to all fair value measurements. The School District did not have any items that required a reassessment of value for reporting purposes as a result of adoption of this statement.

In fiscal year 2016, the School District adopted Governmental Accounting Standards Board (GASB) Statement No. 73, Accounting and Financial Reporting for Pensions and Related Assets that are not within the Scope of GASB Statement No. 68, and Amendments to Certain Provisions of GASB Statements No. 67 and 68. This statement establishes requirements for defined benefit pensions that are not within the scope of Statement No. 68, Accounting and Financial Reporting for Pensions, as well as for the assets accumulated for purposes of providing those pensions. In addition, it establishes requirements for defined contribution pensions that are not within the scope of Statement 68. It also amends certain provisions of Statement No. 67, Financial Reporting for Pension Plans, and Statement No. 68 for pension plans and pensions that are within their respective scopes. The adoption of this statement does not have a significant impact on the School District's financial statements.

In fiscal year 2016, the School District adopted Governmental Accounting Standards Board (GASB) Statement No. 79, Certain External Investment Pools and Pool Participants. This statement addresses accounting and financial reporting for certain external investment pools and pool participants. If an external investment pool meets the criteria in this statement and measures all of its investments at amortized cost, the pool's participants also should measure their investments in that external investment pool at amortized cost for financial reporting purposes. The adoption of this statement does not have an impact on the School District's financial statements.

### **CASH AND CASH EQUIVALENTS**

Cash and cash equivalents consist of cash on hand, demand deposits, investments in the State of Georgia local government investment pool (Georgia Fund 1) and short-term investments with original maturities of three months or less from the date of acquisition in authorized financial institutions. Official Code of Georgia Annotated (O.C.G.A.) §45-8-14 authorizes the School District to deposit its funds in one or more solvent banks, insured Federal savings and loan associations or insured chartered building and loan associations.

#### **RECEIVABLES**

Receivables consist of amounts due from property and sales taxes, grant reimbursements due on Federal, State or other grants for expenditures made but not reimbursed and other receivables disclosed from information available. Receivables are recorded when either the asset or revenue recognition criteria has been met. Receivables recorded on the basic financial statements do not include any amounts which would necessitate the need for an allowance for uncollectible receivables.

Due to other funds and due from other funds consist of activities between funds that are representative of lending/borrowing arrangements outstanding at the end of the fiscal year.

#### **INVENTORIES**

#### **Food Inventories**

On the basic financial statements, inventories of donated food commodities used in the preparation of meals are reported at their Federally assigned value and purchased foods inventories are reported at cost (calculated on the first-in first-out basis). The School District uses the consumption method to account for inventories whereby donated food commodities are recorded as an asset and as revenue when received, and expenses/expenditures are recorded as the inventory items are used. Purchased foods are recorded as an asset when purchased and expenses/expenditures are recorded as the inventory items are used.

#### **CAPITAL ASSETS**

On the government-wide financial statements, capital assets are recorded at cost where historical records are available and at estimated historical cost based on appraisals or deflated current replacement cost where no historical records exist. Donated capital assets are recorded at acquisition value on the date donated. The cost of normal maintenance and repairs that do not add to the value of assets or materially extend the useful lives of the assets is not capitalized. The School District does not capitalize book collections or works of art.

Capital acquisition and construction are recorded as expenditures in the governmental fund financial statements at the time of purchase (including ancillary charges), and the related assets are reported as capital assets in the governmental activities column in the government-wide financial statements.

Depreciation is computed using the straight-line for all assets, except land, and is used to allocate the actual or estimated historical cost of capital assets over estimated useful lives.

Capitalization thresholds and estimated useful lives of capital assets reported in the government-wide statements are as follows:

	Capitalization Policy	Estimated Useful Life
	 1 01109	
Land	Any Amount	N/A
Land Improvements	\$ 5,000.00	20 to 80 years
Buildings	\$ 10,000.00	10 to 80 years
Buildings, Additions and Improvements	\$ 10,000.00	up to 80 years
Equipment	\$ 5,000.00	3 to 20 years
Computer Applications	\$ 5,000.00	6 years
Intangible Assets	\$ 100,000.00	Individually Determined

#### **DEFERRED OUTFLOWS/INFLOWS OF RESOURCES**

In addition to assets, the statement of financial position will report a separate section for deferred outflows of resources. This separate financial statement element, represents a consumption of resources that applies to a future period(s) and therefore will not be recognized as an outflow of resources (expense/expenditure) until then.

In addition to liabilities, the statement of financial position will report a separate section for deferred inflows of resources. This separate financial statement element represents an acquisition of resources that applies to a future period(s) and therefore will not be recognized as an inflow of resources (revenue) until that time.

#### **COMPENSATED ABSENCES**

Members of the Teachers Retirement System of Georgia (TRS) may apply unused sick leave toward early retirement. The liability for early retirement will be borne by TRS rather than by the individual school districts. Otherwise, sick leave does not vest with the employee, and no liability is reported in the School District's financial statements.

An employee earning retirement under the Teachers Retirement System (TRS) may use unused sick leave toward retirement, but bus drivers, cafeteria staff, and maintenance staff that are under the Public School Employee Retirement System (PSERS) may not. Beginning with the Fiscal year 2013 school year, after accumulation of 45 days of unused sick leave, at the end of each year that employee will receive \$10 per day of any leave earned that year but not taken. Upon his or her retirement from the Evans County School District, he or she will receive the same daily rate for leave days not used up to 45 days.

#### LONG-TERM LIABILITIES AND BOND DISCOUNTS/PREMIUMS

In the School District's government-wide financial statements, outstanding debt is reported as liabilities. Bond premiums and discounts and the difference between the reacquisition price and the net carrying value of refunded debt are deferred and amortized over the life of the bonds using the straight-line method. To conform to generally accepted accounting principles, bond premiums and discounts should be amortized using the effective interest method. The effect of this deviation is deemed to be immaterial to the fair presentation of the basic financial statements. Bond issuance costs are recognized as an outflow of resources in the fiscal year in which the bonds are issued.

In the governmental fund financial statements, the School District recognizes the proceeds of debt and premiums as other financing sources of the current period. Bond issuance costs are reported as debt service expenditures.

#### **PENSIONS**

For purposes of measuring the net pension liability, deferred outflows of resources and deferred inflows of resources related to pensions, and pension expense, information about the pension plan's fiduciary net position and additions to/deductions from the plan's fiduciary net position have been determined on the same basis as they are reported by the plan. For this purpose, benefit payments (including refunds of employee contributions) are recognized when due and payable in accordance with the benefit terms. Investments are reported at fair value.

#### **FUND BALANCES**

Fund balance for governmental funds is reported in classifications that comprise a hierarchy based primarily on the extent to which the government is bound to honor constraints on the specific purposes for which amounts in those funds can be spent.

The School District's fund balances are classified as follows:

**Nonspendable** consists of resources that cannot be spent either because they are in a nonspendable form or because they are legally or contractually required to be maintained intact.

**Restricted** consists of resources that can be used only for specific purposes pursuant **c**onstraints either (1) externally imposed by creditors, grantors, contributors, or laws and regulations of other governments or (2) imposed by law through constitutional provisions or enabling legislation.

**Committed** consists of resources that can be used only for specific purposes pursuant to constraints imposed by formal action of the Board. The Board is the School District's highest level of decision-making authority, and the formal action that is required to be taken to establish, modify, or rescind a fund balance commitment is a resolution approved by the Board. Committed fund balance also should incorporate contractual obligations to the extent that existing resources in the fund have been specifically committed for use in satisfying those contractual requirements.

Assigned consists of resources constrained by the School District's intent to be used for specific purposes, but are neither restricted nor committed. The intent should be expressed by (1) the Board or (2) the budget or finance committee, or the Superintendent, or designee, to assign amounts to be used for specific purposes.

**Unassigned** consists of resources within the general fund not meeting the definition of any aforementioned category. The general fund should be the only fund that reports a positive unassigned fund balance amount. In other governmental funds, it may be necessary to report a negative unassigned fund balance.

### **USE OF ESTIMATES**

The preparation of the financial statements in conformity with accounting principles generally accepted in the United States requires management to make estimates and assumptions that affect the amounts reported in the financial statements and accompanying notes. Actual results may differ from those estimates.

## **PROPERTY TAXES**

The Evans County Board of Commissioners adopted the property tax levy for the 2015 tax digest year (calendar year) on August 28, 2015 (levy date) based on property values as of January 1, 2015. Taxes were due on December 20, 2015 (lien date). Taxes collected within the current fiscal year or within 60 days after year-end on the 2015 tax digest are reported as revenue in the governmental funds for fiscal year 2016. The Evans County Tax Commissioner bills and collects the property taxes for the School District, withholds 2.50% of taxes collected as a fee for tax collection and remits the balance of taxes collected to the School District. Property tax revenues, at the fund reporting level, during the fiscal year ended June 30, 2016, for maintenance and operations amounted to \$3,181,864.58.

The tax millage rate levied for the 2015 tax year (calendar year) for the School District was as follows (a mill equals \$1 per thousand dollars of assessed value):

School Operations 14.00 mills

Additionally, Title Ad Valorem Tax revenues, at the fund reporting level, amounted to \$303,766.10 during fiscal year ended June 30, 2016.

### SALES TAXES

Education Special Purpose Local Option Sales Tax (ESPLOST), at the fund reporting level, during the year amounted to \$1,055,633.19 and is to be used for capital outlay for educational purposes or debt service. This sales tax was authorized by local referendum and the sales tax must be re-authorized at least every five years.

### **NOTE 3: BUDGETARY DATA**

The budget is a complete financial plan for the School District's fiscal year, and is based upon careful estimates of expenditures together with probable funding sources. The budget is legally adopted each year for the general fund. There is no statutory prohibition regarding over expenditure of the budget at any level. The budget for the general fund, except the various school activity (principal) accounts and various special revenue funds, is prepared and adopted by fund and function. The legal level of budgetary control was established by the Board at the aggregate fund level. The budget for the general fund was prepared in accordance with accounting principles generally accepted in the United States of America.

The budgetary process begins with the School District's administration presenting an initial budget for the Board's review. The administration makes revisions as necessary based on the Board's guidelines, and a tentative budget is approved. After approval of this tentative budget by the Board, such budget is advertised at least once in a newspaper of general circulation in the locality, as well as the School District's website. At the next regularly scheduled meeting of the Board after advertisement, the Board receives comments on the tentative budget, makes revisions as necessary and adopts a final budget. The approved budget is then submitted, in accordance with provisions of O.C.G.A. §20-2-167(c), to the Georgia Department of Education. The Board may increase or decrease the budget at any time during the year. All unexpended budget authority lapses at fiscal year-end.

The Board must approve, for management purposes, any changes between the appropriations by aggregate level. Any position or expenditure not previously approved in the annual budget that exceeds \$10,000.00 shall require Board approval unless the Superintendent deems the position or purchase an emergency. In such case, the expenditure shall be reported to the Board at its regularly scheduled meeting. Under no circumstance is the Superintendent or other staff person authorized to spend funds that exceed the total budget without approval by the Board.

See the General Fund Schedule of Revenues, Expenditures and Changes in Fund Balances – Budget to Actual in the Supplementary Information Section for a detail of any over/under expenditures during the fiscal year under review.

## **NOTE 4: DEPOSITS**

# **COLLATERALIZATION OF DEPOSITS**

O.C.G.A.  $\S$  45-8-12 provides that there shall not be on deposit at any time in any depository for a time longer than ten days a sum of money which has not been secured by surety bond, by guarantee of insurance, or by collateral. The aggregate of the face value of such surety bond and the market value of securities pledged shall be equal to not less than 110% of the public funds being secured after the deduction of the amount of deposit insurance. If a depository elects the pooled method (O.C.G.A.  $\S$  45-8-13.1) the aggregate of the market value of the securities pledged to secure a pool of public funds shall be not less than 110% of the daily pool balance.

Acceptable security for deposits consists of any one of or any combination of the following:

- (1) Surety bond signed by a surety company duly qualified and authorized to transact business within the State of Georgia,
- (2) Insurance on accounts provided by the Federal Deposit Insurance Corporation,

- (3) Bonds, bills, notes, certificates of indebtedness or other direct obligations of the United States or of the State of Georgia,
- (4) Bonds, bills, notes, certificates of indebtedness or other obligations of the counties or municipalities of the State of Georgia,
- (5) Bonds of any public authority created by the laws of the State of Georgia, providing that the statute that created the authority authorized the use of the bonds for this purpose,
- (6) Industrial revenue bonds and bonds of development authorities created by the laws of the State of Georgia, and
- (7) Bonds, bills, notes, certificates of indebtedness, or other obligations of a subsidiary corporation of the United States government, which are fully guaranteed by the United States government both as to principal and interest or debt obligations issued by or securities guaranteed by the Federal Land Bank, the Federal Home Loan Bank, the Federal Intermediate Credit Bank, the Central Bank for Cooperatives, the Farm Credit Banks, the Federal Home Loan Mortgage Association, and the Federal National Mortgage Association.

### **CATEGORIZATION OF DEPOSITS**

Custodial credit risk is the risk that in the event of a bank failure, the School District's deposits may not be returned to it. The School District does not have a deposit policy for custodial credit risk. At June 30, 2016, the School District had deposits with a carrying amount of \$5,492,686.24, and a bank balance of \$6,024,588.61. The bank balances insured by Federal depository insurance were \$752,103.16 and the bank balances collateralized with securities held by the pledging financial institution's trust department or agent in the School District's name were \$5,272,485.45.

Reconciliation of cash and cash equivalents balances to carrying value of deposits:

Statement of Net Position  Cash and cash equivalents	\$	5,466,978.51
Statement of Fiduciary Net Position  Cash and cash equivalents	-	25,787.73
Total cash and cash equivalents		5,492,766.24
Less: Cash on hand	<u>-</u>	80.00
Total carrying value of deposits - June 30, 2016	\$	5,492,686.24

# **NOTE 5: CAPITAL ASSETS**

The following is a summary of changes in the capital assets for governmental activities during the fiscal year:

	_	Balances July 1, 2015	_	Increases	-	Decreases		Balances June 30, 2016
Governmental Activities								
Capital Assets, Not Being Depreciated:								
Land	<b>\$</b> _	642,336.60	\$_	-	\$_	-	\$	642,336.60
Capital Assets Being Depreciated								
Buildings and Improvements		32,249,314.99		170,528.00		-		32,419,842.99
Equipment		3,111,412.50		248,533.91		-		3,359,946.41
Land Improvements		1,722,818.52		-		-		1,722,818.52
Less Accumulated Depreciation for:								
Buildings and Improvements		4,700,477.88		425,996.75		-		5,126,474.63
Equipment		1,954,862.64		212,225.35		-		2,167,087.99
Land Improvements	_	1,400,270.21	_	26,021.98	_	-	-	1,426,292.19
Total Capital Assets, Being Depreciated, Net	_	29,027,935.28	_	(245,182.17)	-	-		28,782,753.11
Governmental Activity Capital Assets - Net	\$	29,670,271.88	\$_	(245,182.17)	\$	-	\$	29,425,089.71

Current year depreciation expense by function is as follows:

Instruction		\$ 420,325.75
Support Services		
Educational Media Services	\$ 17,461.45	
School Administration	15,737.41	
Maintenance and Operation of Plant	10,543.39	
Student Transportation Services	110,569.65	
Other Support Services	 4,630.43	158,942.33
Food Services		 84,976.00
		\$ 664,244.08

# NOTE 6: INTERFUND ASSETS, LIABILITIES, AND TRANSFERS

### INTERFUND ASSETS AND LIABILITIES

Due to and due from other funds are recorded for interfund receivables and payables which arise from interfund transactions. Interfund balances at June 30, 2016, consisted of the following:

	Due From		Due To
	Other Funds		 Other Funds
General Fund Capital Projects Fund	\$	- 26,121.44	\$ 26,121.44
	\$	26,121.44	\$ 26,121.44

Technology purchases were reclassified from the capital projects and recorded as Governor's Office of Student Achievement grant expenditures in the general fund. The expenditures met both the SPLOST and grant expenditure requirements. Funds were transferred from the general fund to the capital projects fund in the subsequent fiscal year.

### **INTERFUND TRANSFERS**

Interfund transfers for the year ended June 30, 2016, consisted of the following:

		Transfers From
		Capital Projects
Transfers to		Fund
	<del></del>	
Debt Service Fund	\$	626,092.77

Transfers are used to move sales tax revenues collected by the capital projects fund to the debt service fund as needed to pay debt payments.

### **NOTE 7: LONG-TERM LIABILITIES**

The changes in long-term liabilities during the fiscal year for governmental activities, were as follows:

	_	Governmental Activities								
		Balance						Balance	- 1	Due Within One
	_	July 1, 2015	_	Additions		Deductions		June 30, 2016		Year
General Obligation (G.O.) Bonds Compensated Absences (1)	\$	3,000,000.00 7,813.19	\$	- 2,674.98	\$	580,000.00 8,361.07	\$	2,420,000.00 2,127.10	\$	590,000.00
	\$	3,007,813.19	\$ <b>_</b>	2,674.98	\$	588,361.07	\$	2,422,127.10	\$_	590,000.00

<sup>(1)</sup> The portion of compensated absences due within one year has been determined to be immaterial to the basic financial statements.

### GENERAL OBLIGATION DEBT OUTSTANDING

The School District's bonded debt consists of the Series 2013 issue of general obligation bonds that are generally callable with interest payable semiannually. Bond proceeds primarily pay for acquiring or constructing capital facilities. The School District repays general obligation bonds from voter-approved sales taxes. General obligation bonds are direct obligations and pledge the full faith and credit of the School District.

General obligation bonds currently outstanding are as follows:

	Description	Interest Rate	Issue Date	Maturity Date	Amount Issued	 Outstanding
General Go	overnment - Series 2013	1.70%	7/9/2013	8/1/2019	\$ 3,000,000.00	\$ 2,420,000.00

The following schedule details debt service requirements to maturity for the School District's total general obligation bonds payable:

	 General Obligation Debt			
Fiscal Year Ended June 30:	Principal		Interest	
2017	\$ 590,000.00	\$	36,125.00	
2018	600,000.00		26,010.00	
2019	610,000.00		15,725.00	
2020	 620,000.00		5,270.00	
Total Principal and Interest	\$ 2,420,000.00	\$	83,130.00	

### **COMPENSATED ABSENCES**

Compensated absences represent obligations of the School District relating to employees' rights to receive compensation for future absences based upon service already rendered. This obligation relates only to vesting accumulating leave in which payment is probable and can be reasonably estimated. Typically, the general fund is the fund used to liquidate this long-term debt. The School District uses the vesting method to compute compensated absences.

### **NOTE 8: RISK MANAGEMENT**

### **INSURANCE**

### **Commercial Insurance**

The School District is exposed to various risks of loss related to torts; theft of, damage to and destruction of assets; errors or omissions; job related illness or injuries to employees; and natural disasters. Except as described below, the School District carries commercial insurance for these risks. Settled claims resulting from these insured risks have not exceeded commercial insurance coverage in any of the past three fiscal years.

### Georgia School Boards Association Risk and Insurance Management System

The School District participates in the Georgia School Boards Association Risk and Insurance Management System (the System), a public entity risk pool organized on July 1, 1994, to develop and administer a plan to reduce risk of loss on account of general liability, motor vehicle liability, or property damage, including safety engineering and other loss prevention and control techniques, and to administer one or more groups of self-insurance funds, including the processing and defense of claims brought against members of the system. The School District pays an annual premium to the System

for its general insurance coverage. Additional coverage is provided through agreements by the System with other companies according to their specialty for property, boiler and machinery (including coverage for flood and earthquake), general liability (including coverage for sexual harassment, molestation and abuse), errors and omissions, crime and automobile risks. Payment of excess insurance for the System varies by line of coverage.

### **UNEMPLOYMENT COMPENSATION**

The School District is self-insured with regard to unemployment compensation claims. The School District accounts for claims within the general fund with expenses/expenditures and liability being reported when it is probable that a loss has occurred, and the amount of that loss can be reasonably estimated.

Changes in the unemployment compensation claims liability during the last two fiscal years are as follows:

		Beginning		Claims and				
		of Year		Changes in		Claims		End of Year
		Liability		Estimates	Paid		Paid L	
	_	_	_	_	_	_	-	_
2015	\$	3,860.00	\$		\$	3,860.00	\$	-
2016	\$	-	\$	1,092.00	\$	936.00	\$	156.00

### **SURETY BOND**

The School District purchased a surety bond to provide additional insurance coverage as follows:

Position Covered	 Amount		
Superintendent	\$ 100,000.00		

# **NOTE 9: FUND BALANCE CLASSIFICATION DETAILS**

The School District's financial statements include the following amounts presented in the aggregate at June 30, 2016:

Nonspendable			
Inventories		\$	50,082.20
Restricted			
Continuation of Federal Programs	\$ 237,95	4.07	
Capital Projects	750,86	6.69	
Debt Service	610,57	0.00	1,599,390.76
Committed	•		
School Activity Accounts			92,166.74
Assigned			
Clearwire Wireless Funds	1,142,45	0.00	
Daycare Program	8,81	5.63	
Teacher Incentive Program	1,67	1.91	1,152,937.54
Unassigned	•		2,481,847.20
Fund Balance, June 30, 2016		\$_	5,376,424.44

When multiple categories of fund balance are available for expenditure, the School District will start with the most restricted category and spend those funds first before moving down to the next category with available funds.

It is the goal of the School District to achieve and maintain a committed, assigned, and unassigned fund balance in the general fund at fiscal year-end of not less than 13% of subsequent fiscal year's budgeted expenditures, not to exceed 15% of the total budget of the subsequent fiscal year net of any committed reserve balance for capital expenditures and assigned fund balances "to cover unanticipated deficiencies in revenue or unanticipated expenditures", in compliance with 0.C.G.A. § 20-2-167(a)5. If the unassigned, assigned, and committed fund balances (net of previous allowances) at fiscal year-end falls below the goal, the School District shall develop a restoration plan to achieve and maintain the minimum fund balance. Unbudgeted school activity funds shall be excluded from the calculation.

When multiple categories of fund balance are available for expenditures, the School District will start with the most restricted category and spend those funds first before moving down to the next category of available funds.

### **NOTE 10: BROADBAND SPECTRUM LEASE**

Effective September 28, 2007, the School District entered into a thirty-year lease agreement with Clearwire Spectrum Holdings II LLC for the lease of excess spectrum capacity on Education Broadband Service licenses currently held by School District. These licenses were granted to the School District by the Federal Communications Commission. The lease agreement requires monthly lease payments over the term of the lease, of which \$124,200.00 was recognized during fiscal year 2016 as a general revenue on the Statement of Activities.

## **NOTE 11: SIGNIFICANT CONTINGENT LIABILITIES**

### **FEDERAL GRANTS**

Amounts received or receivable principally from the Federal government are subject to audit and review by grantor agencies. This could result in requests for reimbursement to the grantor agency for any costs which are disallowed under grant terms. Any disallowances resulting from the grantor audit may become a liability of the School District. However, the School District believes that such disallowances, if any, will be immaterial to its overall financial position.

## **LITIGATION**

The School District is a defendant in various legal proceedings pertaining to matters incidental to the performance of routine School District operations. The ultimate disposition of these proceedings is not presently determinable, but is not believed to have a material adverse effect on the financial condition of the School District.

## **NOTE 12: POST-EMPLOYMENT BENEFITS**

# GEORGIA SCHOOL PERSONNEL POST-EMPLOYMENT HEALTH BENEFIT FUND

Plan Description. The Georgia School Personnel Post-Employment Health Benefit Fund (School OPEB Fund) is a cost-sharing multiple-employer defined benefit post-employment healthcare plan that covers eligible former employees of public school systems, libraries and regional educational service agencies. The School OPEB Fund provides health insurance benefits to eligible former employees and their qualified beneficiaries through the State Employees Health Benefit Plan administered by the Department of Community Health. The Official Code of Georgia Annotated (O.C.G.A.) assigns the authority to establish and amend the benefit provisions of the group health plans, including benefits for retirees, to the Board of Community Health (Board). Additional information about the School OPEB Fund is disclosed in the State of Georgia Comprehensive Annual Financial Report. This report can be obtained from the Georgia Department of Audits and Accounts at www.audits.ga.gov/SGD/CAFR.html.

Funding Policy. The contribution requirements of plan members and participating employers are established by the Board in accordance with the current Appropriations Act and may be amended by the Board. Contributions of plan members or beneficiaries receiving benefits vary based on plan election, dependent coverage, and Medicare eligibility and election. For members with fewer than five years of service as of January 1, 2012, contributions also vary based on years of service. On average, members with five years or more of service as of January 1, 2012 pay approximately 25% of the cost of the health insurance coverage. In accordance with the Board resolution dated December 8, 2011, for members with fewer than five years of service as of January 1, 2012, the State provides a premium subsidy in retirement that ranges from 0% for fewer than 10 years of service to 75% (but no greater than the subsidy percentage offered to active employees) for 30 or more years of service. The subsidy for eligible dependents ranges from 0% to 55% (but no greater than the subsidy percentage offered to dependents of active employees minus 20%). No subsidy is available to Medicare eligible members not enrolled in a Medicare Advantage Option. The Board of Community Health sets all member premiums by resolution and in accordance with the law and applicable revenue and expense projections. Any subsidy policy adopted by the Board may be changed at any time by Board resolution and does not constitute a contract or promise of any amount of subsidy.

Participating employers are statutorily required to contribute in accordance with the employer contribution rates established by the Board. The contribution rates are established to fund all benefits due under the health insurance plans for both active and retired employees based on projected "payas-you-go" financing requirements. Contributions are not based on the actuarially calculated annual required contribution (ARC) which represents a level of funding that, if paid on an ongoing basis, is projected to cover normal cost each year and amortize any unfunded actuarial liabilities (or funding excess) over a period not to exceed thirty years.

The combined active and retiree contribution rates established by the Board for employers participating in the School OPEB Fund were as follows for the fiscal year ended June 30, 2016:

For certificated teachers, librarians and regional educational service agencies and certain other eligible participants:

July 1, 2015 – June 30, 2016 \$945.00 per member per month

For non-certificated school personnel:

July 1, 2015 – December 31, 2015 \$596.20 per member per month

Jan 1, 2016 – June 30, 2016 \$746.20 per member per month

No additional contribution was required by the Board for fiscal year 2016 nor contributed to the School OPEB Fund to prefund retiree benefits. Such additional contribution amounts are determined annually by the Board in accordance with the School plan for other post-employment benefits and are subject to appropriation.

The School District's combined active and retiree contributions to the health insurance plans, which equaled the required contribution, for the current fiscal year and the preceding two fiscal years were as follows:

Fiscal Year	Percentage Contributed	 Required Contribution
2016	100%	\$ 2,106,838.16
2015	100%	\$ 2,027,937.50
2014	100%	\$ 1.979.948.88

## **NOTE 13: RETIREMENT PLANS**

The School District participates in various retirement plans administered by the State of Georgia, as further explained below.

## TEACHERS RETIREMENT SYSTEM OF GEORGIA (TRS)

*Plan Description:* All teachers of the School District as defined in O.C.G.A §47-3-60 and certain other support personnel as defined by §47-3-63 are provided a pension through the Teachers Retirement System of Georgia (TRS). TRS, a cost-sharing multiple-employer defined benefit pension plan, is administered by the TRS Board of Trustees (TRS Board). Title 47 of the O.C.G.A. assigns the authority to establish and amend the benefit provisions to the State Legislature. The Teachers Retirement System of Georgia issues a publicly available separate financial audit report that can be obtained at www.trsga.com/publications.

Benefits Provided: TRS provides service retirement, disability retirement, and death benefits. Normal retirement benefits are determined as 2% of the average of the employee's two highest paid consecutive years of service, multiplied by the number of years of creditable service up to 40 years. An employee is eligible for normal service retirement after 30 years of creditable service, regardless of age, or after 10 years of service and attainment of age 60. Ten years of service is required for disability and death benefits eligibility. Disability benefits are based on the employee's creditable service and compensation up to the time of disability. Death benefits equal the amount that would be payable to the employee's beneficiary had the employee retired on the date of death. Death benefits are based on the employee's creditable service and compensation up to the date of death.

Contributions: Per Title 47 of the O.C.G.A., contribution requirements of active employees and participating employers, as actuarially determined, are established and may be amended by the TRS Board. Pursuant to O.C.G.A. §47-3-63, the employer contributions for certain full-time public school support personnel are funded on behalf of the employer by the State of Georgia. Contributions are expected to finance the costs of benefits earned by employees during the year, with an additional amount to finance any unfunded accrued liability. Employees were required to contribute 6% of their annual pay during fiscal year 2016. The School District's contractually required contribution rate for the year ended June 30, 2016 was 14.27% of annual School District payroll, of which 14.11% of payroll was required from the School District and 0.16% of payroll was required from the State. For the current fiscal year, employer contributions to the pension plan were \$1,327,436.85 and \$14,836.46 from the School District and the State, respectively.

## PUBLIC SCHOOL EMPLOYEES RETIREMENT SYSTEM (PSERS)

*Plan description:* PSERS is a cost-sharing multiple-employer defined benefit pension plan established by the Georgia General Assembly in 1969 for the purpose of providing retirement allowances for public school employees who are not eligible for membership in the Teachers Retirement System of Georgia. The ERS Board of Trustees, plus two additional trustees, administers PSERS. Title 47 of the O.C.G.A. assigns the authority to establish and amend the benefit provisions to the State Legislature. PSERS issues a publicly available financial report that can be obtained at <a href="https://www.ers.ga.gov/formspubs/formspubs">www.ers.ga.gov/formspubs/formspubs/formspubs/formspubs</a>.

**Benefits provided:** A member may retire and elect to receive normal monthly retirement benefits after completion of ten years of creditable service and attainment of age 65. A member may choose to receive reduced benefits after age 60 and upon completion of ten years of service.

Upon retirement, the member will receive a monthly benefit of \$14.75, multiplied by the number of years of creditable service. Death and disability benefits are also available through PSERS. Additionally, PSERS may make periodic cost-of-living adjustments to the monthly benefits. Upon

termination of employment, member contributions with accumulated interest are refundable upon request by the member. However, if an otherwise vested member terminates and withdraws his/her member contribution, the member forfeits all rights to retirement benefits.

Contributions: The general assembly makes an annual appropriation to cover the employer contribution to PSERS on behalf of local school employees (bus drivers, cafeteria workers, and maintenance staff). The annual employer contribution required by statute is actuarially determined and paid directly to PSERS by the State Treasurer in accordance with O.C.G.A. §47-4-29(a) and 60(b). Contributions are expected to finance the costs of benefits earned by employees during the year, with an additional amount to finance any unfunded accrued liability.

Individuals who became members prior to July 1, 2012 contribute \$4 per month for nine months each fiscal year. Individuals who became members on or after July 1, 2012 contribute \$10 per month for nine months each fiscal year. The State of Georgia, although not the employer of PSERS members, is required by statute to make employer contributions actuarially determined and approved and certified by the PSERS Board of Trustees. The current fiscal year contribution was \$31,364.00.

# Pension Liabilities, Pension Expense, and Deferred Outflows of Resources and Deferred Inflows of Resources Related to Pensions

At June 30, 2016, the School District reported a liability of \$13,195,256.00 for its proportionate share of the net pension liability for TRS.

The TRS net pension liability reflected a reduction for support provided to the School District by the State of Georgia for certain public school support personnel. The amount recognized by the School District as its proportionate share of the net pension liability, the related State of Georgia support, and the total portion of the net pension liability that was associated with the School District were as follows:

School District's proportionate share of the net pension liability	\$	13,195,256.00
State of Georgia's proportionate share of the net pension liability		
associated with the School District	_	149,043.00
Total	\$_	13,344,299.00

The net pension liability for TRS was measured as of June 30, 2015. The total pension liability used to calculate the net pension liability was based on an actuarial valuation as of June 30, 2014. An expected total pension liability as of June 30, 2015 was determined using standard roll-forward techniques. The School District's proportion of the net pension liability was based on contributions to TRS during the fiscal year ended June 30, 2015.

At June 30, 2015, the School District's TRS proportion was 0.086674%, which was an increase of 0.001213% from its proportion measured as of June 30, 2014.

At June 30, 2016, the School District did not have a PSERS liability for a proportionate share of the net pension liability because of a Special Funding Situation with the State of Georgia, which is responsible for the net pension liability of the plan. The amount of the State's proportionate share of the net pension liability associated with the School District is \$156,045.00.

The PSERS net pension liability was measured as of June 30, 2015. The total pension liability used to calculate the net pension liability was based on an actuarial valuation as of June 30, 2014. An expected total pension liability as of June 30, 2015 was determined using standard roll-forward techniques. The State's proportion of the net pension liability associated with the School District was based on actuarially determined contributions paid by the State during the fiscal year ended June 30, 2015.

For the year ended June 30, 2016, the School District recognized pension expense of \$852,591.00 for TRS and \$9,306.00 for PSERS and revenue of \$9,865.00 for TRS and \$9,306.00 for PSERS. The revenue is support provided by the State of Georgia. For TRS the State of Georgia support is provided only for certain support personnel.

At June 30, 2016, the School District reported deferred outflows of resources and deferred inflows of resources related to pensions from the following sources:

	_	7	RS	
		Deferred		Deferred
		Outflows of		Inflows of
		Resources	_	Resources
Differences between expected and actual experience	\$	-	\$	116,059.00
Net difference between projected and actual earnings on pension plan investments		-		1,113,034.00
Changes in proportion and differences between School District contributions and proportionate share of contributions		166,927.00		193,422.00
School District contributions subsequent to the measurement date	_	1,327,436.85	_	<u>-</u>
Total	\$_	1,494,363.85	\$_	1,422,515.00

The School District contributions subsequent to the measurement date of \$1,327,436.85 for TRS are reported as deferred outflows of resources and will be recognized as a reduction of the net pension liability in the year ended June 30, 2017. Other amounts reported as deferred outflows of resources and deferred inflows of resources related to pensions will be recognized in pension expense as follows:

Year Ended June 30:	 TRS
	-
2017	\$ (561,626.00)
2018	\$ (561,626.00)
2019	\$ (561,627.00)
2020	\$ 426,869.00
2021	\$ 2,422.00

**Actuarial assumptions:** The total pension liability as of June 30, 2015 was determined by an actuarial valuation as of June 30, 2014, using the following actuarial assumptions, applied to all periods included in the measurement:

### Teachers Retirement System:

Inflation	3.00%
Salary increases	3.75% - 7.00%, average, including inflation
Investment rate of return	7.50%, net of pension plan investment expense, including inflation

Mortality rates were based on the RP-2000 Combined Mortality Table for Males or Females set back two years for males and set back three years for females.

I and tarm

# EVANS COUNTY BOARD OF EDUCATION NOTES TO THE BASIC FINANCIAL STATEMENTS JUNE 30, 2016

The actuarial assumptions used in the June 30, 2014 valuation were based on the results of an actuarial experience study for the period July 1, 2004 – June 30, 2009.

### Public School Employees Retirement System:

Inflation 3.00% Salary increases N/A

Investment rate of return 7.50%, net of pension plan investment expense,

including inflation

Mortality rates were based on the RP-2000 Combined Mortality Table set forward one year for males for the period after service retirement, for dependent beneficiaries, and for deaths in active service, and the RP-2000 Disabled Mortality Table set back two years for males and set forward one year for females for the period after disability retirement.

The actuarial assumptions used in the June 30, 2014 valuation were based on the results of an actuarial experience study for the period July 1, 2004 – June 30, 2009.

The long-term expected rate of return on TRS and PSERS pension plan investments was determined using a log-normal distribution analysis in which best-estimate ranges of expected future real rates of return (expected returns, net of pension plan investment expense and inflation) are developed for each major asset class. These ranges are combined to produce the long-term expected rate of return by weighting the expected future real rates of return by the target asset allocation percentage and by adding expected inflation. The target asset allocation and best estimates of arithmetic real rates of return for each major asset class are summarized in the following table:

Asset class	Target allocation	expected real rate of return*
Fixed income	30.00%	3.00%
Domestic large stocks	39.70%	6.50%
Domestic mid stocks	3.70%	10.00%
Domestic small stocks	1.60%	13.00%
International developed market stocks	18.90%	6.50%
International emerging market stocks	6.10%	11.00%
Total	100.00%	


<sup>\*</sup> Rates shown are net of the 3.00% assumed rate of inflation

*Discount rate:* The discount rate used to measure the total TRS and PSERS pension liability was 7.50%. The projection of cash flows used to determine the discount rate assumed that plan member contributions will be made at the current contribution rate and that employer and nonemployer contributions will be made at rates equal to the difference between actuarially determined contribution rates and the member rate. Based on those assumptions, the TRS and PSERS pension plan's fiduciary net position was projected to be available to make all projected future benefit payments of current plan members. Therefore, the long-term expected rate of return on pension plan investments was applied to all periods of projected benefit payments to determine the total pension liability.

Sensitivity of the School District's proportionate share of the net pension liability to changes in the discount rate: The following presents the School District's proportionate share of the net pension liability calculated using the discount rate of 7.50%, as well as what the School District's proportionate share of the net pension liability would be if it were calculated using a discount rate that is 1-percentage-point lower (6.50%) or 1-percentage-point higher (8.50%) than the current rate:

Teachers Retirement System:	_	1% Decrease (6.50%)	Cu	rrent Discount Rate (7.50%)	_	1% Increase (8.50%)
School District's proportionate share of the net pension						
liability	\$	22,675,049.00	\$	13,195,256.00	\$	5,381,650.00

*Pension plan fiduciary net position:* Detailed information about the pension plan's fiduciary net position is available in the separately issued TRS and PSERS financial report which is publically available at <a href="https://www.ers.ga.gov/formspubs/formspubs.html">www.trsga.com/publications</a> and <a href="https://www.ers.ga.gov/formspubs/formspubs.html">http://www.ers.ga.gov/formspubs/formspubs.html</a>.



# EVANS COUNTY BOARD OF EDUCATION REQUIRED SUPPLEMENTARY INFORMATION SCHEDULE OF PROPORTIONATE SHAREO OF THE NET PENSION LIABILITY TEACHERS RETIREMENT SYSTEM OF GEORGIA FOR THE YEAR ENDED JUNE 30

Year Ended	School District's proportion of the net pension liability	pro	School District's portionate share of net pension liability	proport net	ate of Georgia's tionate share of the pension liability ated with the School District	 School District's covered- employee payroll		School District's proportionate share of the net pension liability as a percentage of its covered employee payroll	Plan fiduciary net position as a percentage of the total pension liability	
2016	0.086674%	\$	13,195,256.00	\$	149,043.00	\$ 13,344,299.00	\$	9,259,593.00	142.50%	81.44%
2015	0.085461%	\$	10,796,870.00	\$	126,842.00	\$ 10,923,712.00	\$	8,822,918.00	122.37%	84.03%

# EVANS COUNTY BOARD OF EDUCATION REQUIRED SUPPLEMENTARY INFORMATION SCHEDULE OF PROPORTIONATE SHARE OF THE NET PENSION LIABILITY PUBLIC SCHOOL EMPLOYEES' RETIREMENT SYSTEM OF GEORGIA FOR THE YEAR ENDED JUNE 30

Year Ended	School District's proportion of the net pension liability	proportio	ol District's onate share of ension liability	proprot net ¡	nte of Georgia's ionate share of the pension liaibility ted with the School District	Total	 chool District's ered-employee payroll	School District's proportionate share of the net pension liability as a percentage of its covered employee payroll	Plan fiduciary net position as a percentage of the total pension liability
2016	0.00%	\$	-	\$	156,045.00	\$ 156,045.00	\$ 499,139.92	N/A	87.00%
2015	0.00%	\$	_	\$	128,799.00	\$ 128,799.00	\$ 449,385.19	N/A	88.29%

# EVANS COUNTY BOARD OF EDUCATION REQUIRED SUPPLEMENTARY INFORMATION SCHEDULE OF CONTRIBUTIONS TEACHERS RETIREMENT SYSTEM OF GEORGIA FOR THE YEAR ENDED JUNE 30

Year Ended	 Contractually required contribution	Contributions in relation to the contractually required contribution		Cont	ribution deficiency (excess)	_	chool District's vered-employee payroll	Contribution as a percentage of covered- employee payroll
2016	\$ 1,327,436.85	\$	1,327,436.85	\$	_	\$	9,408,467.92	14.11%
2015(1)	\$ 1,217,636.50	\$	1,217,636.50	\$	-	\$	9,259,593.00	13.15%
2014 (1)	\$ 1,083,454.38	\$	1,083,454.38	\$	-	\$	8,822,918.00	12.28%
2013 (1)	\$ 1,011,809.91	\$	1,011,809.91	\$	-	\$	8,867,747.00	11.41%
2012 (1)	\$ 910,802.39	\$	910,802.39	\$	-	\$	8,859,945.00	10.28%
2011(1)	\$ 944,088.08	\$	944,088.08	\$	-	\$	9,183,723.00	10.28%
2010 (1)	\$ 912,021.06	\$	912,021.06	\$	-	\$	9,363,659.00	9.74%
2009 (1)	\$ 918,006.01	\$	918,006.01	\$	-	\$	9,892,306.00	9.28%

<sup>(1)</sup> These amounts include contributions paid on the School District's behalf by Georgia Department of Education.

# EVANS COUNTY BOARD OF EDUCATION NOTES TO THE REQUIRED SUPPLEMENTARY INFORMATION FOR THE YEAR ENDED JUNE 30, 2016

#### Teachers Retirement System

Changes of assumptions: In 2010 and later, the expectation of retired life mortality was changed to the RP 2000 Mortality Tables rather than the 1994 Group Annuity Mortality Table, which was used prior to 2010. In 2010, rates of withdrawal, retirement, disability and mortality were adjusted to more closely reflect actual experience. In 2010, assumed rates of salary increase were adjusted to more closely reflect actual and anticipated experience.

**Method and assumptions used in calculations of actuarially determined contributions:** The actuarially determined contribution rates in the schedule of contributions are calculated as of June 30, three years prior to the end of the fiscal year in which contributions are reported. The following actuarial methods and assumptions were used to determine the contractually required contributions for year ended June 30, 2016 reported in that schedule:

Valuation date
Actuarial cost method
Amortization method
Remaining amortization period

Asset valuation method

Inflation rate
Salary increases
Investment rate of return

June 30, 2013 Entry age

Level percentage of payroll, closed

30 years

Five-year smoothed market

3.00%

3.75 - 7.00%, including inflation7.50%, net of pension plan investment expense, including inflation

### Public School Employees' Retirement System

Changes of assumptions: The last experience investigation was prepared for the five-year period ending June 30, 2009, and based on the results of the investigation various assumptions and methods were revised and adopted by the board on December 16, 2010. The next experience investigation will be prepared for the period July 1, 2009 through June 30, 2014.

**Method and assumptions used in calculations of actuarially determined contributions:** The actuarially determined contribution rates in the schedule of contributions are calculated as of June 30, three years prior to the end of the fiscal year in which contributions are reported. The following actuarial methods and assumptions were used to determine the contractually required contributions for year ended June 30, 2016 reported in that schedule:

Valuation date
Actuarial cost method
Amortization method
Remaining amortization period

Asset valuation method

Inflation rate Salary increases

Investment rate of return

Cost-of living adjustments

June 30, 2013 Entry age

Level dollar, closed

25 years

Five-year smoothed market

3.00% N/A

7.50%, net of pension plan investment expense, including inflation

1.50% semi-annually

# EVANS COUNTY BOARD OF EDUCATION GENERAL FUND

# SCHEDULE OF REVENUES, EXPENDITURES AND CHANGES IN FUND BALANCES BUDGET AND ACTUAL YEAR ENDED JUNE 30, 2016

		NONAPPROPRIATED BUDGETS				ACTUAL		VARIANCE	
	_	ORIGINAL (1)		FINAL (1)	_	AMOUNTS		OVER/UNDER	
REVENUES									
Property Taxes	\$	3,407,305.57	\$	3,407,305.57	\$	3,494,553.60	\$	87,248.03	
Sales Taxes		5,000.00		5,000.00		12,646.28		7,646.28	
State Funds		10,201,228.77		10,201,228.77		10,954,872.14		753,643.37	
Federal Funds		1,372,899.00		1,372,899.00		3,045,063.62		1,672,164.62	
Charges for Services		49,345.00		49,495.00		117,035.80		67,540.80	
Investment Earnings		1,800.00		1,800.00		2,890.57		1,090.57	
Miscellaneous	_	248,100.00	_	248,100.00	_	596,955.62	_	348,855.62	
Total Revenues	_	15,285,678.34	_	15,285,828.34	_	18,224,017.63	_	2,938,189.29	
<u>EXPENDITURES</u>									
Current									
Instruction		9,897,082.44		9,897,082.44		10,670,130.38		(773,047.94)	
Support Services									
Pupil Services		450,520.19		450,520.19		617,828.05		(167,307.86)	
Improvement of Instructional Services		304,495.81		304,495.81		828,294.19		(523,798.38)	
Educational Media Services		330,415.52		330,415.52		306,412.73		24,002.79	
General Administration		360,749.58		360,749.58		449,960.00		(89,210.42)	
School Administration		1,308,978.23		1,308,978.23		1,314,968.43		(5,990.20)	
Business Administration		144,992.28		144,992.28		161,569.79		(16,577.51)	
Maintenance and Operation of Plant		1,602,608.60		1,602,608.60		1,452,611.14		149,997.46	
Student Transportation Services		759,661.13		759,661.13		882,599.50		(122,938.37)	
Central Support Services		116,498.19		116,498.19		122,345.13		(5,846.94)	
Other Support Services		36,135.08		36,135.08		137,136.39		(101,001.31)	
Enterprise Operations		-		-		143,544.86		(143,544.86)	
Community Services		-		-		162,133.96		(162,133.96)	
Food Services Operation	_	1,134,605.00	_	1,450,105.00	_	1,625,606.29	_	(175,501.29)	
Total Expenditures	_	16,446,742.05		16,762,242.05	_	18,875,140.84	_	(2,112,898.79)	
Net Change in Fund Balances		(1,161,063.71)		(1,476,413.71)		(651,123.21)		825,290.50	
Fund Balances - Beginning		4,681,299.21		4,681,299.21		4,666,110.96		(15,188.25)	
Adjustments	_	18,851.95		7,673.25	_	-	· <u>-</u>	(7,673.25)	
Fund Balances - Ending	\$ <u></u>	3,539,087.45	\$	3,212,558.75	\$	4,014,987.75	\$	802,429.00	

Notes to the Schedule of Revenues, Expenditures and Changes in Fund Balances Budget and Actual

(1) Original and Final Budget amounts do not include the budgeted revenues or expenditures of the various principal accounts. The actual revenues and expenditures of these funds were as follows:

	Revenues		Expenditures
Principal Accounts	\$ 276,026.10	\$	320,459.83
Various Special Revenue Funds	2,158,368.67	2,158,368.67	
	\$ 2,434,394.77	\$	2,483,986.23

The accompanying schedule of revenues, expenditures and changes in fund balances budget and actual is presented on the modified accrual basis of accounting which is the basis of accounting used in the presentation of the fund financial statements.

# EVANS COUNTY BOARD OF EDUCATION SCHEDULE OF EXPENDITURES OF FEDERAL AWARDS YEAR ENDED JUNE 30, 2016

		PASS- THROUGH ENTITY	
FUNDING AGENCY	CFDA	ID	EXPENDITURES
PROGRAM/GRANT	NUMBER	NUMBER	IN PERIOD
Agriculture, U. S. Department of			
Child Nutrition Cluster Pass-Through From Georgia Department of Education			
Food Services			
School Breakfast Program	10.553	16165GA324N1099 \$	318,849.74
National School Lunch Program	10.555	16165GA324N1099	1,151,163.71
national control Earlott Hogian	10.000	101000/102 11(1000	1,101,100111
Total Child Nutrition Cluster			1,470,013.45
Other Programs			
Pass-Through From Georgia Department of Education			
Food Services			
State Administration Expenses for Child Nutrition	10.560	16165GA324N1099	3,303.66
Child Nutrition Discretionary Grants Limited Availability	10.579	15155GA350N8103	23,000.00
Fresh Fruit and Vegetable Program	10.582	16145GA324L1603	52,683.53
Total Other Programs			78,987.19
Total U. S. Department of Agriculture			1,549,000.64
Education, U. S. Department of			
Special Education Cluster			
Pass-Through From Georgia Department of Education			
Special Education			
Grants to States	84.027	H027A150073	376,848.70
Preschool Grants	84.173	H173A150081	23,508.00
Total Special Education Cluster			400,356.70
Other Programs Pass-Through From Georgia Department of Education			
Career and Technical Education - Basic Grants to States	84.048	V048A150010	29,319.00
English Language Acquisition Grants	84.365	\$365A150010	34,672.26
Improving Teacher Quality State Grants	84.367	S367A150010	112,780.87
Migrant Education - State Grant Program	84.011	S011A150011	48,351.74
Rural Education	84.358	S358B150010	33,575.52
Title I Grants to Local Educational Agencies	84.010	S010A150010	972,309.22
Total Other Programs			1,231,008.61
Total U. S. Department of Education			1,631,365.31
Total Expenditures of Federal Awards		\$	3,180,365.95
		•	-,,

### Notes to the Schedule of Expenditures of Federal Awards

### Note 1. Basis of Presentation


The accompanying schedule of expenditures of federal awards (the "Schedule") includes the federal award activity of the Evans County Board of Education (the "Board") under programs of the federal government for the year ended June 30, 2016. The information in this Schedule is presented in accordance with the requirements of Title 2 U.S. Code of Federal Regulations Part 200, Uniform Administrative Requirements, Cost Principles, and Audit Requirements for Federal Awards (Uniform Guidance). Because the Schedule presents only a selected portion of the operations of the Board, it is not intended to and does not present the financial position or changes in net assets of the Board.

### Note 2. Summary of Significant Accounting Policies

Expenditures reported on the Schedule are reported on the modified accrual basis of accounting. Such expenditures are recognized following the cost principles contained in the Uniform Guidance, wherein certain types of expenditures are not allowable or are limited as to reimbursement. The Board has elected not to use the 10-percent de minimis indirect cost rate as allowed under the Uniform Guidance.

	 GOVERNMENTAL FUND TYPE	
ICY/FUNDING	GENERAL FUND	
CT/PUNDING	 FUND	
RANTS		
Bright From the Start:		
Georgia Department of Early Care and Learning		
Pre-Kindergarten Program	\$ 416,66	
Education, Georgia Department of		
Quality Basic Education		
Direct Instructional Cost		
Kindergarten Program	658,73	
Kindergarten Program - Early Intervention Program	77,26	
Primary Grades (1-3) Program	1,491,03	
Primary Grades - Early Intervention (1-3) Program	196,64	
Upper Elementary Grades (4-5) Program	703,39	
Upper Elementary Grades - Early Intervention (4-5) Program	131,16	
Middle School (6-8) Program	1,085,51	
High School General Education (9-12) Program	784,41	
Vocational Laboratory (9-12) Program	274,14	
Students with Disabilities	966,52	
Gifted Student - Category VI	630,63	
Remedial Education Program	187,02	
Alternative Education Program	73,80	
English Speakers of Other Languages (ESOL)	346,18	
Media Center Program	211,60	
20 Days Additional Instruction	61,28	
Staff and Professional Development	33,93	
Principal Staff and Professional Development	79	
Indirect Cost		
Central Administration	406,82	
School Administration	446,76	
Facility Maintenance and Operations	460,84	
Mid-term Adjustment Hold-Harmless	164,42	
Amended Formula Adjustment	(498,85	
Categorical Grants		
Pupil Transportation		
Regular	280,51	
Nursing Services	45,00	
Sparsity	62,60	
Education Equalization Funding Grant	814,77	
Other State Programs		
Food Services	32,68	
Math and Science Supplements	19,95	
Preschool Handicapped Program	63,23	
Pupil Transportation - State Bonds	77,22	
Teachers Retirement	14,83	
Technology for Connections to Classrooms Bonds	141,26	
Vocational Education	27,24	
Governor's Office of Student Achievement		
Connections for Classrooms Grant	33,42	
Office of the State Treasurer		
Public School Employees Retirement	31,36	

10,954,872.14




# EVANS COUNTY BOARD OF EDUCATION SCHEDULE OF APPROVED LOCAL OPTION SALES TAX PROJECTS YEAR ENDED JUNE 30, 2016

		ORIGINAL ESTIMATED COST (1)	_	CURRENT ESTIMATED COSTS (2)	AMOUNT EXPENDED IN CURRENT YEAR (3) (4)	AMOUNT EXPENDED IN PRIOR YEARS (3) (4)	_	TOTAL COMPLETION COST	EXCESS PROCEEDS NOT EXPENDED	ESTIMATED COMPLETION DATE
SPLOST #	4 PROJECT									
For the pu	rpose of acquiring, constructing, and equipping the following capital outlay projects:									
(a)	Improvements at the athletic complex, including maintenance equipment;	\$ 3,054,000.00	\$	3,082,859.82 \$	19,000.00	\$ 3,063,859.82	\$	3,082,859.82 \$	•	Completed
(b)	roof repairs, kitchen renovations, and other improvements,									
	including furniture, equipment, and HVAC systems at Claxton High School;	970,000.00		-	-	-		-	÷	March 2019
(c)	renovations, improvements, and equipment, including HVAC systems, at									
	Claxton Elementary School;	475,000.00		-	-	-		-	÷	March 2019
(d)	textbooks;	825,000.00		28,000.00	10,970.11	4,480.38		-	•	March 2019
(e)	new technology;	250,000.00		246,070.81	97,448.92	148,621.89		-	÷	March 2019
(f)	buses;	900,000.00		217,620.00	-	217,620.00		-	•	March 2019
(g)	band equipment;	59,420.00		-	-	-		-	-	March 2019
(h)	demolition of obsolete facilities;	150,000.00		-	-	-		-	•	March 2019
(i)	improvements to parking lots;	30,000.00		-	-	-		-	-	March 2019
(j)	updating facilities at Bell Memorial Stadium; and	100,000.00		-	-	-		-	•	March 2019
(k)	other equipment and improvements to facilities of the School District.	1,186,580.00		-	-	-		-	-	March 2019
		\$ 8,000,000.00	\$_	3,574,550.63 \$	127,419.03	\$ 3,434,582.09	\$	3,082,859.82 \$	-	


- EOINOTES:
  (1) The School District's original cost estimate as specified in the resolution calling for the imposition of the Local Option Sales Tax.
  (2) The School District's current estimate of total cost for the projects includes all cost for project inception to completion, which includes some costs for textbooks and technology.
  (3) The voters of Evans Country approved the imposition of a 1% sales tax to fund the above projects and any associated debt. Amounts expended for these projects may be funded by sales tax proceeds and interest earned over the life of the projects.
  (4) The Athletic Complex was funded with actual funds from SPLOST #3 (\$445,648.18) and actual funds from SPLOST #4 (\$3,082,859.82).
  A G.O. bond was issued in the principal amount of \$3,000,000 to pay for the capital outlay costs of the athletic complex and the capitalized interest and bond issuance costs of the bond.
  (5) In addition to the expenditures shown above, the School District has incurred interest to provide advance funding for the above projects as follows:

\$ 79,616.67 46,124.77 Prior Years Current Year Total \$ 125,741.44

See notes to the basic financial statements. - 37 -



# SECTION II COMPLIANCE AND INTERNAL CONTROL REPORTS





270 Washington Street, S.W., Suite 1-156 Atlanta, Georgia 30334-8400

Greg S. Griffin STATE AUDITOR (404) 656-2174

March 28, 2017

Honorable Nathan Deal, Governor Members of the General Assembly Members of the State Board of Education and Superintendent and Members of the Evans County Board of Education

# REPORT ON INTERNAL CONTROL OVER FINANCIAL REPORTING AND ON COMPLIANCE AND OTHER MATTERS BASED ON AN AUDIT OF FINANCIAL STATEMENTS PERFORMED IN ACCORDANCE WITH GOVERNMENT AUDITING STANDARDS

### INDEPENDENT AUDITOR'S REPORT


### Ladies and Gentlemen:

We have audited, in accordance with the auditing standards generally accepted in the United States of America and the standards applicable to financial audits contained in *Government Auditing Standards* issued by the Comptroller General of the United States, the financial statements of the governmental activities, each major fund, and the aggregate remaining fund information of Evans County Board of Education (School District) as of and for the year ended June 30, 2016, and the related notes to the financial statements, which collectively comprise the School District's basic financial statements and have issued our report thereon dated March 28, 2017.

## Internal Control Over Financial Reporting

In planning and performing our audit of the financial statements, we considered the School District's internal control over financial reporting (internal control) to determine the audit procedures that are appropriate in the circumstances for the purpose of expressing our opinions on the financial statements, but not for the purpose of expressing an opinion on the effectiveness of the School District's internal control. Accordingly, we do not express an opinion on the effectiveness of the School District's internal control.

A deficiency in internal control exists when the design or operation of a control does not allow management or employees, in the normal course of performing their assigned functions, to prevent, or detect and correct, misstatements on a timely basis. A material weakness is a deficiency, or combination of deficiencies, in internal control, such that there is a reasonable possibility that a material misstatement of the entity's financial statements will not be prevented, or detected and corrected on a timely basis. A significant deficiency is a deficiency, or a combination of deficiencies, in internal control that is less severe than a material weakness, yet important enough to merit attention by those charged with governance.



Our consideration of internal control was for the limited purpose described in the first paragraph of this section and was not designed to identify all deficiencies in internal control that might be material weaknesses or significant deficiencies. Given these limitations, during our audit we did not identify any deficiencies in internal control that we consider to be material weaknesses. However, material weaknesses may exist that have not been identified.

## **Compliance and Other Matters**

As part of obtaining reasonable assurance about whether the School District's financial statements are free from material misstatement, we performed tests of its compliance with certain provisions of laws, regulations, contracts and grant agreements, noncompliance with which could have a direct and material effect on the determination of financial statement amounts. However, providing an opinion on compliance with those provisions was not an objective of our audit, and accordingly, we do not express such an opinion. The results of our tests disclosed no instances of noncompliance or other matters that are required to be reported under *Government Auditing Standards*.


### Purpose of this Report

The purpose of this report is solely to describe the scope of our testing of internal control and compliance and the results of that testing, not to provide an opinion on the effectiveness of the School District's internal control or on compliance. This report is an integral part of an audit performed in accordance with *Government Auditing Standards* in considering the School District's internal control and compliance. Accordingly, this communication is not suitable for any other purpose.

Respectfully submitted,

They S. Lligg.

Greg S. Griffin State Auditor



270 Washington Street, S.W., Suite 1-156 Atlanta, Georgia 30334-8400

Greg S. Griffin STATE AUDITOR (404) 656-2174

March 28, 2017

Honorable Nathan Deal, Governor
Members of the General Assembly
Members of the State Board of Education
and
Superintendent and Members of the
Evans County Board of Education

# REPORT ON COMPLIANCE FOR EACH MAJOR PROGRAM AND ON INTERNAL CONTROL OVER COMPLIANCE REQUIRED BY THE UNIFORM GUIDANCE

### INDEPENDENT AUDITOR'S REPORT

Ladies and Gentlemen:

### Report on Compliance for Each Major Federal Program


We have audited Evans County Board of Education's (School District) compliance with the types of compliance requirements described in the *OMB Compliance Supplement* that could have a direct and material effect on its major federal program for the year ended June 30, 2016. The School District's major federal program is identified in the Summary of Auditor's Results section of the accompanying Schedule of Findings and Questioned Costs.

### Management's Responsibility

Management is responsible for compliance with federal statutes, regulations, and the terms and conditions of its federal awards applicable to its federal programs.

# Auditor's Responsibility

Our responsibility is to express an opinion on compliance for the School District's major federal program based on our audit of the types of compliance requirements referred to above. We conducted our audit of compliance in accordance with auditing standards generally accepted in the United States of America; the standards applicable to financial audits contained in *Government Auditing Standards*, issued by the Comptroller General of the United States; and the audit requirements of Title 2 U.S. *Code of Federal Regulations* Part 200, *Uniform Administrative Requirements, Cost Principles, and Audit Requirements for Federal Awards* (Uniform Guidance). Those standards and the Uniform Guidance require that we plan and perform the audit to obtain reasonable assurance about whether noncompliance with the types of compliance requirements referred to above that could have a direct and material effect on a major federal program occurred. An audit includes examining, on a test basis, evidence about the School District's compliance with those requirements and performing such other procedures as we considered necessary in the circumstances.



We believe that our audit provides a reasonable basis for our opinion on compliance for the major federal program. However, our audit does not provide a legal determination of the School District's compliance.

## Opinion on the Major Federal Program

In our opinion, the School District complied, in all material respects, with the types of compliance requirements referred to above that could have a direct and material effect on its major federal program for the year ended June 30, 2016.

# Report on Internal Control over Compliance

Management of the School District is responsible for establishing and maintaining effective internal control over compliance with the types of compliance requirements referred to above. In planning and performing our audit of compliance, we considered the School District's internal control over compliance with the types of requirements that could have a direct and material effect on the major federal program to determine the auditing procedures that are appropriate in the circumstances for the purpose of expressing an opinion on compliance for the major federal program and to test and report on internal control over compliance in accordance with the Uniform Guidance, but not for the purpose of expressing an opinion on the effectiveness of internal control over compliance. Accordingly, we do not express an opinion on the effectiveness of the School District's internal control over compliance.

A deficiency in internal control over compliance exists when the design or operation of a control over compliance does not allow management or employees, in the normal course of performing their assigned functions, to prevent, or detect and correct, noncompliance with a type of compliance requirement of a federal program on a timely basis. A material weakness in internal control over compliance is a deficiency, or combination of deficiencies, in internal control over compliance, such that there is a reasonable possibility that material noncompliance with a type of compliance requirement of a federal program will not be prevented, or detected and corrected, on a timely basis. A significant deficiency in internal control over compliance is a deficiency, or a combination of deficiencies, in internal control over compliance with a type of compliance requirement of a federal program that is less severe than a material weakness in internal control over compliance, yet important enough to merit attention by those charged with governance.


Our consideration of internal control over compliance was for the limited purpose described in the first paragraph of this section and was not designed to identify all deficiencies in internal control over compliance that might be material weaknesses or significant deficiencies. We did not identify any deficiencies in internal control over compliance that we consider to be material weaknesses. However, material weaknesses may exist that have not been identified.

The purpose of this report on internal control over compliance is solely to describe the scope of our testing of internal control over compliance and the results of that testing based on the requirements of the Uniform Guidance. Accordingly, this report is not suitable for any other purpose.

Respectfully submitted,


They S. Thij

Greg S. Griffin State Auditor



# SECTION III

AUDITEE'S RESPONSE TO PRIOR YEAR FINDINGS AND QUESTIONED COSTS




# EVANS COUNTY BOARD OF EDUCATION AUDITEE'S RESPONSE SUMMARY SCHEDULE OF PRIOR YEAR FINDINGS AND QUESTIONED COSTS YEAR ENDED JUNE 30, 2016

# PRIOR YEAR FINANCIAL STATEMENT FINDINGS AND QUESTIONED COSTS


No matters were reported.

# PRIOR YEAR FEDERAL AWARD FINDINGS AND QUESTIONED COSTS

No matters were reported.



# SECTION IV FINDINGS AND QUESTIONED COSTS



# EVANS COUNTY BOARD OF EDUCATION SCHEDULE OF FINDINGS AND QUESTIONED COSTS YEAR ENDED JUNE 30, 2016

### I SUMMARY OF AUDITOR'S RESULTS

### **Financial Statements**

Type of auditor's report issue:

Governmental Activities; General Fund; Capital Projects Fund; Debt Service Fund; Aggregate Remaining Fund Information

Unmodified

Internal control over financial reporting:

Material weakness identified?Significant deficiency identified?

No None Reported

Noncompliance material to financial statements noted:

No

### Federal Awards

Internal Control over major programs:

Material weakness identified?

No

Significant deficiency identified?

None Reported

Type of auditor's report issued on compliance for major programs:

All major programs

Unmodified

Any audit findings disclosed that are required to be reported in

accordance with 2 CFR 200.516(a)?

No

Identification of major programs:

**CFDA Number** 

Name of Federal Program or Cluster

84.010

Title I Grants to Local Educational Agencies

Dollar threshold used to distinguish between Type A and Type B programs:

\$750,000.00

Auditee qualified as low-risk auditee?

Yes

# II FINANCIAL STATEMENT FINDINGS AND QUESTIONED COSTS

No matters were reported.

# III FEDERAL AWARD FINDINGS AND QUESTIONED COSTS

No matters were reported.