

ANNUAL FINANCIAL REPORT · FISCAL YEAR 2021

Lanier County Board of Education Lakeland, Georgia

Including Independent Auditor's Report



Lanier County Board of Education

Table of Contents


Section I

Financial

Independent Auditor's Report

Ex

Exhib	its	
Ba	sic Financial Statements	
	Government-Wide Financial Statements	
A B	Statement of Net Position Statement of Activities	1 2
	Fund Financial Statements	
C	Balance Sheet	
D	Governmental Funds Reconciliation of the Governmental Funds Balance Sheet	3
	to the Statement of Net Position	4
E	Statement of Revenues, Expenditures and Changes in Fund Balances	
	Governmental Funds	5
F	Reconciliation of the Governmental Funds Statement of	
	Revenues, Expenditures and Changes in Fund Balances to the Statement of Activities	6
~		
G	Notes to the Basic Financial Statements	7
Sched	lules	
Requi	red Supplementary Information	
1	Schedule of Proportionate Share of the Net Pension Liability	
	Teachers Retirement System of Georgia	31
2	Schedule of Contributions – Teachers Retirement System of Georgia	32
3	Schedule of Proportionate Share of the Net Pension Liability	
4	Public School Employees' Retirement System of Georgia Schedule of Proportionate Share of the Net Pension Liability	33
4	School OPEB Fund	24
5	Schedule of Contributions – School OPEB Fund	34 35
6	Notes to the Requires Supplementary Information	36
7	Schedule of Revenues, Expenditures and Changes in Fund	0 -
	Balances – Budget and Actual	
	General Fund	38



Lanier	County	y Board	of	Education
--------	--------	---------	----	-----------

Table of Contents

Section I

Schedules

Supplementary Information

12	Schedule of Expenditures of Federal Awards	39
13	Schedule of State Revenue	41
14	Schedule of Approved Local Option Sales Tax Projects	42

Section II

Compliance and Internal Control Reports

Independent Auditor's Report on Internal Control Over Financial Reporting and on Compliance and Other Matters Based on an Audit of Financial Statements Performed in Accordance with *Government Auditing Standards*

Independent Auditor's Report on Compliance for Each Major Federal Program and on Internal Control Over Compliance Required by the Uniform Guidance

Section III


Auditee's Response to Prior Year Findings and Questioned Costs

Summary Schedule of Prior Year Findings

Section IV


Findings and Questioned Costs

Schedule of Findings and Questioned Costs



Section I

Financial





INDEPENDENT AUDITOR'S REPORT

The Honorable Brian P. Kemp, Governor of Georgia
Members of the General Assembly of the State of Georgia
Members of the State Board of Education
and
Mrs. Anita Watson, Superintendent and Members of the
Lanier County Board of Education

Report on the Financial Statements

We have audited the accompanying financial statements of the governmental activities and each major fund of the Lanier County Board of Education (School District), as of and for the year ended June 30, 2021, and the related notes to the financial statements, which collectively comprise the School District's basic financial statements as listed in the table of contents.


Management's Responsibility for the Financial Statements

Management is responsible for the preparation and fair presentation of these financial statements in accordance with accounting principles generally accepted in the United States of America; this includes the design, implementation, and maintenance of internal control relevant to the preparation and fair presentation of financial statements that are free from material misstatement, whether due to fraud or error.

Auditor's Responsibility

Our responsibility is to express opinions on these financial statements based on our audit. We conducted our audit in accordance with auditing standards generally accepted in the United States of America and the standards applicable to financial audits contained in *Government Auditing Standards*, issued by the Comptroller General of the United States. Those standards require that we plan and perform the audit to obtain reasonable assurance about whether the financial statements are free from material misstatement.

An audit involves performing procedures to obtain audit evidence about the amounts and disclosures in the financial statements. The procedures selected depend on the auditor's judgment, including the assessment of the risks of material misstatement of the financial statements, whether due to fraud or error. In making those risk assessments, the auditor considers internal control relevant to the School District's preparation and fair presentation of the financial statements in order to design audit procedures that are appropriate in the circumstances, but not for the purpose of expressing an opinion on the effectiveness of the School District's internal control. Accordingly, we express no such opinion. An audit also includes evaluating the appropriateness of accounting policies used and the reasonableness of significant accounting estimates made by management, as well as evaluating the overall presentation of the financial statements.



We believe that the audit evidence we have obtained is sufficient and appropriate to provide a basis for our audit opinions.

Opinions

In our opinion, the financial statements referred to above present fairly, in all material respects, the respective financial position of the governmental activities and each major fund of the School District as of June 30, 2021, and the respective changes in financial position for the year then ended in accordance with accounting principles generally accepted in the United States of America.

Emphasis of Matter

As described in Note 2 to the financial statements, in 2021, the School District adopted new accounting guidance, Governmental Accounting Standards Board (GASB) Statement No. *84*, *Fiduciary Activities*. The School District restated beginning balances for the effect of GASB No. 84. Our opinions are not modified with respect to this matter.

Other Matters


Required Supplementary Information

Management has omitted the Management's Discussion and Analysis that accounting principles generally accepted in the United States of America require to be presented to supplement the basic financial statements. Such missing information, although not a part of the basic financial statements, is required by the Governmental Accounting Standards Board who considers it to be an essential part of financial reporting for placing the basic financial statements in an appropriate operational, economic, or historical context. Our opinions on the basic financial statements are not affected by this missing information.

Accounting principles generally accepted in the United States of America require that the required supplementary information listed in the table of contents be presented to supplement the basic financial statements. Such information, although not a part of the basic financial statements, is required by the Governmental Accounting Standards Board, who considers it to be an essential part of financial reporting for placing the basic financial statements in an appropriate operational, economic, or historical context. We have applied certain limited procedures to the required supplementary information in accordance with auditing standards generally accepted in the United States of America, which consisted of inquiries of management about the methods of preparing the information and comparing the information for consistency with management's responses to our inquiries, the basic financial statements, and other knowledge we obtained during our audit of the basic financial statements. We do not express an opinion or provide any assurance on the information because the limited procedures do not provide us with sufficient evidence to express an opinion or provide any assurance.

Other Information

Our audit was conducted for the purpose of forming opinions on the financial statements that collectively comprise the School District's basic financial statements. The accompanying supplementary information, as listed in the table of contents, is presented for the purposes of additional analysis and is not a required part of the basic financial statements. The *Schedule of Expenditures of Federal Awards*



is presented for purposes of additional analysis as required by Title 2 U.S. Code of Federal Regulations (CFR) Part 200, *Uniform Administrative Requirements, Cost Principles, and Audit Requirements for Federal Awards*, and is also not a required part of the basic financial statements.

The accompanying supplementary information is the responsibility of management and was derived from and relates directly to the underlying accounting and other records used to prepare the basic financial statements. Such information has been subjected to the auditing procedures applied in the audit of the basic financial statements and certain additional procedures, including comparing and reconciling such information directly to the underlying accounting and other records used to prepare the basic financial statements or to the basic financial statements themselves, and other additional procedures in accordance with auditing standards generally accepted in the United States of America. In our opinion, the information is fairly stated, in all material respects, in relation to the basic financial statements taken as a whole.

Other Reporting Required by Government Auditing Standards

In accordance with *Government Auditing Standards*, we have also issued our report dated April 12, 2022 on our consideration of the School District's internal control over financial reporting and on our tests of its compliance with certain provisions of laws, regulations, contracts, and grant agreements and other matters. The purpose of that report is solely to describe the scope of our testing of internal control over financial reporting and compliance and the results of that testing, and not to provide an opinion on the effectiveness of the School District's internal control over financial reporting or on compliance. That report is an integral part of an audit performed in accordance with *Government Auditing Standards* in considering the School District's internal control over financial reporting and compliance.


A copy of this report has been filed as a permanent record and made available to the press of the State, as provided for by Official Code of Georgia Annotated section 50-6-24.

Respectfully submitted,

They & Life

Greg S. Griffin State Auditor

April 12, 2022







LANIER COUNTY BOARD OF EDUCATION STATEMENT OF NET POSITION JUNE 30, 2021

		GOVERNMENTAL ACTIVITIES
<u>ASSETS</u>	_	
Cash and Cash Equivalents	\$	4,256,556.09
Receivables, Net		
Taxes		335,036.91
State Government		1,984,662.94
Federal Government		768,860.24
Inventories		34,592.62
Prepaid Items		260,000.00
Capital Assets, Non-Depreciable		1,199,277.13
Capital Assets, Depreciable (Net of Accumulated Depreciation)		19,890,062.90
Total Assets	_	28,729,048.83
DEFERRED OUTFLOWS OF RESOURCES		
Related to Defined Benefit Pension Plan		5,001,611.00
Related to OPEB Plan		2,982,584.00
Total Deferred Outflows of Resources	_	7,984,195.00
LIABILITIES		
Accounts Payable		175.68
Salaries and Benefits Payable		1,919,500.00
Net Pension Liability		18,327,329.00
Net OPEB Liability		14,960,127.00
Total Liabilities	_	35,207,131.68
DEFERRED INFLOWS OF RESOURCES		
Related to Defined Benefit Pension Plan		528,490.00
Related to OPEB Plan		3,490,563.00
Total Deferred Inflows of Resources	_	4,019,053.00
NET POSITION		
Net Investment in Capital Assets		21,089,340.03
Restricted for		
Continuation of Federal Programs		425,115.87
Capital Projects		1,212,893.89
Unrestricted (Deficit)	_	(25,240,290.64)
Total Net Position	\$	(2,512,940.85)

LANIER COUNTY BOARD OF EDUCATION STATEMENT OF ACTIVITIES FOR THE YEAR ENDED JUNE 30, 2021

			PROGRAM REVENUES		NET (EXPENSES)		
	•		OPERATING	CAPITAL	REVENUES		
		CHARGES FOR	GRANTS AND	GRANTS AND	AND CHANGES IN		
	EXPENSES	SERVICES	CONTRIBUTIONS	CONTRIBUTIONS	NET POSITION		
GOVERNMENTAL ACTIVITIES Instruction	\$ 12,903,600.69	\$ 67,970.58	\$ 10,715,821.75	\$ 929,227.90	¢ (1100 E90 46)		
	12,903,000.09	\$ 67,970.56	\$ 10,715,621.75	\$ 929,227.90	\$ (1,190,580.46)		
Support Services Pupil Services	1,176,583.37	_	236,138.80	44,254.76	(896,189.81)		
Improvement of Instructional Services	680,445.15	_	159,957.33	44,234.70	(520,487.82)		
Educational Media Services	280,602.56	-	231,622.75	_	(48,979.81)		
General Administration	492,291.61	_	521,769.34	11,396.27	40,874.00		
School Administration	1,376,337.06	_	629,029.73	130,113.92	(617,193.41)		
		-		150,115.92	, , ,		
Business Administration	212,004.05	-	766.36	- 02 402 00	(211,237.69)		
Maintenance and Operation of Plant	2,247,010.46	-	1,100,808.49	83,402.90	(1,062,799.07)		
Student Transportation Services	886,227.87	-	233,692.16	77,220.00	(575,315.71)		
Central Support Services	6,143.19	-	32.78	48,382.86	42,272.45		
Other Support Services	142,004.32	-	16,163.71	-	(125,840.61)		
Operations of Non-Instructional Services							
Enterprise Operations	5,256.57	-	20.11	-	(5,236.46)		
Food Services	1,289,178.15	9,390.96	1,248,210.85	82,965.69	51,389.35		
Interest on Long-Term Debt	51,805.12				(51,805.12)		
Total Governmental Activities	21,749,490.17	\$ 77,361.54	\$ 15,094,034.16	\$1,406,964.30	(5,171,130.17)		
	General Revenues						
	Taxes						
	Property T	axes					
		Maintenance and O	perations		3,737,094.18		
		ner Taxes			8,611.35		
	Sales Taxe				2,2122		
		otion Sales Tax					
		apital Projects			674,802.47		
	Other Sa	•			90,301.45		
			tricted to Specific Pro	ograms	3,349,736.00		
	Investment E		incled to specific ric	-grains	14,620.61		
Miscellaneous							
		Seneral Revenues			475,463.85 8,350,629.91		
	lotai	Gerierai Revenues			6,530,629.91		
Change in Net Position 3,17							
	Net Position	- Beginning of Year (Restated)		(5,692,440.59)		
	Net Position	- End of Year			\$ (2,512,940.85)		

LANIER COUNTY BOARD OF EDUCATION BALANCE SHEET GOVERNMENTAL FUNDS JUNE 30, 2021

		GENERAL FUND		CAPITAL PROJECTS FUND		DEBT SERVICE FUND		TOTAL
	_		_		_			
<u>ASSETS</u>								
Cash and Cash Equivalents	\$	3,565,498.44	\$	691,057.65	\$	-	\$	4,256,556.09
Receivables, Net								
Taxes		276,121.07		58,915.84		-		335,036.91
State Government		1,521,742.54		462,920.40		-		1,984,662.94
Federal Government		768,860.24		-		-		768,860.24
Inventories		34,592.62		-		-		34,592.62
Prepaid Items	_	260,000.00		-	_	-		260,000.00
Total Assets	\$ _	6,426,814.91	\$ =	1,212,893.89	\$_	-	\$ =	7,639,708.80
<u>LIABILITIES</u>								
Accounts Payable	\$	175.68	\$		\$	-	\$	175.68
Salaries and Benefits Payable		1,919,500.00				-		1,919,500.00
Total Liabilities		1,919,675.68	_	-	_	-	_	1,919,675.68
DEFERRED INFLOWS OF RESOURCES								
Unavailable Revenue - Property Taxes		191,610.26		-		-		191,610.26
Unavailable Revenue - GSFIC		-		462,920.40		-		462,920.40
Unavailable Revenue - Federal Revenue		73,737.53		-		-		73,737.53
Total Deferred Inflows of Resources		265,347.79	_	462,920.40		-	_	728,268.19
FUND BALANCES								
Nonspendable		294,592.62		-		-		294,592.62
Restricted		390,523.25		749,973.49		-		1,140,496.74
Assigned		282,978.14		-		-		282,978.14
Unassigned		3,273,697.43		-		-		3,273,697.43
Total Fund Balances		4,241,791.44	_	749,973.49	_	-	_	4,991,764.93
Total Liabilities, Deferred Inflows								
of Resources, and Fund Balances	\$	6,426,814.91	\$_	1,212,893.89	\$	<u> </u>	\$	7,639,708.80

EXHIBIT "D"

LANIER COUNTY BOARD OF EDUCATION RECONCILIATION OF THE GOVERNMENTAL FUNDS BALANCE SHEET TO THE STATEMENT OF NET POSITION JUNE 30, 2021

Total fund balances - governmental funds (Exhibit "C") 4,991,764.93 Amounts reported for governmental activities in the Statement of Net Position are different because: Capital assets used in governmental activities are not financial resources and therefore are not reported in the funds. Land \$ 1,199,277.13 Buildings and improvements 26,453,247.65 2,888,009.88 Equipment Land improvements 950,856.41 Accumulated depreciation (10,402,051.04) 21,089,340.03 Some liabilities are not due and payable in the current period and, therefore, are not reported in the funds. Net pension liability (18,327,329.00) Net OPEB liability (14,960,127.00) (33,287,456.00) Deferred outflows and inflows of resources related to pensions/OPEB are applicable to future periods and, therefore, are not reported in the funds. Related to pensions \$ 4,473,121.00 Related to OPEB 3,965,142.00 (507,979.00) Taxes that are not available to pay for current period expenditures are deferred in the funds. Property taxes 191,610.26 Georgia State Financing and Investment Commission (GSFIC) grants that are not 462.920.40 available to pay current period expenditures and deferred in the funds. Elementary and Secondary School Emergency Relief (ESSER) grants that are not available to pay current period expenditures and deferred in the funds. 73,737.53

Net position of governmental activities (Exhibit "A")

(2,512,940.85)

LANIER COUNTY BOARD OF EDUCATION STATEMENT OF REVENUES, EXPENDITURES AND CHANGES IN FUND BALANCES GOVERNMENTAL FUNDS

YEAR ENDED JUNE 30, 2021

	_	GENERAL FUND	_	CAPITAL PROJECTS FUND	_	DEBT SERVICE FUND	TOTAL
REVENUES							
Property Taxes	\$	3,721,049.77	\$	-	\$	- \$	3,721,049.77
Sales Taxes		90,301.45		674,802.47		-	765,103.92
State Funds		14,658,868.72		866,823.90		-	15,525,692.62
Federal Funds		3,724,018.07		-		-	3,724,018.07
Charges for Services		77,361.54		-		-	77,361.54
Investment Earnings		12,752.40		1,868.21		-	14,620.61
Miscellaneous	_	475,463.85	_	-	_		475,463.85
Total Revenues	_	22,759,815.80	_	1,543,494.58	_		24,303,310.38
<u>EXPENDITURES</u>							
Current							
Instruction		11,699,474.22		-		-	11,699,474.22
Support Services							
Pupil Services		1,086,312.92		-		-	1,086,312.92
Improvement of Instructional Services		632,771.39		-		-	632,771.39
Educational Media Services		262,201.19		-		-	262,201.19
General Administration		467,496.45		-		-	467,496.45
School Administration		1,239,769.00		-		-	1,239,769.00
Business Administration		204,340.21		-		-	204,340.21
Maintenance and Operation of Plant		2,173,530.23		-		-	2,173,530.23
Student Transportation Services		1,086,037.68		-		-	1,086,037.68
Central Support Services		10,882.01		-		-	10,882.01
Other Support Services		142,004.32		-		-	142,004.32
Enterprise Operations		5,256.57		-		-	5,256.57
Food Services Operation		1,218,671.72		-		-	1,218,671.72
Capital Outlay		-		1,039,645.02		-	1,039,645.02
Debt Service							
Principal		-		585,000.00		980,000.00	1,565,000.00
Interest	_	-		25,445.92	_	35,145.60	60,591.52
Total Expenditures	_	20,228,747.91	_	1,650,090.94	_	1,015,145.60	22,893,984.45
Revenues over (under) Expenditures	_	2,531,067.89		(106,596.36)	_	(1,015,145.60)	1,409,325.93
OTHER FINANCING SOURCES (USES)							
Transfers In		-		1,126,637.36		1,015,145.60	2,141,782.96
Transfers Out		(1,576,637.36)		(565,145.60)		-	(2,141,782.96)
Total Other Financing Sources (Uses)		(1,576,637.36)		561,491.76		1,015,145.60	-
Net Change in Fund Balances		954,430.53		454,895.40		-	1,409,325.93
Fund Balances - Beginning (Restated)	_	3,287,360.91	_	295,078.09			3,582,439.00
Fund Balances - Ending	\$	4,241,791.44	\$	749,973.49	\$	\$_	4,991,764.93

LANIER COUNTY BOARD OF EDUCATION

RECONCILIATION OF THE GOVERNMENTAL FUNDS STATEMENT OF REVENUES, EXPENDITURES AND CHANGES IN FUND BALANCES

TO THE STATEMENT OF ACTIVITIES

JUNE 30, 2021

Net change in fund balances total governmental funds (Exhibit "E")		\$	1,409,325.93
Amounts reported for governmental activities in the Statement of Activities are different because:			
Governmental funds report capital outlays as expenditures. However, in the Statement of Activities, the cost of capital assets is allocated over their estimated useful lives as depreciation expense. Capital outlay	\$	1,371,630.49	
Depreciation expense	_	(656,706.15)	714,924.34
Revenues reported in the Statement of Activities that do not provide current financial resources are not reported as revenues in the funds Property taxes Federal Revenue - ESSER Capital grants and contributions - GSFIC	\$	24,655.76 73,737.53 462,920.40	561,313.69
The issuance of long-term debt provides current financial resources to governmental funds, while the repayment of the principal of long-term debt consumes the current financial resources of governmental funds. Neither transaction, however, has any effect on net position. Also, governmental funds report the effect of premiums, discounts and the difference between the carrying value of refunded debt and the acquisition cost of refunded debt when debt is first issued. These amounts are deferred and amortized in the Statement of Activities.			
Bond principal retirement	\$	980,000.00	
Tax anticipation note repayment		585,000.00	1,565,000.00
District pension/OPEB contributions are reported as expenditures in the governmental funds when made. However, they are reported as deferred outflows of resources in the Statement of Net Position because the reported net pension/OPEB liability is measured a year before the District's report date. Pension/OPEB expense, which is the change in the net pension/OPEB liability adjusted for changes in deferred outflows and inflows of resources related to pensions/OPEB, is reported in the Statement of Activities. Pension expense OPEB expense	\$	(927,721.62) (152,129.00)	(1,079,850.62)
Some items reported in the Statement of Activities do not require the use of current financial resources and therefore are not reported as expenditures in governmental funds.			
Accrued interest on issuance of bonds			8,786.40
Change in net position of governmental activities (Exhibit "B")		\$	3,179,499.74

NOTE 1: DESCRIPTION OF SCHOOL DISTRICT AND REPORTING ENTITY

Reporting Entity

The Lanier County Board of Education (School District) was established under the laws of the State of Georgia and operates under the guidance of a board elected by the voters and a Superintendent appointed by the Board. The School District is organized as a separate legal entity and has the power to levy taxes and issue bonds. Its budget is not subject to approval by any other entity. Accordingly, the School District is a primary government and consists of all the organizations that compose its legal entity.

NOTE 2: SUMMARY OF SIGNIFICANT ACCOUNTING POLICIES

The accompanying financial statements of the School District have been prepared in conformity with generally accepted accounting principles (GAAP) as prescribed by the Governmental Accounting Standards Board (GASB). GASB is the accepted standard-setting body for governmental accounting and financial reporting principles. The most significant of the School District's accounting policies are described below.

Basis of Presentation

The School District's basic financial statements are collectively comprised of the government-wide financial statements, fund financial statements and notes to the basic financial statements. The government-wide statements focus on the School District as a whole, while the fund financial statements focus on major funds. Each presentation provides valuable information that can be analyzed and compared between years and between governments to enhance the information's usefulness.

Government-Wide Statements:

The Statement of Net Position and the Statement of Activities display information about the financial activities of the overall School District. Eliminations have been made to minimize the double counting of internal activities. Governmental activities generally are financed through taxes, intergovernmental revenues, and other nonexchange transactions.

The Statement of Net Position presents the School District's assets, deferred outflows of resources, deferred inflows of resources and liabilities, with the difference reported as net position. Net position is reported in three categories as follows:

- 1. **Net investment in capital assets** consists of the School District's total investment in capital assets, net of accumulated depreciation, and reduced by outstanding debt obligations related to those capital assets. To the extent debt has been incurred but not yet expended for capital assets, such amounts are not included as a component of net investment in capital assets.
- 2. **Restricted net position** consists of resources for which the School District is legally or contractually obligated to spend in accordance with restrictions imposed by external third parties or imposed by law through constitutional provisions or enabling legislation.
- Unrestricted net position consists of resources not meeting the definition of the two
 preceding categories. Unrestricted net position often has constraints on resources imposed by
 management which can be removed or modified.

The Statement of Activities presents a comparison between direct expenses and program revenues for each function of the School District's governmental activities.

Direct expenses are those that are specifically associated with a program or function and, therefore, are clearly identifiable to a particular function. Indirect expenses (expenses of the School District related to the administration and support of the School District's programs, such as office and maintenance personnel and accounting) are not allocated to programs.

Program revenues include (a) charges paid by the recipients of goods or services offered by the programs and (b) grants and contributions that are restricted to meeting the operational or capital requirements of a particular program. Revenues that are not classified as program revenues, including all taxes, are presented as general revenues.

Fund Financial Statements

The fund financial statements provide information about the School District's funds. Eliminations have been made to minimize the double counting of internal activities. The emphasis of fund financial statements is on major governmental funds, each displayed in a separate column.

The School District reports the following major governmental funds:

- The general fund is the School District's primary operating fund. It accounts for and reports all financial resources not accounted for and reported in another fund.
- The capital projects fund accounts for and reports financial resources including Education Special Purpose Local Option Sales Tax (ESPLOST), bond proceeds and grants from Georgia State Financing and Investment Commission that are restricted, committed or assigned for capital outlay expenditures, including the acquisition or construction of capital facilities and other capital assets.
- The debt service fund accounts for and reports financial resources that are restricted, committed, or assigned including taxes (sales) legally restricted for the payment of general longterm principal and interest.

Basis of Accounting

The basis of accounting determines when transactions are reported on the financial statements. The government-wide financial statements are reported using the economic resources measurement focus and the accrual basis of accounting. Revenues are recorded when earned and expenses are recorded at the time liabilities are incurred, regardless of when the related cash flows take place. Nonexchange transactions, in which the School District gives (or receives) value without directly receiving (or giving) equal value in exchange, include property taxes, sales taxes, grants and donations. On an accrual basis, revenue from property taxes is recognized in the fiscal year for which the taxes are levied. Revenue from sales taxes is recognized in the fiscal year in which the underlying transaction (sale) takes place. Revenue from grants and donations is recognized in the fiscal year in which all eligibility requirements have been satisfied.

The School District uses funds to report on its financial position and the results of its operations. Fund accounting is designed to demonstrate legal compliance and to aid financial management by segregating transactions related to certain governmental functions or activities. A fund is a separate accounting entity with a self-balancing set of accounts.

Governmental funds are reported using the current financial resources measurement focus and the modified accrual basis of accounting. Under this method, revenues are recognized when measurable and available. The School District considers certain revenues reported in the governmental funds to be available if they are collected within 60 days after year-end. The School District considers all intergovernmental revenues to be available if they are collected within 120 days after year-end. Property taxes, sales taxes and interest are considered to be susceptible to accrual. Expenditures are recorded when the related fund liability is incurred, except for principal and interest on general long-term debt, which are recognized as expenditures to the extent they have matured. Capital asset acquisitions are reported as expenditures in governmental funds. Proceeds of general long-term liabilities are reported as other financing sources.

The School District funds certain programs by a combination of specific cost-reimbursement grants, categorical grants, and general revenues. Thus, when program costs are incurred, there are both restricted and unrestricted resources available to finance the program. It is the School District's policy to first apply grant resources to such programs, followed by cost-reimbursement grants, then general revenues.

New Accounting Pronouncements

In fiscal year 2021, the School District adopted Governmental Accounting Standards Board (GASB) Statement No. 84, *Fiduciary Activities*. This statement establishes criteria for identifying fiduciary activities of all state and local governments. The focus of the criteria generally is on (1) whether a government is controlling the assets of the fiduciary activity and (2) the beneficiaries with whom a fiduciary relationship exists. Separate criteria are included to identify fiduciary component units and postemployment benefit arrangements that are fiduciary activities. An activity meeting the criteria should be reported in a fiduciary fund in the basic financial statements. Governments with activities meeting the criteria should present a statement of fiduciary net position and a statement of changes in fiduciary net position. The cumulative effect of the GASB Statement No. 84 is described in the restatement note.

In fiscal year 2021, the School District adopted Governmental Accounting Standards Board (GASB) Statement No. 90, *Majority Equity Interests*. It defines a majority equity interest and specifies that majority equity interest in a legal separate organization should be reported as an investment. A majority equity interest that meets the definition of an investment should be measured using the equity method, unless it is held by a special-purpose government engaged only in fiduciary activities, a fiduciary fund, or an endowment (including permanent and term endowments) or permanent fund. Those governments and funds should measure the majority equity interest at fair value. The adoption of this statement did not have an impact on the School District's financial statements.

Cash and Cash Equivalents

Cash and cash equivalents consist of cash on hand, demand deposits, investments in the State of Georgia local government investment pool (Georgia Fund 1) and short-term investments with original maturities of three months or less from the date of acquisition in authorized financial institutions. Official Code of Georgia Annotated (O.C.G.A.) §45-8-14 authorizes the School District to deposit its funds in one or more solvent banks, insured Federal savings and loan associations or insured chartered building and loan associations.

Receivables

Receivables consist of amounts due from property and sales taxes, grant reimbursements due on Federal, State or other grants for expenditures made but not reimbursed and other receivables disclosed from information available. Receivables are recorded when either the asset or revenue recognition criteria has been met. Receivables recorded on the basic financial statements do not include any amounts which would necessitate the need for an allowance for uncollectible receivables.

Inventories

Food Inventories

On the basic financial statements, inventories of donated food commodities used in the preparation of meals are reported at their Federally assigned value and purchased foods inventories are reported at cost (calculated on the first-in, first-out basis). The School District uses the consumption method to account for inventories whereby donated food commodities are recorded as an asset and as revenue when received, and expenses/expenditures are recorded as the inventory items are used. Purchased foods are recorded as an asset when purchased and expenses/expenditures are recorded as the inventory items are used.

Prepaid Items

Payments made to vendors for services that will benefit future accounting periods are recorded as prepaid items, in both the government-wide and governmental fund financial statements.

Capital Assets

On the government-wide financial statements, capital assets are recorded at cost where historical records are available and at estimated historical cost based on appraisals or deflated current replacement cost where no historical records exist. Donated capital assets are recorded at the acquisition value on the date donated. The cost of normal maintenance and repairs that do not add to the value of assets or materially extend the useful lives of the assets is not capitalized. The School District does not capitalize book collections or works of art.

Capital acquisition and construction are recorded as expenditures in the governmental fund financial statements at the time of purchase (including ancillary charges), and the related assets are reported as capital assets in the governmental activities column in the government-wide financial statements.

Depreciation is computed using the straight-line for all assets, except land, and is used to allocate the actual or estimated historical cost of capital assets over estimated useful lives.

Capitalization thresholds and estimated useful lives of capital assets reported in the government-wide statements are as follows:

		Capitalization	Estimated	
	_	Policy	Useful Life	
Land	_	A A aa t	NI/A	
Land		Any Amount	N/A	
Land Improvements	\$	100,000.00	15 years	
Buildings and Improvements	\$	100,000.00	25 to 60 years	
Equipment	\$	25,000.00	5 to 25 years	
Intangible Assets	\$	100,000.00	10 to 20 years	

Deferred Outflows/Inflows of Resources

In addition to assets, the statement of financial position will report a separate section for deferred outflows of resources. This separate financial statement element represents a consumption of resources that applies to a future period(s) and therefore will not be recognized as an outflow of resources (expense/expenditure) until then.

In addition to liabilities, the statement of financial position will report a separate section for deferred inflows of resources. This separate financial statement element represents an acquisition of resources that applies to a future period(s) and therefore will not be recognized as an inflow of resources (revenue) until that time.

Long-Term Liabilities and Bond Discounts/Premiums

In the School District's government-wide financial statements, outstanding debt is reported as liabilities. Bond issuance costs are recognized as an outflow of resources in the fiscal year in which the bonds are issued.

In the governmental fund financial statements, the School District recognizes the proceeds of debt and premiums as other financing sources of the current period. Bond issuance costs are reported as debt service expenditures.

Pensions

For purposes of measuring the net pension liability, deferred outflows of resources and deferred inflows of resources related to pensions, and pension expense, information about the pension plan's fiduciary net position and additions to/deductions from the plan's fiduciary net position have been determined on the same basis as they are reported by the plan. For this purpose, benefit payments (including refunds of employee contributions) are recognized when due and payable in accordance with the benefit terms. Investments are reported at fair value.

Post-Employment Benefits Other Than Pensions (OPEB)

For purposes of measuring the net OPEB liability, deferred outflows of resources and deferred inflows of resources related to OPEB, and OPEB expense, information about the fiduciary net position of the Georgia School Employees Post-Employment Benefit Fund (School OPEB Fund) and additions

to/deductions from School OPEB Fund fiduciary net position have been determined on the same basis as they are reported by School OPEB Fund. For this purpose, benefit payments are recognized when due and payable in accordance with the benefit terms. Investments are reported at fair value.

Fund Balances

Fund balance for governmental funds is reported in classifications that comprise a hierarchy based primarily on the extent to which the government is bound to honor constraints on the specific purposes for which amounts in those funds can be spent.

The School District's fund balances are classified as follows:

Nonspendable consists of resources that cannot be spent either because they are in a nonspendable form or because they are legally or contractually required to be maintained intact.

Restricted consists of resources that can be used only for specific purposes pursuant constraints either (1) externally imposed by creditors, grantors, contributors, or laws and regulations of other governments or (2) imposed by law through constitutional provisions or enabling legislation.

Committed consists of resources that can be used only for specific purposes pursuant to constraints imposed by formal action of the Board. The Board is the School District's highest level of decision-making authority, and the formal action that is required to be taken to establish, modify, or rescind a fund balance commitment is a resolution approved by the Board. Committed fund balance also should incorporate contractual obligations to the extent that existing resources in the fund have been specifically committed for use in satisfying those contractual requirements.

Assigned consists of resources constrained by the School District's intent to be used for specific purposes but are neither restricted nor committed. The intent should be expressed by (1) the Board or (2) the budget or finance committee, or the Superintendent, or designee, to assign amounts to be used for specific purposes.

Unassigned consists of resources within the general fund not meeting the definition of any aforementioned category. The general fund should be the only fund that reports a positive unassigned fund balance amount. In other governmental funds, it may be necessary to report a negative unassigned fund balance.

Use of Estimates

The preparation of the financial statements in conformity with accounting principles generally accepted in the United States requires management to make estimates and assumptions that affect the amounts reported in the financial statements and accompanying notes. Actual results may differ from those estimates.

Property Taxes

The Lanier County Board of Commissioners adopted the property tax levy for the 2020 tax digest year (calendar year) on October 13, 2020 (levy date) based on property values as of January 1, 2020. Taxes were due on December 28, 2020 (lien date). Taxes collected within the current fiscal year or within 60 days after year-end on the 2020 tax digest are reported as revenue in the governmental funds for fiscal year 2021. The Lanier County Tax Commissioner bills and collects the property taxes for the School

District, withholds 2.5% of taxes collected as a fee for tax collection and remits the balance of taxes collected to the School District. Property tax revenues, at the fund reporting level, during the fiscal year ended June 30, 2021, for maintenance and operations amounted to \$3,189,428.99.

The tax millage rate levied for the 2020 tax digest year (calendar year) for the School District was as follows (a mill equals \$1 per thousand dollars of assessed value):

School Operations 16.794 mills

Additionally, Title Ad Valorem Tax revenues, at the fund reporting level, amounted to \$523,009.43 during fiscal year ended June 30, 2021.

Sales Taxes

Education Special Purpose Local Option Sales Tax (ESPLOST), at the fund reporting level, during the year amounted to \$674,802.47 and is to be used for capital outlay for educational purposes or debt service. This sales tax was authorized by local referendum and the sales tax must be re-authorized at least every five years.

NOTE 3: BUDGETARY DATA

The budget is a complete financial plan for the School District's fiscal year and is based upon careful estimates of expenditures together with probable funding sources. The budget is legally adopted each year for the general fund. There is no statutory prohibition regarding over expenditure of the budget at any level. The budget for all governmental funds, except the various school activity (principal) accounts, is prepared and adopted by fund and function. The legal level of budgetary control was established by the Board at the aggregate fund level. The budget for the general fund was prepared in accordance with accounting principles generally accepted in the United States of America.

The budgetary process begins with the School District's administration presenting an initial budget for the Board's review. The administration makes revisions as necessary based on the Board's guidelines, and a tentative budget is approved. After approval of this tentative budget by the Board, such budget is advertised at least once in a newspaper of general circulation in the locality, as well as the School District's website. At the next regularly scheduled meeting of the Board after advertisement, the Board receives comments on the tentative budget, makes revisions as necessary and adopts a final budget. The approved budget is then submitted, in accordance with provisions of O.C.G.A. §20-2-167(c), to the Georgia Department of Education. The Board may increase or decrease the budget at any time during the year. All unexpended budget authority lapses at fiscal year-end.

See the General Fund Schedule of Revenues, Expenditures and Changes in Fund Balances – Budget to Actual in the Supplementary Information Section for a detail of any over/under expenditures during the fiscal year under review.

NOTE 4: DEPOSITS

Collateralization of Deposits

O.C.G.A. § 45-8-12 provides that there shall not be on deposit at any time in any depository for a time longer than ten days a sum of money which has not been secured by surety bond, by guarantee of insurance, or by collateral. The aggregate of the face value of such surety bond and the market value of

securities pledged shall be equal to not less than 110% of the public funds being secured after the deduction of the amount of deposit insurance. If a depository elects the pooled method (O.C.G.A. § 45-8-13.1) the aggregate of the market value of the securities pledged to secure a pool of public funds shall be not less than 110% of the daily pool balance. At June 30, 2021, \$143,285.55 of deposits were not secured by surety bond, insurance or collateral as specified above.

Acceptable security for deposits consists of any one of or any combination of the following:

- (1) Surety bond signed by a surety company duly qualified and authorized to transact business within the State of Georgia,
- (2) Insurance on accounts provided by the Federal Deposit Insurance Corporation,
- (3) Bonds, bills, notes, certificates of indebtedness or other direct obligations of the United States or of the State of Georgia,
- (4) Bonds, bills, notes, certificates of indebtedness or other obligations of the counties or municipalities of the State of Georgia,
- (5) Bonds of any public authority created by the laws of the State of Georgia, providing that the statute that created the authority authorized the use of the bonds for this purpose,
- (6) Industrial revenue bonds and bonds of development authorities created by the laws of the State of Georgia, and
- (7) Bonds, bills, notes, certificates of indebtedness, or other obligations of a subsidiary corporation of the United States government, which are fully guaranteed by the United States government both as to principal and interest or debt obligations issued by or securities guaranteed by the Federal Land Bank, the Federal Home Loan Bank, the Federal Intermediate Credit Bank, the Central Bank for Cooperatives, the Farm Credit Banks, the Federal Home Loan Mortgage Association, and the Federal National Mortgage Association.

Categorization of Deposits

Custodial credit risk is the risk that in the event of a bank failure, the School District's deposits may not be returned to it. The School District does not have a deposit policy for custodial credit risk. At June 30, 2021, the School District had deposits with a carrying amount of \$4,256,556.09, and a bank balance of \$5,468,350.28. The bank balances insured by Federal depository insurance were \$500,000.00 and the bank balances collateralized with securities held by the pledging financial institution's trust department or agent in the School District's name were \$4,825,064.73.

At June 30, 2021, \$143,285.55 of the School District's bank balance was exposed to custodial credit risk as follows:

Uninsured and Uncollateralized	\$	143,285.55
Uninsured with collateral held by the pledging financial institution		-
Uninsured with collateral held by the pledging financial institution's trust department or agent but not in the School District's name	_	-
Total	\$	143,285.55

NOTE 5: CAPITAL ASSETS

The following is a summary of changes in the capital assets for governmental activities during the fiscal year:

	-	Balances July 1, 2020	Increases	Decreases	Balances June 30, 2021
Governmental Activities					
Capital Assets, Not Being Depreciated:					
Land	\$	1,199,277.13 \$	- \$	- \$	1,199,277.13
Construction in Progress		2,740,710.51	<u> </u>	2,740,710.51	
Total Capital Assets	-		_		
Not Being Depreciated		3,939,987.64		2,740,710.51	1,199,277.13
Capital Assets Being Depreciated					
Buildings and Improvements		22,706,480.65	3,746,767.00	-	26,453,247.65
Equipment		2,733,304.88	365,574.00	210,869.00	2,888,009.88
Land Improvements		950,856.41	-	-	950,856.41
Less Accumulated Depreciation for:					
Buildings and Improvements		7,211,656.00	469,842.24	-	7,681,498.24
Equipment		1,977,148.25	168,384.22	210,869.00	1,934,663.47
Land Improvements		767,409.64	18,479.69	_	785,889.33
Total Capital Assets,					_
Being Depreciated, Net	_	16,434,428.05	3,455,634.85	<u> </u>	19,890,062.90
Governmental Activities	-				
Capital Assets - Net	\$	20,374,415.69 \$	3,455,634.85 \$	2,740,710.51 \$	21,089,340.03

Current year depreciation expense by function is as follows:

Instruction			\$	372,047.57
Support Services				
Pupil Services	\$	17,718.88		
General Administration		4,562.88		
School Administration		52,095.47		
Maintenance and Operation of Plant		33,393.15		
Student Transportation Services		124,298.40		
Central Support Services		19,371.70		251,440.48
Food Services	-			33,218.10
			_	_
			\$	656,706.15

NOTE 6: INTERFUND TRANSFERS

Interfund Transfers

Interfund transfers for the year ended June 30, 2021, consisted of the following:

		Transfers From					
	_	General	Capital Projec				
Transfers to	_	Fund		Fund			
Capital Projects Fund	\$	1,126,637.36	\$	-			
Debt Service Fund	_	450,000.00	_	565,145.60			
Total	\$_	1,576,637.36	\$	565,145.60			

Transfers are used to move property tax revenues collected by the general fund to capital projects fund for capital construction projects and to the debt service fund to pay bond principal and interest payments. Also, sales tax revenue collected by the capital projects fund is moved to the debt service fund to pay bond principal and interest payments.

NOTE 7: SHORT-TERM DEBT

The School District issued tax anticipation notes and obtains temporary loans in advance of property tax collections, depositing the proceeds in its capital projects fund. This short-term debt is to provide cash for the advance funding of capital projects until property tax collections are received by the School District. Article IX, Section V, Paragraph V of the Constitution of the State of Georgia limits the aggregate amount of short-term debt to 75% of the total gross income from taxes collected in the preceding year and requires all short-term debt to be repaid no later than December 31 of the calendar year in which the debt was incurred.

Short-term debt activity for the fiscal year is as follows:

		Beginning					Ending
	_	Balance		Issued	Redeemed	_	Balance
Tax Anticipation Notes	\$	585,000.00 \$	\$_	1,010,000.00	\$ 1,595,000.00	\$_	

NOTE 8: LONG-TERM LIABILITIES

The changes in long-term liabilities during the fiscal year for governmental activities were as follows:

		Governmental Activities								
	_	Balance						Balance		Due Within
	_	July 1, 2020	_	Additions		Deductions		June 30, 2021	-	One Year
General Obligation (G.O.) Bonds	\$_	980,000.00	\$_	-	\$	980,000.00	\$	-	\$	

General Obligation Debt Outstanding

The School District had no unused line of credit or outstanding notes from direct borrowings and direct placements related to governmental activities as of June 30, 2021.

NOTE 9: RISK MANAGEMENT

Insurance

Commercial Insurance

The School District is exposed to various risks of loss related to torts; theft of, damage to and destruction of assets; errors or omissions; job related illness or injuries to employees; and natural disasters. Except as described below, the School District carries commercial insurance for these risks. Settled claims resulting from these insured risks have not exceed commercial insurance coverage in any of the past three fiscal years.

Workers' Compensation

Georgia Education Workers' Compensation Trust

The School District participates in the Georgia Education Workers' Compensation Trust (the Trust), a public entity risk pool organized on December 1, 1991, to develop, implement and administer a program of workers' compensation self-insurance for its member organizations. The School District pays an annual premium to the Trust for its general workers' compensation insurance coverage. Specific excess of loss insurance coverage is provided through an agreement by the Trust with the Safety National Casualty Company to provide coverage for potential losses sustained by the Trust in excess of \$1.0 million loss per occurrence, up to the statutory limit. Employers' Liability insurance coverage is also provided with limits of \$2.0 million. The Trust covers the first \$1.0 million of each Employers Liability claim with Safety National providing additional Employers Liability limits up to a \$2.0 million per occurrence maximum. Safety National Casualty Company also provides \$2.0 million in aggregate coverage to the Trust, attaching at 107% of the loss fund and based on the Fund's annual normal premium.

Unemployment Compensation

The School District is self-insured with regard to unemployment compensation claims. The School District accounts for claims within the general fund with expenses/expenditures and liability being reported when it is probable that a loss has occurred, and the amount of that loss can be reasonably estimated. The School District had no unemployment claims in the last two fiscal years.

Surety Bond

The School District purchased surety bonds to provide additional insurance coverage as follows:

Position Covered	_	Amount			
		_			
Superintendent	\$	100,000.00			
Principals	\$	5,000.00			
Bookkeppers	\$	4,000.00			
Nutrition Managers	\$	3,000.00			
Nutrition Cashiers	\$	2,000.00			

NOTE 10: FUND BALANCE CLASSIFICATION DETAILS

The School District's financial statements include the following amounts presented in the aggregate at June 30, 2021:

Nonspendable				
Inventories	\$	34,592.62		
Prepaid Assets		260,000.00	\$	294,592.62
Restricted	·		_	
Continuation of Federal Programs	\$	390,523.25		
Capital Projects		749,973.49		1,140,496.74
Assigned	_			
School Activity Accounts				282,978.14
Unassigned				3,273,697.43
			_	
Fund Balance, June 30, 2021			\$_	4,991,764.93

When multiple categories of fund balance are available for an expenditure, the School District will start with the most restricted category and spend those funds first before moving down to the next category with available funds.

NOTE 11: BROADBAND SPECTRUM LEASE

Effective July 29, 2011 and August 15, 2012, the School District entered into lease agreements which were 10- and 11-year lease agreements with Spectrum Holdings, Inc. for the lease of excess spectrum capacity on Education Broadband Service licenses currently held by the School District. The licenses were granted to the School District by the Federal Communications Commission. The lease agreements with Spectrum Holdings, Inc. include two additional renewal terms of 10 years each that become effective automatically conditioned only upon the lessee's desire to not extend the agreement and the

FCC approval of the renewal of the agreements. Effective August 7, 2020, Spectrum Holdings, Inc. assigned all of its right, title, and interest of the leases to SoniqWave Networks LLC. The lease agreements require monthly lease payments over the term of the lease, of which \$29,167.80 was recognized during fiscal year 2021 as a general revenue on the Statement of Activities.

Note 12: SIGNIFICANT CONTINGENT LIABILITIES

Federal Grants

Amounts received or receivable principally from the Federal government are subject to audit and review by grantor agencies. This could result in requests for reimbursement to the grantor agency for any costs which are disallowed under grant terms. Any disallowances resulting from the grantor audit may become a liability of the School District. However, the School District believes that such disallowances, if any, will be immaterial to its overall financial position.

NOTE 13: OTHER POST-EMPLOYMENT BENEFITS (OPEB)

Georgia School Personnel Post-Employment Health Benefit Fund

Plan Description: Certified teachers and non-certified public school employees of the School District as defined in §20-2-875 of the Official Code of Georgia Annotated (O.C.G.A.) are provided OPEB through the School OPEB Fund - a cost-sharing multiple-employer defined benefit post-employment healthcare plan, reported as an employee trust fund and administered by a Board of Community Health (Board). Title 20 of the O.C.G.A. assigns the authority to establish and amend the benefit terms of the group health plan to the Board.

Benefits Provided: The School OPEB Fund provides healthcare benefits for retirees and their dependents due under the group health plan for public school teachers, including librarians, other certified employees of public schools, regional educational service agencies and non-certified public school employees. Retiree medical eligibility is attained when an employee retires and is immediately eligible to draw a retirement annuity from Employees' Retirement System (ERS), Georgia Judicial Retirement System (JRS), Legislative Retirement System (LRS), Teachers Retirement System (TRS) or Public School Employees Retirement System (PSERS). If elected, dependent coverage starts on the same day as retiree coverage. Medicare-eligible retirees are offered Standard and Premium Medicare Advantage plan options. Non-Medicare eligible retiree plan options include Health Reimbursement Arrangement (HRA), Health Maintenance Organization (HMO) and a High Deductible Health Plan (HDHP). The School OPEB Fund also pays for administrative expenses of the fund. By law, no other use of the assets of the School OPEB Fund is permitted.

Contributions: As established by the Board, the School OPEB Fund is substantially funded on a payas-you-go basis; that is, annual cost of providing benefits will be financed in the same year as claims occur. Contributions to the School OPEB Fund from the School District were \$373,860.00 for the year ended June 30, 2021. Active employees are not required to contribute to the School OPEB Fund.

OPEB Liabilities, OPEB Expense, and Deferred Outflows of Resources and Deferred Inflows of Resources Related to OPEB

At June 30, 2021, the School District reported a liability of \$14,960,127.00 for its proportionate share of the net OPEB liability. The net OPEB liability was measured as of June 30, 2020. The total OPEB liability used to calculate the net OPEB liability was based on an actuarial valuation as of June 30, 2019.

An expected total OPEB liability as of June 30, 2020 was determined using standard roll-forward techniques. The School District's proportion of the net OPEB liability was actuarially determined based on employer contributions during the fiscal year ended June 30, 2020. At June 30, 2020, the School District's proportion was 0.101855%, which was a decrease of 0.003342% from its proportion measured as of June 30, 2019.

For the year ended June 30, 2021, the School District recognized OPEB expense of \$525,989.00. At June 30, 2021, the School District reported deferred outflows of resources and deferred inflows of resources related to OPEB from the following sources:

	_	ОРЕВ			
	_	Deferred Outflows of Resources		Deferred Inflows of Resources	
Differences between expected and actual experience	\$	-	\$	1,633,181.00	
Changes of assumptions		2,474,073.00		1,331,130.00	
Net difference between projected and actual earnings on OPEB plan investments		38,992.00		-	
Changes in proportion and differences between School District contributions and proportionate share of contributions		95,659.00		526,252.00	
School District contributions subsequent to the measurement date	_	373,860.00	· -		
Total	\$_	2,982,584.00	\$_	3,490,563.00	

School District contributions subsequent to the measurement date are reported as deferred outflows of resources and will be recognized as a reduction of the net OPEB liability in the year ended June 30, 2022. Other amounts reported as deferred outflows of resources and deferred inflows of resources related to OPEB will be recognized in OPEB expense as follows:

Year Ended June 30:	OPEB		
2022	\$	(365,599.00)	
2023	\$	(366,645.00)	
2024	\$	(294,395.00)	
2025	\$	(70,660.00)	
2026	\$	149,230.00	
Thereafter	\$	66,230.00	

Actuarial assumptions: The total OPEB liability as of June 30, 2020 was determined by an actuarial valuation as of June 30, 2019 using the following actuarial assumptions and other inputs, applied to all periods included in the measurement and rolled forward to the measurement date of June 30, 2020:

OPEB:

Inflation	2.50%
Salary increases	3.00% - 8.75%, including inflation
Long-term expected rate of return	7.30%, compounded annually, net of investment expense, and including inflation
Healthcare cost trend rate	
Pre-Medicare Eligible	7.00%
Medicare Eligible	5.25%
Ultimate trend rate	
Pre-Medicare Eligible	4.50%
Medicare Eligible	4.50%
Year of Ultimate trend rate	
Pre-Medicare Eligible	2029
Medicare Eligible	2023

Mortality rates were based on the RP-2000 Combined Mortality Table for Males or Females, as appropriate, with adjustments for mortality improvements based on Scale BB as follows:

• For TRS members: The Pub-2010 Teachers Headcount Weighted Below Median Healthy Retiree Mortality Table projected generationally with MP-2019 projection scale (set forward one year and adjusted 106%) is used for death prior to retirement and for service retirements and

beneficiaries. The Pub-2010 Teachers Mortality Table for Disabled Retirees projected generationally with MP-2019 Projection scale (set forward one year and adjusted 106%) is used for disability retirements. For both, rates of improvement were reduced by 20% for all years prior to the ultimate rate.

• For PSERS members: The RP-2000 Blue-Collar Mortality Table projected to 2025 with projection scale BB (set forward 3 years for males and 2 years for females) is used for the period after service retirement and for beneficiaries of deceased members. The RP-2000 Disabled Mortality Table projected to 2025 with projection scale BB (set forward 5 years for both males and females) is used for the period after disability retirement. Rates of mortality in active service were based on the RP-2000 Employee Mortality Table projected to 2025 with projection scale BB. There is a margin for future morality improvement in the tables used by the plan.

The actuarial assumptions used in the June 30, 2019 valuation were based on the results of an actuarial experience study for the pension systems, which covered the five-year period ending June 30, 2018, with the exception of the assumed annual rate of inflation which changed from 2.75% to 2.50%, effective with the June 30, 2018 valuation.

The remaining actuarial assumptions (e.g., initial per capita costs, health care cost trends, rate of plan participation, rates of plan election, etc.) used in the June 30, 2019 valuation were based on a review of recent plan experience done concurrently with the June 30, 2019 valuation.

Projection of benefits for financial reporting purposes are based on the substantive plan (the plan as understood by the employer and plan members) and include the types of benefits provided at the time of each valuation and the historical pattern of sharing of benefit costs between the employer and plan members to that point. The actuarial methods and assumptions used include techniques that are designed to reduce the effects of short-term volatility in actuarial accrued liabilities and the actuarial value of assets, consistent with the long-term perspective of the calculation.

The long-term expected rate of return on OPEB plan investments was determined using a log-normal distribution analysis in which best-estimate ranges of expected future real rates of return (expected nominal returns, net of investment expense and the assumed rate of inflation) are developed for each major asset class. These ranges are combined to produce the long-term expected rate of return by weighting the expected future real rates of return by the target asset allocation percentage and by adding expected inflation. The target allocation and best estimates of arithmetic real rates of return for each major asset class are summarized in the following table:

Asset class	Target allocation	Long-Term Expected Real Rate of Return*
Fixed income	30.00%	0.50%
Equities	70.00%	9.20%
Total	100.00%	

*Net of Inflation

Discount Rate: In order to measure the total OPEB liability for the School OPEB, a single equivalent interest rate of 2.22% was used as the discount rate, as compared with last year's rate of 3.58%. This is comprised mainly of the yield or index rate for 20 year tax-exempt general obligation bonds with an average rating of AA or higher (2.21% per the Municipal Bond Index Rate). The projection of cash flows used to determine the discount rate assumed that contributions from members and from the employer will be made at the current level as averaged over the last five years, adjusted for annual projected changes in headcount. Projected future benefit payments for all current plan members were projected through 2118.

Sensitivity of the School District's proportionate share of the net OPEB liability to changes in the discount rate: The following presents the collective net OPEB liability of the participating employers calculated using the discount rate of 2.22%, as well as what the School District's proportionate share of the net OPEB liability would be if it were calculated using a discount rate that is 1-percentage-point lower (1.22%) or 1-percentage-point higher (3.22%) than the current discount rate:

		1% Decrease		Current Discount		1% Increase
	_	(1.22%)	_	Rate (2.22%)		(3.22%)
School District's proportionate						
share of the Net OPEB liability	\$	17,575,682.00	\$	14,960,127.00	\$	12,868,415.00

Sensitivity of the School District's proportionate share of the net OPEB liability to changes in the healthcare cost trend rates: The following presents the collective net OPEB liability of the participating employers, as well as what the collective net OPEB liability would be if it were calculated using healthcare cost trend rates that are 1-percentage-point lower or 1-percentage-point higher than the current healthcare cost trend rates:

		Current Healthcare								
	1% Decrease Cost Tren				1% Increase					
School District's proportionate										
share of the Net OPEB liability	\$	12,455,810.00	\$	14,960,127.00 \$	18,202,491.00					

OPEB plan fiduciary net position: Detailed information about the OPEB plan's fiduciary net position is available in the Annual Comprehensive Financial Report, which is publicly available at https://sao.georgia.gov/statewide-reporting/acfr.

NOTE 14: RETIREMENT PLANS

The School District participates in various retirement plans administered by the State of Georgia, as further explained below.

Teachers Retirement System of Georgia (TRS)

Plan Description: All teachers of the School District as defined in O.C.G.A §47-3-60 and certain other support personnel as defined by O.C.G.A. §47-3-63 are provided a pension through the Teachers Retirement System of Georgia (TRS). TRS, a cost-sharing multiple-employer defined benefit pension plan, is administered by the TRS Board of Trustees (TRS Board). Title 47 of the O.C.G.A. assigns the

authority to establish and amend the benefit provisions to the State Legislature. The Teachers Retirement System of Georgia issues a publicly available separate financial report that can be obtained at www.trsga.com/publications.

Benefits Provided: TRS provides service retirement, disability retirement, and death benefits. Normal retirement benefits are determined as 2% of the average of the employee's two highest paid consecutive years of service, multiplied by the number of years of creditable service up to 40 years. An employee is eligible for normal service retirement after 30 years of creditable service, regardless of age, or after 10 years of service and attainment of age 60. Ten years of service is required for disability and death benefits eligibility. Disability benefits are based on the employee's creditable service and compensation up to the time of disability. Death benefits equal the amount that would be payable to the employee's beneficiary had the employee retired on the date of death. Death benefits are based on the employee's creditable service and compensation up to the date of death.

Contributions: Per Title 47 of the O.C.G.A., contribution requirements of active employees and participating employers, as actuarially determined, are established and may be amended by the TRS Board. Pursuant to O.C.G.A. §47-3-63, the employer contributions for certain full-time public school support personnel are funded on behalf of the employer by the State of Georgia. Contributions are expected to finance the costs of benefits earned by employees during the year, with an additional amount to finance any unfunded accrued liability. Employees were required to contribute 6.00% of their annual pay during fiscal year 2021. The School District's contractually required contribution rate for the year ended June 30, 2021 was 19.06% of annual School District payroll, of which 18.88% of payroll was required from the School District and 0.18% of payroll was required from the State. For the current fiscal year, employer contributions to the pension plan were \$1,813,872.00 and \$18,039.16 from the School District and the State, respectively.

Public School Employees Retirement System (PSERS)

Plan Description: PSERS is a cost-sharing multiple-employer defined benefit pension plan established by the Georgia General Assembly in 1969 for the purpose of providing retirement allowances for public school employees who are not eligible for membership in the Teachers Retirement System of Georgia. The ERS Board of Trustees, plus two additional trustees, administers PSERS. Title 47 of the O.C.G.A. assigns the authority to establish and amend the benefit provisions to the State Legislature. PSERS issues a publicly available financial report that can be obtained at www.ers.ga.gov/financials.

Benefits Provided: A member may retire and elect to receive normal monthly retirement benefits after completion of ten years of creditable service and attainment of age 65. A member may choose to receive reduced benefits after age 60 and upon completion of ten years of service.

Upon retirement, the member will receive a monthly benefit of \$15.50, multiplied by the number of years of creditable service. Death and disability benefits are also available through PSERS. Additionally, PSERS may make periodic cost-of-living adjustments to the monthly benefits. Upon termination of employment, member contributions with accumulated interest are refundable upon request by the member. However, if an otherwise vested member terminates and withdraws his/her member contribution, the member forfeits all rights to retirement benefits.

Contributions: The general assembly makes an annual appropriation to cover the employer contribution to PSERS on behalf of local school employees (bus drivers, cafeteria workers, and maintenance staff). The annual employer contribution required by statute is actuarially determined and

paid directly to PSERS by the State Treasurer in accordance with O.C.G.A. §47-4-29(a) and 60(b). Contributions are expected to finance the costs of benefits earned by employees during the year, with an additional amount to finance any unfunded accrued liability.

Individuals who became members prior to July 1, 2012 contribute \$4 per month for nine months each fiscal year. Individuals who became members on or after July 1, 2012 contribute \$10 per month for nine months each fiscal year. The State of Georgia, although not the employer of PSERS members, is required by statute to make employer contributions actuarially determined and approved and certified by the PSERS Board of Trustees. The current fiscal year contribution was \$25,110.00.

Pension Liabilities, Pension Expense, and Deferred Outflows of Resources and Deferred Inflows of Resources Related to Pensions

At June 30, 2021, the School District reported a liability of \$18,327,329.00 for its proportionate share of the net pension liability for TRS.

The TRS net pension liability reflected a reduction for support provided to the School District by the State of Georgia for certain public school support personnel. The amount recognized by the School District as its proportionate share of the net pension liability, the related State of Georgia support, and the total portion of the net pension liability that was associated with the School District were as follows:

School District's proportionate share of the net pension liability	\$	18,327,329.00
State of Georgia's proportionate share of the net pension liability		
associated with the School District	_	239,090.00
Total	\$_	18,566,419.00

The net pension liability for TRS was measured as of June 30, 2020. The total pension liability used to calculate the net pension liability was based on an actuarial valuation as of June 30, 2019. An expected total pension liability as of June 30, 2020 was determined using standard roll-forward techniques. The School District's proportion of the net pension liability was based on contributions to TRS during the fiscal year ended June 30, 2020.

At June 30, 2020, the School District's TRS proportion was 0.075658%, which was a decrease of 0.002439% from its proportion measured as of June 30, 2019.

At June 30, 2021, the School District did not have a PSERS liability for a proportionate share of the net pension liability because of a Special Funding Situation with the State of Georgia, which is responsible for the net pension liability of the plan. The amount of the State's proportionate share of the net pension liability associated with the School District is \$167,656.00.

The PSERS net pension liability was measured as of June 30, 2020. The total pension liability used to calculate the net pension liability was based on an actuarial valuation as of June 30, 2019. An expected total pension liability as of June 30, 2020 was determined using standard roll-forward techniques. The State's proportion of the net pension liability associated with the School District was based on actuarially determined contributions paid by the State during the fiscal year ended June 30, 2020.

For the year ended June 30, 2021, the School District recognized pension expense of \$2,815,370.40 for TRS and \$33,738.00 for PSERS and revenue of \$73,777.00 for TRS and \$33,738.00 for PSERS. The revenue is support provided by the State of Georgia. For TRS the State of Georgia support is provided only for certain support personnel.

At June 30, 2021, the School District reported deferred outflows of resources and deferred inflows of resources related to pensions from the following sources:

		TRS				
	Deferred			Deferred		
		Outflows of		Inflows of		
		Resources		Resources		
Differences between expected and actual						
experience	\$	798,161.00	\$	-		
Changes of assumptions		1,887,736.00		-		
Net difference between projected and actual						
earnings on pension plan investments		441,417.00		-		
Cl						
Changes in proportion and differences						
between School District contributions and						
proportionate share of contributions		60,425.00		528,490.00		
School District contributions subsequent to the						
measurement date		1,813,872.00				
Tatal	đ	5 004 C44 00	đ	F20 400 00		
Total	\$	5,001,611.00	\$	528,490.00		

The School District contributions subsequent to the measurement date for TRS are reported as deferred outflows of resources and will be recognized as a reduction of the net pension liability in the year ended June 30, 2022. Other amounts reported as deferred outflows of resources and deferred inflows of resources related to pensions will be recognized in pension expense as follows:

Year Ended June 30:	_	TRS
2022	\$	427,418.00
2023	\$	936,292.00
2024	\$	942,335.00
2025	\$	353,204.00

Actuarial assumptions: The total pension liability as of June 30, 2020 was determined by an actuarial valuation as of June 30, 2019, using the following actuarial assumptions, applied to all periods included in the measurement:

Teachers Retirement System:

Inflation 2.50%

Salary increases 3.00% - 8.75%, average, including inflation

Investment rate of return 7.25%, net of pension plan investment expense,

including inflation

Post-retirement benefit increases 1.50% semi-annually

Post-retirement mortality rates for service retirements and beneficiaries were based on the Pub-2010 Teachers Headcount Weighted Below Median Healthy Retiree mortality table (ages set forward one year and adjusted 106%) with the MP-2019 Projection scale applied generationally. The rates of improvement were reduced by 20% for all years prior to the ultimate rate. Post-retirement mortality rates for disability retirements were based on the Pub-2010 Teachers Mortality Table for Disabled Retirees (ages set forward one year and adjusted 106%) with the MP-2019 Projection scale applied generationally. The rates of improvement were reduced by 20% for all years prior to the ultimate rate. The Pub-2010 Teachers Headcount Weighted Below Median Employee mortality table with ages set forward one year and adjusted 106% as used for death prior to retirement. Future improvement in mortality rates was assumed using the MP-2019 projection scale generationally. These rates of improvement were reduced by 20% for all years prior to the ultimate rate.

The actuarial assumptions used in the June 30, 2019 valuation were based on the results of an actuarial experience study for the period July 1, 2013 – June 30, 2018.

Public School Employees Retirement System:

Inflation 2.75%
Salary increases N/A

Investment rate of return 7.30%, net of pension plan investment expense,

including inflation

Post-retirement benefit increases 1.50% semi-annually

Post-retirement mortality rates were based on the RP-2000 Blue-Collar Mortality Table projected to 2025 with projection scale BB (set forward 3 years for males and 2 years for females) for the period after service retirements and for dependent beneficiaries. The RP-2000 Disabled Mortality projected to 2025 with projection scale BB (set forward 5 years for both males and females) was used for death after disability retirement. There is a margin for future mortality improvement in the tables used by the System. Based on the results of the most recent experience study adopted by the Board on December 17, 2015, the numbers of expected future deaths are 9-11% less than the actual number of deaths that occurred during the study period for healthy retirees and 9-11% less than expected under the selected table for disabled retirees. Rates of mortality in active service were based on the RP-2000 Employee Mortality Table projected to 2025 with projection scale BB.

The actuarial assumptions used in the June 30, 2019 valuation were based on the results of an actuarial experience study for the period July 1, 2009 – June 30, 2014, with the exception of the assumed investment rate of return.

The long-term expected rate of return on TRS and PSERS pension plan investments was determined using a log-normal distribution analysis in which best-estimate ranges of expected future real rates of return (expected returns, net of pension plan investment expense and inflation) are developed for each major asset class. These ranges are combined to produce the long-term expected rate of return by weighting the expected future real rates of return by the target asset allocation percentage and by adding expected inflation. The target asset allocation and best estimates of arithmetic real rates of return for each major asset class are summarized in the following table:

	TRS	PSERS	Long-term	
	Target	Target	expected real	
Asset Class	allocation	allocation	rate of return*	
Fixed income	30.00%	30.00%	(0.10)%	
Domestic large stocks	51.00%	46.20%	8.90%	
Domestic small stocks	1.50%	1.30%	13.20%	
International developed market stocks	12.40%	12.40%	8.90%	
Internantional emerging market stocks	5.10%	5.10%	10.90%	
Alternative		5.00%	12.00%	
Total	100.00%	100.00%		

^{*} Rates shown are net of the 2.75% assumed rate of inflation with the exception of TRS, which assumed a rate of 2.50% rate of inflation.

Discount Rate: The discount rate used to measure the total TRS pension liability was 7.25%. The discount rate used to measure the total PSERS pension liability was 7.30%. The projection of cash flows used to determine the discount rate assumed that plan member contributions will be made at the current contribution rate and that employer and nonemployer contributions will be made at rates equal to the difference between actuarially determined contribution rates and the member rate. Based on those assumptions, the TRS and PSERS pension plans' fiduciary net position were projected to be available to make all projected future benefit payments of current plan members. Therefore, the long-term expected rate of return on pension plan investments was applied to all periods of projected benefit payments to determine the total pension liability.

Sensitivity of the School District's proportionate share of the net pension liability to changes in the discount rate: The following presents the School District's proportionate share of the net pension liability calculated using the discount rate of 7.25%, as well as what the School District's proportionate share of the net pension liability would be if it were calculated using a discount rate that is 1-percentage-point lower (6.25%) or 1-percentage-point higher (8.25%) than the current rate:

Teachers Retirement System:	1% Decrease (6.25%)	Current Discount Rate (7.25%)	1% Increase (8.25%)		
School District's proportionate share of the		s. 1.			
net pension liability \$	29,062,769.00	\$ 18,327,329.00	\$ 9,527,346.00		

Pension plan fiduciary net position: Detailed information about the pension plan's fiduciary net position is available in the separately issued TRS and PSERS financial report which is publicly available at www.trsga.com/publications and http://www.ers.ga.gov/financials.

NOTE 15: RESTATEMENT OF PRIOR YEAR NET POSITION AND FUND BALANCE

For fiscal year 2021, the School District made prior period adjustments due to the adoption of GASB Statement No, 84, as described in "New Accounting Pronouncements," which requires the restatement of the June 30, 2020 net position in governmental activities and fund balance in the general fund and fiduciary funds. These changes are in accordance with generally accepted accounting principles.

Net Position, July 1, 2020 as previously reported	\$	(5,766,229.76)
Prior Period Adjustment - Implementation of GASB No. 84: School Activity Account Reclassification	_	73,789.17
Net Position, July 1, 2020, as restated	\$_	(5,692,440.59)
Fund Balance (General Fund), July 1, 2020, as previously reported	\$	3,213,571.74
Prior Period Adjustment - Implementation of GASB No. 84: School Activity Account Reclassification	_	73,789.17
Fund Balance (General Fund), July 1, 2020, as restated	\$_	3,287,360.91

Funds Held for Others of \$73,789.17, previously presented in Fiduciary Funds, was reclassified to Net Position and Fund Balance (General Fund).



LANIER COUNTY BOARD OF EDUCATION REQUIRED SUPPLEMENTARY INFORMATION SCHEDULE OF PROPORTIONATE SHARE OF THE NET PENSION LIABILITY TEACHERS RETIREMENT SYSTEM OF GEORGIA

										Plan fiduciary
	School		Stat	te of Georgia's					School District's	net position
	District's		р	roportionate					proportionate	as a
For the	proportion		sha	are of the NPL					share of the NPL	percentage
Year	of the	School District's	as	sociated with					as a percentage	of the total
Ended	Net Pension	proportionate	proportionate the School				Sc	hool District's	of its covered	pension
June 30	Liability (NPL)	share of the NPL	are of the NPL Distr		Total			vered payroll	payroll	liability
2021	0.075658%	\$ 18,327,329.00	\$	239,090.00	\$	18,566,419.00	\$	9,888,112.93	185.35%	77.01%
2020	0.078097%	\$ 16,792,967.00	\$	221,693.00	\$	17,014,660.00	\$	9,657,911.18	173.88%	78.56%
2019	0.078119%	\$ 14,500,560.00	\$	193,046.00	\$	14,693,606.00	\$	9,444,838.90	153.53%	80.27%
2018	0.077289%	\$ 14,364,399.00	\$	88,094.00	\$	14,452,493.00	\$	8,928,966.37	160.87%	79.33%
2017	0.081000%	\$ 16,711,203.00	\$	-	\$	16,711,203.00	\$	8,891,828.15	187.94%	76.06%
2016	0.085361%	\$ 12,995,365.00	\$	-	\$	12,995,365.00	\$	9,010,349.20	144.23%	81.44%
2015	0.086077%	\$ 10,874,694.00	\$	-	\$	10,874,694.00	\$	8,781,604.24	123.83%	84.03%

LANIER COUNTY BOARD OF EDUCATION REQUIRED SUPPLEMENTARY INFORMATION SCHEDULE OF CONTRIBUTIONS TEACHERS RETIREMENT SYSTEM OF GEORGIA

	Contribution as a								
For the Year	Cont	ractually required	to	the contractually	Contri	bution deficiency	Sc	chool District's	percentage of
Ended June 30		contribution	requ	uired contribution	(excess)		covered payroll		covered payroll
2021	\$	1,813,872.00	\$	1,813,872.00	\$	-	\$	9,604,892.92	18.88%
2020	\$	2,063,452.62	\$	2,063,452.62	\$	-	\$	9,888,112.93	20.87%
2019	\$	1,992,198.43	\$	1,992,198.43	\$	-	\$	9,657,911.18	20.63%
2018	\$	1,566,854.00	\$	1,566,854.00	\$	-	\$	9,444,838.90	16.59%
2017	\$	1,266,399.00	\$	1,266,399.00	\$	-	\$	8,928,966.37	14.18%
2016	\$	1,268,863.94	\$	1,268,863.94	\$	-	\$	8,891,828.15	14.27%
2015	\$	1,184,860.93	\$	1,184,860.93	\$	-	\$	9,010,349.20	13.15%

LANIER COUNTY BOARD OF EDUCATION REQUIRED SUPPLEMENTARY INFORMATION SCHEDULE OF PROPORTIONATE SHARE OF THE NET PENSION LIABILITY PUBLIC SCHOOL EMPLOYEES RETIREMENT SYSTEM OF GEORGIA

	School									School District's	Plan fiduciary
	District's			Stat	e of Georgia's					proportionate	net position as
For the	proportion of			pı	oportionate					share of the NPL	a percentage
Year	the Net	Schoo	ol District's	sha	re of the NPL					as a percentage	of the total
Ended	Pension	prop	ortionate	ass	associated with			Scł	nool District's	of its covered	pension
June 30	Liability (NPL)	share	of the NPL	the	School District	Total covered payroll payroll		Total covered payroll		payroll	liability
2021	0.00%	\$	-	\$	167,656.00	\$	167,656.00	\$	318,810.15	N/A	84.45%
2020	0.00%	\$	-	\$	167,020.00	\$	167,020.00	\$	320,317.34	N/A	85.02%
2019	0.00%	\$	-	\$	131,113.00	\$	131,113.00	\$	307,414.03	N/A	85.26%
2018	0.00%	\$	-	\$	147,035.00	\$	147,035.00	\$	334,920.33	N/A	85.69%
2017	0.00%	\$	-	\$	178,428.00	\$	178,428.00	\$	282,307.57	N/A	81.00%
2016	0.00%	\$	-	\$	110,965.00	\$	110,965.00	\$	273,965.88	N/A	87.00%
2015	0.00%	\$	-	\$	98,846.00	\$	98,846.00	\$	253,172.53	N/A	88.29%

LANIER COUNTY BOARD OF EDUCATION REQUIRED SUPPLEMENTARY INFORMATION SCHEDULE OF PROPORTIONATE SHARE OF THE NET OPEB LIABILITY SCHOOL OPEB FUND

								School District's	
			St	ate of				proportionate	
			Ge	eorgia's				share of the	Plan fiduciary
	School proportionate						NOL as a	net position	
For the	District's		shai	re of the				percentage of	as a
Year	proportion of	School District's	NOL a	associated		S	chool District's	its covered-	percentage
Ended	the Net OPEB	proportionate	with t	he School			covered-	employee	of the total
June 30	Liability (NOL)	share of the NOL	District		Total	en	nployee payroll	payroll	OPEB liability
2021	0.101855%	\$ 14,960,127.00	\$	-	\$ 14,960,127.00	\$	8,392,067.68	178.27%	3.99%
2020	0.105197%	\$ 12,909,929.00	\$	-	\$ 12,909,929.00	\$	8,080,443.72	159.77%	4.63%
2019	0.106227%	\$ 13,501,126.00	\$	-	\$ 13,501,126.00	\$	8,039,138.97	167.94%	2.93%
2018	0.105796%	\$ 14,864,296.00	\$	-	\$ 14,864,296.00	\$	7,642,002.71	194.51%	1.61%

LANIER COUNTY BOARD OF EDUCATION REQUIRED SUPPLEMENTARY INFORMATION SCHEDULE OF CONTRIBUTIONS SCHOOL OPEB FUND

								Contribution as a	
		Contrib	outions in relation to			School District's		percentage of	
Contra	ctually required	the co	ntractually required	Contribu	tion deficiency	cov	ered-employee	covered-employee	
Ended June 30 contribution		contribution		(excess)		payroll		payroll	
\$	373,860.00	\$	373,860.00	\$	-	\$	8,568,849.18	4.36%	
\$	344,448.00	\$	344,448.00	\$	-	\$	8,392,067.68	4.10%	
\$	566,562.00	\$	566,562.00	\$	-	\$	8,080,443.72	7.01%	
\$	550,563.00	\$	550,563.00	\$	-	\$	8 039 138.97	6.85%	
		\$ 373,860.00 \$ 344,448.00 \$ 566,562.00	Contractually required the co contribution \$ 373,860.00 \$ \$ 344,448.00 \$ \$ 566,562.00 \$	contribution contribution \$ 373,860.00 \$ 373,860.00 \$ 344,448.00 \$ 344,448.00 \$ 566,562.00 \$ 566,562.00	Contractually required contribution the contractually required contribution Contribution Contribution Contribution (6 \$ 373,860.00 \$ 373,860.00 \$ 373,860.00 \$ 344,448.00 \$ 344,448.00 \$ 566,562.00 </td <td>Contractually required contribution the contractually required contribution Contribution deficiency (excess) \$ 373,860.00 \$ 373,860.00 \$ - \$ 344,448.00 \$ 344,448.00 \$ - \$ 566,562.00 \$ 566,562.00 \$ -</td> <td>Contractually required contribution the contractually required contribution Contribution deficiency (excess) coverage \$ 373,860.00 \$ 373,860.00 \$ - \$ \$ 344,448.00 \$ - \$ \$ 566,562.00 \$ - \$ \$ \$ \$ \$ \$ \$ \$ \$ \$ \$ \$ \$ \$ \$ \$ \$ \$ \$</td> <td>Contractually required contribution the contractually required contribution Contribution deficiency (excess) covered-employee payroll \$ 373,860.00 \$ 373,860.00 \$ - \$ 8,568,849.18 \$ 344,448.00 \$ 344,448.00 \$ - \$ 8,392,067.68 \$ 566,562.00 \$ 566,562.00 \$ - \$ 8,080,443.72</td>	Contractually required contribution the contractually required contribution Contribution deficiency (excess) \$ 373,860.00 \$ 373,860.00 \$ - \$ 344,448.00 \$ 344,448.00 \$ - \$ 566,562.00 \$ 566,562.00 \$ -	Contractually required contribution the contractually required contribution Contribution deficiency (excess) coverage \$ 373,860.00 \$ 373,860.00 \$ - \$ \$ 344,448.00 \$ - \$ \$ 566,562.00 \$ - \$ \$ \$ \$ \$ \$ \$ \$ \$ \$ \$ \$ \$ \$ \$ \$ \$ \$ \$	Contractually required contribution the contractually required contribution Contribution deficiency (excess) covered-employee payroll \$ 373,860.00 \$ 373,860.00 \$ - \$ 8,568,849.18 \$ 344,448.00 \$ 344,448.00 \$ - \$ 8,392,067.68 \$ 566,562.00 \$ 566,562.00 \$ - \$ 8,080,443.72	

LANIER COUNTY BOARD OF EDUCATION NOTES TO THE REQUIRED SUPPLEMENTARY INFORMATION FOR THE YEAR ENDED JUNE 30, 2021

Teachers Retirement System

Changes of assumptions: In 2010 and later, the expectation of retired life mortality was changed to the RP-2000 Mortality Tables rather than the 1994 Group Annuity Mortality Table, which was used prior to 2010. In 2010, rates of withdrawal, retirement, disability and mortality were adjusted to more closely reflect actual experience. In 2010, assumed rates of salary increase were adjusted to more closely reflect actual and anticipated experience.

On November 18, 2015, the Board adopted recommended changes to the economic and demographic assumptions utilized by the System. Primary among the changes were the updates to rates of mortality, retirement, disability, withdrawal and salary increases. The expectation of retired life mortality was changed to RP-2000 White Collar Mortality Table with future mortality improvement projected to 2025 with the Society of Actuaries' projection scale BB (set forward one year for males).

On May 15, 2019, the Board adopted recommended changes from the smoothed valuation interest rate methodology that has been in effect since June 30, 2009, to a constant interest rate method. In conjunction with the methodology, the long-term assumed rate of return in assets (discount rate) has been changed from 7.50% to 7.25%, and the assumed annual rate of inflation has been reduced from 2.75% to 2.50%.

In 2019 and later, the expectation of retired life mortality was changed to the Pub-2010 Teacher Headcount Weighted Below Median Healthy Retiree mortality table from the RP-2000 Mortality Tables. In 2019, rates of withdrawal, retirement, disability and mortality were adjusted to more closely reflect actual experience.

Public School Employees Retirement System

Changes of benefit terms: The member contribution rate was increased from \$4.00 to \$10.00 per month for members joining the System on or after July 1, 2012. The monthly benefit accrual rate was increased from \$14.75 to \$15.00 per year of credible service effective July 1, 2017. The monthly benefit accrual was increased from \$15.00 to \$15.25 per year of credible service effective July 1, 2018. The monthly benefit accrual was increased from \$15.25 to \$15.50 per year of credible service effective July 1, 2019. A 2% cost-of-living adjustment (COLA) was granted to certain retirees and beneficiaries effective July 2016, another July 2017, and another July 2018. Two 1.5% COLAs were granted to certain retirees and beneficiaries effective July 2019 and January 2020.

Changes of assumptions: In 2010 and later, the expectation of retired life mortality was changed to the RP-2000 Mortality Tables rather than the 1994 Group Annuity Mortality Table, which was used prior to 2010. In 2010, rates of withdrawal, retirement, disability and mortality were adjusted to more closely reflect actual experience.

On December 17, 2015, the Board adopted recommended changes to the economic and demographic assumptions utilized by the System. Primary among the changes were the updates to rates of mortality, retirement and withdrawal. The expectation of retired life mortality was changed to the RP-2000 Blue Collar Mortality Table projected to 2025 with projection scale BB (set forward 3 years for males and 2 years for females).

On March 15, 2018, the Board adopted a new funding policy. Because of this new funding policy, the assumed investment rate of return was reduced from 7.50% to 7.40% for June 30, 2017 actuarial valuation. In addition, based on the Board's new funding policy, the assumed investment rate of return was further reduced by 0.10% from 7.40% to 7.30% as of the June 30, 2018 measurement date. The assumed investment rate of return remained at 7.30% for the June 30, 2019 valuation.

LANIER COUNTY BOARD OF EDUCATION NOTES TO THE REQUIRED SUPPLEMENTARY INFORMATION FOR THE YEAR ENDED JUNE 30, 2021

School OPEB Fund

Changes of benefit terms: There have been no changes in benefit terms.

Changes in assumptions: The June 30, 2017 actuarial valuation was revised, for various factors, including the methodology used to determine how employees and retirees were assigned to each of the OPEB Funds and anticipated participation percentages. Current and former employees of State organizations (including technical colleges, community service boards and public health departments) are now assigned to State OPEB fund based on their last employer payroll location; irrespective of retirement affiliation.

The June 30, 2019 decremental valuation were changed to reflect the Teachers Retirement Systems experience study.

The discount rate was updated from 3.07% as of June 30, 2016 to 3.58% as of June 30, 2017 to 3.87% as of June 30, 2018, to 3.58% as of June 30, 2019, and to 2.22% as of June 30, 2020.

LANIER COUNTY BOARD OF EDUCATION GENERAL FUND

SCHEDULE OF REVENUES, EXPENDITURES, AND CHANGES IN FUND BALANCES BUDGET AND ACTUAL YEAR ENDED JUNE 30, 2021

NONAPPROPRIATED BUDGETS ACTUAL VARIANCE OVER/UNDER ORIGINAL (1) FINAL (1) **AMOUNTS REVENUES Property Taxes** 2,890,000.00 \$ 2,890,000.00 \$ 3,721,049.77 \$ 831,049.77 Sales Taxes 90,301.45 90,301.45 State Funds 13,576,966.00 14,571,264.00 14,658,868.72 87,604.72 Federal Funds 3,724,018.07 2,062,193.58 3,164,758.00 559,260.07 Charges for Services 34,000.00 34,000.00 77,361.54 43,361.54 Investment Earnings 22,900.00 22,900.00 12,752.40 (10,147.60) Miscellaneous 90,432.00 90,432.00 475,463.85 385,031.85 18,676,491.58 20,773,354.00 22,759,815.80 1,986,461.80 Total Revenues **EXPENDITURES** Current Instruction 11,683,205.81 11,892,467.16 11,699,474.22 192,992.94 Support Services **Pupil Services** 1,044,006.09 1,128,932.09 1,086,312.92 42,619.17 Improvement of Instructional Services 744,018.59 822,501.99 632,771.39 189,730.60 **Educational Media Services** 267,390.05 267,390.05 262,201.19 5,188.86 General Administration 422,598.36 422,598.36 467,496.45 (44,898.09)School Administration 1,184,770.18 1,184,770.18 1,239,769.00 (54,998.82)**Business Administration** 226,656.49 226,656.49 204,340.21 22,316.28 Maintenance and Operation of Plant 1,189,187.80 1,720,119.80 2,173,530.23 (453,410.43) Student Transportation Services 824,852.20 831,521.20 1,086,037.68 (254,516.48) 17,000.00 17,000.00 10,882.01 Central Support Services 6,117.99 Other Support Services 104,072.00 116,365.00 142,004.32 (25,639.32) 3,000.00 **Enterprise Operations** 3,000.00 5,256.57 (2,256.57)1,035,524.00 1,035,524.00 1,218,671.72 Food Services Operation (183,147.72) **Total Expenditures** 18,746,281.57 19,668,846.32 20,228,747.91 (559,901.59) Excess of Revenues over (under) Expenditures (69,789.99)1,104,507.68 2,531,067.89 1,426,560.21 OTHER FINANCING SOURCES(USES) Operating Transfers From Other Funds 207,713.00 232,385.00 (232,385.00)Operating Transfers To Other Funds (682,385.00) (894,252.36) (657,713.00) (1,576,637.36) Total Other Financing Sources (Uses) (450,000.00) (450,000.00) (1,576,637.36) (1,126,637.36) Net Change in Fund Balances (519,789.99) 654,507.68 954,430.53 299,922.85 Fund Balances - Beginning (Restated) 2,943,571.74 2,943,571.74 3,287,360.91 343,789.17 Adjustments 1,759.85 (7,340.90)7,340.90

Notes to the Schedule of Revenues, Expenditures and Changes in Fund Balances Budget and Actual

2,425,541.60 \$

3,590,738.52 \$

4,241,791.44 \$

The accompanying schedule of revenues, expenditures and changes in fund balances budget and actual is presented on the modified accrual basis of accounting which is the basis of accounting used in the presentation of the fund financial statements.

Fund Balances - Ending

651,052.92

⁽¹⁾ Original and Final Budget amounts do not include the budgeted revenues or expenditures of the various principal accounts.

The actual revenues and expenditures of the various principal accounts are \$288,691.24 and \$257,292.49, respectively.

LANIER COUNTY BOARD OF EDUCATION SCHEDULE OF EXPENDITURES OF FEDERAL AWARDS YEAR ENDED JUNE 30, 2021

FUNDING AGENCY	ASSISTANCE LISTING	PASS- THROUGH ENTITY ID	EXPENDITURES
PROGRAM/GRANT	NUMBER	NUMBER	IN PERIOD
Agriculture, U. S. Department of			
Child Nutrition Cluster			
Pass-Through From Georgia Department of Education			
Food Services			
School Breakfast Program	10.553	215GA324N1199 \$	358,288.62
National School Lunch Program	10.555	215GA324N1199	792,533.18
Total U.S. Department of Agriculture			1,150,821.80
Education, U. S. Department of			
Direct	84.041B		18,767.00
Impact Aid	04.U41B		10,767.00
Education Stabilization Fund			
Pass-Through From Georgia Department of Education			
COVID-19 - Elementary and Secondary School Emergency Relief Fund	84.425D	S425D200012	818,921.00
COVID-19 - American Rescue Plan Elementary and Secondary School			
Emergency Relief Fund	84.425U	S425U210012	73,737.53
Total Education Stabilization Fund			892,658.53
Special Education Cluster			
Pass-Through From Georgia Department of Education			
Special Education	04.0274	110274400072	F4 407.00
Grants to States	84.027A 84.027A	H027A190073	51,407.00
Grants to States		H027A200073	296,555.47
Preschool Grants Total Special Education Cluster	84.173A	H173A200081	13,093.00 361,055.47
Total Special Education Cluster			301,033.47
Other Programs			
Pass-Through From Georgia Department of Education			
Career and Technical Education - Basic Grants to States	84.048A	V048A200010	34,288.00
Comprehensive Literacy Development	84.371C	S371C190016-19A	363,977.79
Migrant Education - State Grant Program	84.011	S011A190011	17,649.00
Migrant Education - State Grant Program	84.011	S011A200011	29,428.17
Student Support and Academic Enrichment Program	84.424A	S424A200011	60,784.84
Supporting Effective Instruction State Grants	84.367A	S367A190001	24,672.00
Supporting Effective Instruction State Grants	84.367A	S367A200001	81,954.00
Title I Grants to Local Educational Agencies	84.010A	S010A190010	124,931.00
Title I Grants to Local Educational Agencies	84.010A	S010A200010	590,192.40
Total Other Programs			1,327,877.20
Total U. S. Department of Education			2,600,358.20
Health and Human Services, U.S. Department of			
Child Care and Development Fund Cluster			
Pass-Through From Bright From the Start			
Georgia Department of Early Care and Learning			
Child Care and Development Block Grant	93.575		8,116.00
Total Expanditures of Enderal Assaula		4	2 750 206 00
Total Expenditures of Federal Awards		1	3,759,296.00

LANIER COUNTY BOARD OF EDUCATION SCHEDULE OF EXPENDITURES OF FEDERAL AWARDS YEAR ENDED JUNE 30, 2021

Notes to the Schedule of Expenditures of Federal Awards

Note 1. Basis of Presentation

The accompanying schedule of expenditures of federal awards (the "Schedule") includes the federal award activity of the Lanier County Board of Education (the "Board") under programs of the federal government for the year ended June 30, 2021. The information in this Schedule is presented in accordance with the requirements of Title 2 U.S. Code of Federal Regulations Part 200, *Uniform Administrative Requirements, Cost Principles, and Audit Requirements for Federal Awards* (Uniform Guidance). Because the Schedule presents only a selected portion of the operations of the Board, it is not intended to and does not present the financial position or changes in net position of the Board.

Note 2. Summary of Significant Accounting Policies

Expenditures reported on the Schedule are reported on the modified accrual basis of accounting. Such expenditures are recognized following the cost principles contained in the Uniform Guidance, wherein certain types of expenditures are not allowable or are limited as to reimbursement.

Note 3. Indirect Cost Rate

The Board has elected not to use the 10-percent de minimis indirect cost rate as allowed under the Uniform Guidance.

Note 4. Donated Personal Protective Equipment

In response to the COVID-19 pandemic, the federal government donated personal protective equipment (PPE) to Georgia Emergency Management and Homeland Security Agency (GEMA/HS). GEMA/HS, then, donated PPE with an estimated fair market value of \$23,950 to the Lanier County Board of Education. This amount is not included in the Schedule of Expenditures of Federal Awards and is not subject to audit. Therefore, this amount is unaudited.

LANIER COUNTY BOARD OF EDUCATION SCHEDULE OF STATE REVENUE YEAR ENDED JUNE 30, 2021

GOVERNMENTAL

		GOVERNMENTAL				
		FUND TYPE		:S		
				CAPITAL		
		GENERAL PROJECTS		PROJECTS		
ENCY/FUNDING		FUND		FUND	TC	OTAL
GRANTS	-					
Bright From the Start:						
Georgia Department of Early Care and Learning						
Pre-Kindergarten Program	\$	390,735.50	\$	- 9	39	90,735.50
Education, Georgia Department of						
Quality Basic Education						
Direct Instructional Cost						
Kindergarten Program		321,531.00		-	3	21,531.00
Kindergarten Program - Early Intervention Program		479,010.00		-	47	79,010.00
Primary Grades (1-3) Program		883,194.00		-	88	83,194.00
Primary Grades - Early Intervention (1-3) Program		676,426.00		_		6,426.00
Upper Elementary Grades (4-5) Program		414,323.00		_		14,323.00
Upper Elementary Grades - Early Intervention (4-5) Program		612,114.00		_		512,114.00
Middle School (6-8) Program		1,208,528.00		_		08,528.00
High School General Education (9-12) Program		841,226.00		_		41,226.00
Vocational Laboratory (9-12) Program		473,666.00		_		73,666.00
Students with Disabilities		-		_		•
		2,060,640.00		-		0,640.00
Gifted Student - Category VI		514,882.00		-		14,882.00
Remedial Education Program		251,292.00		-		51,292.00
Alternative Education Program		86,340.00		-		6,340.00
English Speakers of Other Languages (ESOL)		49,749.00		-		19,749.00
Media Center Program		212,088.00		-		12,088.00
20 Days Additional Instruction		62,753.00		-	6	52,753.00
Staff and Professional Development		41,463.00		-	4	41,463.00
Principal Staff and Professional Development		1,240.00		-		1,240.00
Indirect Cost						
Central Administration		457,762.00		-	45	57,762.00
School Administration		565,970.00		-	56	5,970.00
Facility Maintenance and Operations		456,215.00		-	4	56,215.00
Mid-term Adjustment Hold-Harmless		96,229.00			9	6,229.00
Amended Formula Adjustment		(447,076.00)		-	(44	17,076.00)
Categorical Grants						
Pupil Transportation						
Regular		247,834.00		-	24	17,834.00
Nursing Services		45,000.00		_		5,000.00
Sparsity		35,802.00		_		85,802.00
Education Equalization Funding Grant		3,349,736.00		_		19,736.00
Other State Programs		-,,			-,-	,
Food Services		29,618.00		_		29.618.00
Hygiene Products		1,091.00		_	•	1,091.00
Math and Science Supplements		10,774.00			,	10,774.00
Preschool Disability Services		· ·		_		27,814.00
•		27,814.00		-		
School Safety Grant		14,594.28		-		14,594.28
Teachers Retirement		18,039.16		-		18,039.16
Vocational Education		45,814.00		-	4	45,814.00
Vocational Supervisors		6,825.00		-		6,825.00
Georgia Emergency Management Agency						
Donations to LEA for COVID		19,314.88		-		19,314.88
Georgia State Financing and Investment						
Commission						
Reimbursement on Construction Projects		-		866,823.90	86	66,823.90
Office of the State Treasurer						
Public School Employees Retirement		25,110.00		-		25,110.00
CONTRACTS						
Human Resources, Georgia Department of						
Family Connection		58,000.00		-	5	8,000.00
-		13,201.90		_		13,201.90
Promoting safe and stable rannies						-,
Promoting Safe and Stable Families		· · · · · · · · · · · · · · · · · · ·				

LANIER COUNTY BOARD OF EDUCATION SCHEDULE OF APPROVED LOCAL OPTION SALES TAX PROJECTS YEAR ENDED JUNE 30, 2021

PROJECT PROJECT		ORIGINAL ESTIMATED COST (1)	CURRENT ESTIMATED COSTS (2)	ESTIMATED COMPLETION DATE
SPLOST V	_		_	
 i) To repay previously incurred debt on the issuance or sale of obligation bonds; 	\$	2,000,000.00 \$	2,000,000.00	12/31/2024
 ii) Adding to, renovating, repairing, improving, and equipping existing school buildings and other buildings and facilities; 		1,000,000.00	1,000,000.00	12/31/2024
 iii) Acquiring technology improvements for existing schools, including safety and security improvements, computer technology, hardware and software; 		500,000.00	500,000.00	12/31/2024
computer technology, hardware and software,		300,000.00	300,000.00	12/31/2024
iv) Acquiring school buses, maintenance vehicles and equipment;		500,000.00	500,000.00	12/31/2024
v) Acquiring any necessary property therefor, both real and personal;		500,000.00	500,000.00	12/31/2024
vi) Acquire band instruments, textbooks and instructional materials;		250,000.00	250,000.00	12/31/2024
vii) To pay expenses incident to accomplishing the foregoing.	_	250,000.00	250,000.00	12/31/2024
Total	\$ =	5,000,000.00 \$	5,000,000.00	

LANIER COUNTY BOARD OF EDUCATION SCHEDULE OF APPROVED LOCAL OPTION SALES TAX PROJECTS YEAR ENDED JUNE 30, 2021


PROJECT	_	AMOUNT EXPENDED IN CURRENT YEAR (3)	Amount Expended In Prior Years (3)	TOTAL COMPLETION COST	EXCESS PROCEEDS NOT EXPENDED
SPLOST V					
 To repay previously incurred debt on the issuance or sale of obligation bonds; 	\$	565,145.60 \$	412,290.52 \$	- \$	-
 ii) Adding to, renovating, repairing, improving, and equipping existing school buildings and other buildings and facilities; 		1,029,815.02	-	-	-
 iii) Acquiring technology improvements for existing schools, including safety and security improvements, computer technology, hardware and software; 		-	-	-	-
iv) Acquiring school buses, maintenance vehicles and equipment;		-	-	-	-
 v) Acquiring any necessary property therefor, both real and personal; 		-	-	-	-
vi) Acquire band instruments, textbooks and instructional materials;		-	-	-	-
vii) To pay expenses incident to accomplishing the foregoing.	_				
	\$_	1,594,960.62 \$	412,290.52 \$		

⁽¹⁾ The School District's original cost estimate as specified in the resolution calling for the imposition of the Local Option Sales Tax.

⁽²⁾ The School District's current estimate of total cost for the projects. Includes all cost from project inception to completion.


⁽³⁾ The voters of Lanier County approved the imposition of a 1% sales tax to fund the above projects and retire associated debt.

Amounts expended for these projects may include sales tax proceeds, state, local property taxes and/or other funds over the life of the projects.



Section II

Compliance and Internal Control Reports





INDEPENDENT AUDITOR'S REPORT ON INTERNAL CONTROL OVER FINANCIAL REPORTING AND ON COMPLIANCE AND OTHER MATTERS BASED ON AN AUDIT OF FINANCIAL STATEMENTS PERFORMED IN ACCORDANCE WITH GOVERNMENT AUDITING STANDARDS

The Honorable Brian P. Kemp, Governor of Georgia
Members of the General Assembly of the State of Georgia
Members of the State Board of Education
and
Mrs. Anita Watson, Superintendent and Members of the
Lanier County Board of Education


We have audited the financial statements of the governmental activities and each major fund of the Lanier County Board of Education (School District), as of and for the year ended June 30, 2021, and the related notes to the financial statements, which collectively comprise the School District's basic financial statements, and have issued our report thereon dated April 12, 2022. We conducted our audit in accordance with the auditing standards generally accepted in the United States of America and the standards applicable to financial audits contained in *Government Auditing Standards* issued by the Comptroller General of the United States.

Internal Control Over Financial Reporting

In planning and performing our audit of the financial statements, we considered the School District's internal control over financial reporting (internal control) as a basis for designing audit procedures that are appropriate in the circumstances for the purpose of expressing our opinions on the basic financial statements, but not for the purpose of expressing an opinion on the effectiveness of the School District's internal control. Accordingly, we do not express an opinion on the effectiveness of the School District's internal control.

A *deficiency in internal control* exists when the design or operation of a control does not allow management or employees, in the normal course of performing their assigned functions, to prevent, or detect and correct, misstatements on a timely basis. A *material weakness* is a deficiency, or a combination of deficiencies, in internal control, such that there is a reasonable possibility that a material misstatement of the School District's financial statements will not be prevented, or detected and corrected, on a timely basis. A *significant deficiency* is a deficiency, or a combination of deficiencies, in internal control that is less severe than a material weakness, yet important enough to merit attention by those charged with governance.

Our consideration of internal control was for the limited purpose described in the first paragraph of this section and was not designed to identify all deficiencies in internal control that might be material weaknesses or significant deficiencies. Given these limitations, during our audit we did not identify any deficiencies in internal control that we consider to be material weaknesses. However, material weaknesses may exist that have not been identified.



Compliance and Other Matters

As part of obtaining reasonable assurance about whether the School District's financial statements are free from material misstatement, we performed tests of its compliance with certain provisions of laws, regulations, contracts and grant agreements, noncompliance with which could have a direct and material effect on the financial statements. However, providing an opinion on compliance with those provisions was not an objective of our audit, and accordingly, we do not express such an opinion. The results of our tests disclosed no instances of noncompliance or other matters that are required to be reported under *Government Auditing Standards*.

Purpose of this Report


The purpose of this report is solely to describe the scope of our testing of internal control and compliance and the results of that testing, and not to provide an opinion on the effectiveness of the School District's internal control or on compliance. This report is an integral part of an audit performed in accordance with *Government Auditing Standards* in considering the School District's internal control and compliance. Accordingly, this communication is not suitable for any other purpose.

Respectfully submitted,

Lieg S. Lligg

Greg S. Griffin State Auditor

April 12, 2022





INDEPENDENT AUDITOR'S REPORT ON COMPLIANCE FOR EACH MAJOR FEDERAL PROGRAM AND ON INTERNAL CONTROL OVER COMPLIANCE REQUIRED BY THE UNIFORM GUIDANCE

The Honorable Brian P. Kemp, Governor of Georgia
Members of the General Assembly of the State of Georgia
Members of the State Board of Education
and
Mrs. Anita Watson, Superintendent and Members of the
Lanier County Board of Education

Report on Compliance for Each Major Federal Program

We have audited the Lanier County Board of Education's (School District) compliance with the types of compliance requirements described in the *OMB Compliance Supplement* that could have a direct and material effect on each of its major federal programs for the year ended June 30, 2021. The School District's major federal programs are identified in the *Summary of Auditor's Results* section of the accompanying *Schedule of Findings and Questioned Costs*.


Management's Responsibility

Management is responsible for compliance with federal statutes, regulations, and the terms and conditions of its federal awards applicable to its federal programs.

Auditor's Responsibility

Our responsibility is to express an opinion on compliance for each of the School District's major federal programs based on our audit of the types of compliance requirements referred to above. We conducted our audit of compliance in accordance with auditing standards generally accepted in the United States of America; the standards applicable to financial audits contained in *Government Auditing Standards*, issued by the Comptroller General of the United States; and the audit requirements of Title 2 U.S. *Code of Federal Regulations* Part 200, *Uniform Administrative Requirements, Cost Principles, and Audit Requirements for Federal Awards* (Uniform Guidance). Those standards and the Uniform Guidance require that we plan and perform the audit to obtain reasonable assurance about whether noncompliance with the types of compliance requirements referred to above that could have a direct and material effect on a major federal program occurred. An audit includes examining, on a test basis, evidence about the School District's compliance with those requirements and performing such other procedures as we considered necessary in the circumstances.

We believe that our audit provides a reasonable basis for our opinion on compliance for each major federal program. However, our audit does not provide a legal determination of the School District's compliance.



Opinion on Each Major Federal Program

In our opinion, the School District complied, in all material respects, with the types of compliance requirements referred to above that could have a direct and material effect on each of its major federal programs for the year ended June 30, 2021.

Report on Internal Control over Compliance

Management of the School District is responsible for establishing and maintaining effective internal control over compliance with the types of compliance requirements referred to above. In planning and performing our audit of compliance, we considered the School District's internal control over compliance with the types of requirements that could have a direct and material effect on each major federal program to determine the auditing procedures that are appropriate in the circumstances for the purpose of expressing an opinion on compliance for each major federal program and to test and report on internal control over compliance in accordance with the Uniform Guidance, but not for the purpose of expressing an opinion on the effectiveness of internal control over compliance. Accordingly, we do not express an opinion on the effectiveness of the School District's internal control over compliance.

A deficiency in internal control over compliance exists when the design or operation of a control over compliance does not allow management or employees, in the normal course of performing their assigned functions, to prevent, or detect and correct, noncompliance with a type of compliance requirement of a federal program on a timely basis. A material weakness in internal control over compliance is a deficiency, or a combination of deficiencies, in internal control over compliance requirement of a federal program will not be prevented, or detected and corrected, on a timely basis. A significant deficiency in internal control over compliance is a deficiency, or a combination of deficiencies, in internal control over compliance with a type of compliance requirement of a federal program that is less severe than a material weakness in internal control over compliance, yet important enough to merit attention by those charged with governance.

Our consideration of internal control over compliance was for the limited purpose described in the first paragraph of this section and was not designed to identify all deficiencies in internal control over compliance that might be material weaknesses or significant deficiencies. We did not identify any deficiencies in internal control over compliance that we consider to be material weaknesses. However, material weaknesses may exist that have not been identified.


The purpose of this report on internal control over compliance is solely to describe the scope of our testing of internal control over compliance and the results of that testing based on the requirements of the Uniform Guidance. Accordingly, this report is not suitable for any other purpose.

Respectfully submitted,

They S. Lufy-

Greg S. Griffin State Auditor

April 12, 2022



Section III Auditee's Response to Prior Year Findings and Questioned Costs



LANIER COUNTY BOARD OF EDUCATION AUDITEE'S RESPONSE SUMMARY SCHEDULE OF PRIOR YEAR FINDINGS AND QUESTIONED COSTS YEAR ENDED JUNE 30, 2021

PRIOR YEAR FINANCIAL STATEMENT FINDINGS

No matters were reported.

PRIOR YEAR FEDERAL AWARD FINDINGS AND QUESTIONED COSTS

No matters were reported.



Section IV

Findings and Questioned Costs



LANIER COUNTY BOARD OF EDUCATION SCHEDULE OF FINDINGS AND QUESTIONED COSTS YEAR ENDED JUNE 30, 2021

I SUMMARY OF AUDITOR'S RESULTS

Financial Statements

Type of auditor's report issued:

Governmental Activities and Each Major Fund

Unmodified

Internal control over financial reporting:

• Material weakness(es) identified?
No

Significant deficiency(ies) identified?
 None Reported

Noncompliance material to financial statements noted:

Federal Awards

Internal Control over major programs:

• Material weakness(es) identified?
No

Significant deficiency(ies) identified?
 None Reported

Type of auditor's report issued on compliance for major programs:

All major programs Unmodified

No

Any audit findings disclosed that are required to be reported in accordance with 2 CFR 200.516(a)?

Identification of major programs:

10.553, 10.555 Child Nutrition Cluster 84.425 Education Stabilization Fund

Dollar threshold used to distinguish between Type A and Type B programs: \$750,000.00

Auditee qualified as low-risk auditee?

II FINANCIAL STATEMENT FINDINGS

No matters were reported.

III FEDERAL AWARD FINDINGS AND QUESTIONED COSTS

No matters were reported.