

# LANIER COUNTY BOARD OF EDUCATION LAKELAND, GEORGIA

ANNUAL FINANCIAL REPORT FOR THE FISCAL YEAR ENDED JUNE 30, 2012 (Including Independent Auditor's Reports)



# LANIER COUNTY BOARD OF EDUCATION

# - TABLE OF CONTENTS -

		<u>Page</u>
	SECTION I	
	FINANCIAL	
STATEN	INDENT AUDITOR'S COMBINED REPORT ON BASIC FINANCIAL MENTS AND SUPPLEMENTARY INFORMATION - SCHEDULE OF DITURES OF FEDERAL AWARDS	
EXHIBIT	TS .	
	BASIC FINANCIAL STATEMENTS	
A B	DISTRICT-WIDE FINANCIAL STATEMENTS STATEMENT OF NET ASSETS STATEMENT OF ACTIVITIES	1 2
С	FUND FINANCIAL STATEMENTS BALANCE SHEET GOVERNMENTAL FUNDS	4
D	RECONCILIATION OF THE GOVERNMENTAL FUNDS BALANCE SHEET	
Е	TO THE STATEMENT OF NET ASSETS STATEMENT OF REVENUES, EXPENDITURES AND CHANGES IN FUND BALANCES	5
F	GOVERNMENTAL FUNDS  RECONCILIATION OF THE GOVERNMENTAL FUNDS STATEMENT  OF REVENUES, EXPENDITURES AND CHANGES IN FUND	6
G	BALANCES TO THE STATEMENT OF ACTIVITIES STATEMENT OF FIDUCIARY NET ASSETS	7
Н	FIDUCIARY FUNDS NOTES TO THE BASIC FINANCIAL STATEMENTS	9 10
SCHED	ULES	
	REQUIRED SUPPLEMENTARY INFORMATION	
1	SCHEDULE OF REVENUES, EXPENDITURES AND CHANGES IN FUND BALANCES - BUDGET AND ACTUAL GENERAL FUND	23
	SUPPLEMENTARY INFORMATION	
2	SCHEDULE OF EXPENDITURES OF FEDERAL AWARDS SCHEDULE OF STATE REVENUE	24 25

# LANIER COUNTY BOARD OF EDUCATION

# - TABLE OF CONTENTS -

	<u>Page</u>
SECTION I	
FINANCIAL	
SCHEDULES	
SUPPLEMENTARY INFORMATION	
4 SCHEDULE OF APPROVED LOCAL OPTION SALES TAX PROJECTS 5 ALLOTMENTS AND EXPENDITURES	26
GENERAL FUND - QUALITY BASIC EDUCATION PROGRAMS (QBE) BY PROGRAM	27
SECTION II	
COMPLIANCE AND INTERNAL CONTROL REPORTS	
INDEPENDENT AUDITOR'S REPORT ON INTERNAL CONTROL OVER FINANCIAL REPORTING AND ON COMPLIANCE AND OTHER MATTERS BASED ON AN AUDIT OF FINANCIAL STATEMENTS PERFORMED IN ACCORDANCE WITH GOVERNMENT AUDITING STANDARDS	
INDEPENDENT AUDITOR'S REPORT ON COMPLIANCE WITH REQUIREMENTS THAT COULD HAV A DIRECT AND MATERIAL EFFECT ON EACH MAJOR PROGRAM AND ON INTERNAL CONTROL OVER COMPLIANCE IN ACCORDANCE WITH OMB CIRCULAR A-133	'E
SECTION III	
AUDITEE'S RESPONSE TO PRIOR YEAR FINDINGS AND QUESTIONED COSTS	
SUMMARY SCHEDULE OF PRIOR YEAR FINDINGS AND QUESTIONED COSTS	
0.707.01.11.4	

SECTION IV

FINDINGS AND QUESTIONED COSTS

SCHEDULE OF FINDINGS AND QUESTIONED COSTS

# LANIER COUNTY BOARD OF EDUCATION - TABLE OF CONTENTS -

# SECTION V

# MANAGEMENT'S RESPONSES

SCHEDULE OF MANAGEMENT'S RESPONSES

SECTION I

FINANCIAL



# DEPARTMENT OF AUDITS AND ACCOUNTS

270 Washington Street, S.W., Suite 1-156 Atlanta, Georgia 30334-8400

Greg S. Griffin STATE AUDITOR (404) 656-2174

February 12, 2013

Honorable Nathan Deal, Governor
Members of the General Assembly
Members of the State Board of Education
and
Superintendent and Members of the
Lanier County Board of Education

INDEPENDENT AUDITOR'S COMBINED REPORT ON BASIC FINANCIAL STATEMENTS AND SUPPLEMENTARY INFORMATION - SCHEDULE OF EXPENDITURES OF FEDERAL AWARDS

#### Ladies and Gentlemen:

We have audited the accompanying financial statements of the governmental activities, each major fund, and the aggregate remaining fund information (Exhibits A through H) of the Lanier County Board of Education, as of and for the year ended June 30, 2012, which collectively comprise the Board's basic financial statements as listed in the table of contents. These financial statements are the responsibility of the Lanier County Board of Education's management. Our responsibility is to express opinions on these financial statements based on our audit.

We conducted our audit in accordance with auditing standards generally accepted in the United States of America and the standards applicable to financial audits contained in *Government Auditing Standards*, issued by the Comptroller General of the United States. Those standards require that we plan and perform the audit to obtain reasonable assurance about whether the financial statements are free of material misstatement. An audit includes consideration of internal control over financial reporting as a basis for designing audit procedures that are appropriate in the circumstances, but not for the purpose of expressing an opinion on the effectiveness of the Board's internal control over financial reporting. Accordingly, we express no such opinion. An audit also includes examining, on a test basis, evidence supporting the amounts and disclosures in the financial statements, assessing the accounting principles used and significant estimates made by management, as well as evaluating the overall financial statement presentation. We believe that our audit provides a reasonable basis for our opinions.

In our opinion, the financial statements referred to previously present fairly, in all material respects, the respective financial position of the governmental activities, each major fund, and the aggregate remaining fund information of the Lanier County Board of Education, as of June 30, 2012, and the respective changes in financial position thereof for the year then ended in conformity with accounting principles generally accepted in the United States of America.

Management has omitted Management's Discussion and Analysis that accounting principles generally accepted in the United States of America requires to be presented to supplement the basic financial statements. Such missing information, although not a part of the basic financial statements, is required by the Governmental Accounting Standards Board who considers it to be an essential part of financial

reporting for placing the basic financial statements in an appropriate operational, economic, or historical context. Our opinion on the basic financial statements is not affected by this missing information.

In accordance with *Government Auditing Standards*, we have also issued our report dated February 12, 2013, on our consideration of the Lanier County Board of Education's internal control over financial reporting and on our tests of its compliance with certain provisions of laws, regulations, contracts, and grant agreements and other matters. The purpose of that report is to describe the scope of our testing of internal control over financial reporting and compliance and the results of that testing, and not to provide an opinion on the internal control over financial reporting or on compliance. That report is an integral part of an audit performed in accordance with *Government Auditing Standards* and should be considered in assessing the results of our audit.

The Schedule of Revenues, Expenditures and Changes in Fund Balances - Budget and Actual, as presented on page 23, is not a required part of the basic financial statements but is supplementary information required by accounting principles generally accepted in the United States of America. Such information, although not a part of the basic financial statements, is required by the Governmental Accounting Standards Board, who considers it to be an essential part of financial reporting for placing the basic financial statements in an appropriate operational, economic, or historical context. We have applied certain limited procedures to the required supplementary information in accordance with auditing standards generally accepted in the United States of America, which consisted of inquiries of management regarding the methods of preparing the information and comparing the information for consistency with management's responses to our inquiries, the basic financial statements, and other knowledge we obtained during our audit of the basic financial statements. We do not express an opinion or provide any assurance on the information because the limited procedures do not provide us with sufficient evidence to express an opinion or provide any assurance.

Our audit was conducted for the purpose of forming opinions on the financial statements that collectively comprise the Lanier County Board of Education's financial statements as a whole. The accompanying supplementary information consists of Schedules 2 through 5, which includes the Schedule of Expenditures of Federal Awards as required by U. S. Office of Management and Budget Circular A-133, *Audits of States, Local Governments, and Non-Profit Organizations,* are presented for purposes of additional analysis and are not a required part of the financial statements. The accompanying supplementary information is the responsibility of management and was derived from and relates directly to the underlying accounting and other records used to prepare the financial statements. The information has been subjected to the auditing procedures applied in the audit of the basic financial statements and certain additional procedures, including comparing and reconciling such information directly to the underlying accounting and other records used to prepare the financial statements or to the financial statements themselves, and other additional procedures in accordance with auditing standards generally accepted in the United States of America. In our opinion, the information is fairly stated, in all material respects, in relation to the basic financial statements as a whole.


A copy of this report has been filed as a permanent record in the office of the State Auditor and made available to the press of the State, as provided for by Official Code of Georgia Annotated section 50-6-24.

Respectfully submitted,

Greg & Briggin

Greg S. Griffin State Auditor

GSG:as 2012ARL-11



#### LANIER COUNTY BOARD OF EDUCATION STATEMENT OF NET ASSETS JUNE 30, 2012

	_	GOVERNMENTAL ACTIVITIES
ASSETS		
Cash and Cash Equivalents	\$	5,646,095.54
Accounts Receivable, Net		
Taxes		336,270.42
State Government		1,029,568.75
Federal Government		270,546.74
Inventories		40,978.84
Capital Assets, Non-Depreciable		1,166,777.13
Capital Assets, Depreciable (Net of Accumulated Depreciation)	_	18,828,688.29
Total Assets	\$ =	27,318,925.71
LIABILITIES		
Accounts Payable	\$	15,171.19
Salaries and Benefits Payable		1,478,930.48
Interest Payable		67,998.68
Long-Term Liabilities		
Due Within One Year		630,000.00
Due in More than One Year	_	6,955,000.00
Total Liabilities	\$_	9,147,100.35
NET ASSETS		
Invested in Capital Assets, Net of Related Debt	\$	12,666,474.42
Restricted for		270 644 90
Continuation of Federal Programs  Debt Service		370,644.80 67,998.67
Capital Projects		568,721.02
Unrestricted		4,497,986.45
Unrestricted	_	4,497,980.45
Total Net Assets	\$_	18,171,825.36
Total Liabilities and Net Assets	\$	27,318,925.71

#### LANIER COUNTY BOARD OF EDUCATION STATEMENT OF ACTIVITIES FOR THE YEAR ENDED JUNE 30, 2012

	_	EXPENSES	CHARGES FOR SERVICES
GOVERNMENTAL ACTIVITIES			
Instruction	\$	9,437,847.54 \$	73,316.73
Support Services			
Pupil Services		705,651.69	
Improvement of Instructional Services		588,562.09	
Educational Media Services		233,719.57	
General Administration		435,483.67	
School Administration		962,426.65	
Business Administration		177,325.85	
Maintenance and Operation of Plant		1,026,719.17	
Student Transportation Services		698,390.71	
Central Support Services		6,501.00	
Other Support Services		83,411.97	
Operations of Non-Instructional Services			
Enterprise Operations		64,632.84	
Food Services		1,021,862.18	166,816.72
Interest on Short-Term and Long-Term Debt	-	288,382.35	· 
Total Governmental Activities	\$	15,730,917.28 \$	240,133.45

General Revenues

Taxes

Property Taxes

For Maintenance and Operations

Other Taxes

Sales Taxes

Special Purpose Local Option Sales Tax

For Capital Projects

Other Sales Tax

Grants and Contributions not Restricted to Specific Programs

Investment Earnings

Miscellaneous

Total General Revenues

Change in Net Assets

Net Assets - Beginning of Year

Net Assets - End of Year

F	ROGRAM REVENUE	S			NET (EXPENSES)
	OPERATING		CAPITAL		REVENUES
	GRANTS AND		GRANTS AND		AND CHANGES IN
	CONTRIBUTIONS		CONTRIBUTIONS	_	NET ASSETS
\$	6,972,708.42			\$	-2,391,822.39
Ψ	0,912,108.42			Φ	-2,391,622.39
	113,044.63				-592,607.06
	361,172.51				-227,389.58
	185,390.62				-48,328.95
	409,953.66				-25,530.01
	469,772.84				-492,653.81
	843.59				-176,482.26
	504,395.02				-522,324.15
	176,796.28	\$	76,219.50		-445,374.93
	25.35				-6,475.65
	17,267.53				-66,144.44
	9.46				-64,623.38
	897,919.91				42,874.45
				-	-288,382.35
\$	10,109,299.82	\$	76,219.50	\$	-5,305,264.51
				\$	2,874,331.63
					4,585.92
					563,462.02
					43,074.46
					1,652,716.00
					66,267.18
				-	227,523.81
				\$	5,431,961.02

\$

126,696.51 18,045,128.85

\$ 18,171,825.36

# LANIER COUNTY BOARD OF EDUCATION BALANCE SHEET GOVERNMENTAL FUNDS JUNE 30, 2012

		GENERAL FUND		DISTRICT- WIDE CAPITAL PROJECTS FUND	_	DEBT SERVICE FUND	_	TOTAL	
<u>ASSETS</u>									
Cash and Cash Equivalents Accounts Receivable, Net Taxes State Government Federal Government Inventories	\$	4,992,575.34 285,072.25 1,029,568.75 270,546.74 40,978.84	\$	653,520.20 51,198.17	\$	0.00	\$	5,646,095.54 336,270.42 1,029,568.75 270,546.74 40,978.84	
Total Assets	\$ <u>=</u>	6,618,741.92	\$ <u></u>	704,718.37	\$_	0.00	\$ <u>_</u>	7,323,460.29	
LIABILITIES AND FUND BALANCES									
LIABILITIES									
Accounts Payable Salaries and Benefits Payable Deposits and Deferred Revenue Total Liabilities	\$ _ \$	15,171.19 1,478,930.48 199,176.93 1,693,278.60					\$ - \$	15,171.19 1,478,930.48 199,176.93 1,693,278.60	
FUND BALANCES	_						_	<u> </u>	
Nonspendable Restricted Assigned Unassigned	\$	40,978.84 329,665.96 68,796.29 4,486,022.23	\$	704,718.37	\$	0.00	\$	40,978.84 1,034,384.33 68,796.29 4,486,022.23	
Total Fund Balances	\$_	4,925,463.32	\$_	704,718.37	\$_	0.00	\$_	5,630,181.69	
Total Liabilities and Fund Balances	\$_	6,618,741.92	\$_	704,718.37	\$_	0.00	\$ <u>_</u>	7,323,460.29	

#### EXHIBIT "D"

# LANIER COUNTY BOARD OF EDUCATION RECONCILIATION OF THE GOVERNMENTAL FUNDS BALANCE SHEET TO THE STATEMENT OF NET ASSETS JUNE 30, 2012

Total Fund Balances - Governmental Funds (Exhibit "C")

\$ 5,630,181.69

Amounts reported for Governmental Activities in the Statement of Net Assets are different because:

Capital Assets used in Governmental Activities are not financial resources and therefore are not reported in the funds. These assets consist of:

 Land
 \$ 1,166,777.13

 Land Improvements
 719,186.41

 Buildings
 21,940,741.35

 Equipment
 2,084,425.82

 Accumulated Depreciation
 -5,915,665.29

Total Capital Assets 19,995,465.42

Taxes that are not available to pay for current period expenditures are deferred in the funds.

199,176.93

Long-Term Liabilities, including Bonds Payable, are not due and payable in the current period and therefore are not reported as liabilities in the funds.

Long-Term Liabilities at year-end consist of:

 Bonds Payable
 \$ -7,585,000.00

 Accrued Interest
 -67,998.68

Total Long-Term Liabilities -7,652,998.68

Net Assets of Governmental Activities (Exhibit "A") \$ 18,171,825.36

# LANIER COUNTY BOARD OF EDUCATION STATEMENT OF REVENUES, EXPENDITURES AND CHANGES IN FUND BALANCES GOVERNMENTAL FUNDS YEAR ENDED JUNE 30, 2012

	-	GENERAL FUND	-	DISTRICT- WIDE CAPITAL PROJECTS FUND	_	DEBT SERVICE FUND	_	TOTAL
REVENUES								
Property Taxes Sales Taxes State Funds Federal Funds Charges for Services Investment Earnings Miscellaneous	\$	2,900,640.76 43,074.46 9,736,163.19 2,102,072.13 240,133.45 54,146.68 227,523.81	\$	563,462.02 12,120.50	\$	0.00	\$	2,900,640.76 606,536.48 9,736,163.19 2,102,072.13 240,133.45 66,267.18 227,523.81
Total Revenues	\$	15,303,754.48	\$	575,582.52	\$	0.00	\$	15,879,337.00
<u>EXPENDITURES</u>	· <del>-</del>		· <del>-</del>		· –		_	.,,
Current Instruction	\$	9,104,165.15	\$	0.00			\$	9,104,165.15
Support Services Pupil Services Improvement of Instructional Services Educational Media Services General Administration School Administration Business Administration Maintenance and Operation of Plant Student Transportation Services Central Support Services Other Support Services Enterprise Operations Food Services Operation Debt Services Principal Interest  Total Expenditures  Excess of Revenues over (under) Expenditures	\$ <u>-</u> \$ <u>-</u>	690,367.96 588,562.09 233,719.57 430,685.07 910,401.17 177,325.85 994,371.88 671,941.62 6,501.00 83,411.97 64,632.84 1,064,590.13	_	0.00 575,582.52	_	610,000.00 293,844.90 903,844.90 -903,844.90	_	690,367.96 588,562.09 233,719.57 430,685.07 910,401.17 177,325.85 994,371.88 671,941.62 6,501.00 83,411.97 64,632.84 1,064,590.13 610,000.00 293,844.90 15,924,521.20
OTHER FINANCING SOURCES (USES)								
Transfers In Transfers Out			\$_	-453,844.90	\$	453,844.90	\$	453,844.90 -453,844.90
Total Other Financing Sources (Uses)			\$_	-453,844.90	\$_	453,844.90	\$_	0.00
Net Change in Fund Balances	\$	283,078.18	\$	121,737.62	\$	-450,000.00	\$	-45,184.20
Fund Balances - Beginning	-	4,642,385.14	_	582,980.75	_	450,000.00	_	5,675,365.89
Fund Balances - Ending	\$ <u>=</u>	4,925,463.32	\$_	704,718.37	\$_	0.00	\$ <u>_</u>	5,630,181.69

# LANIER COUNTY BOARD OF EDUCATION RECONCILIATION OF THE GOVERNMENTAL FUNDS STATEMENT OF

# REVENUES, EXPENDITURES AND CHANGES IN FUND BALANCES TO THE STATEMENT OF ACTIVITIES JUNE 30, 2012

Total Net Change in Fund Balances - Governmental Funds (Exhibit "E")

\$ -45,184.20

EXHIBIT "F"

Amounts reported for Governmental Activities in the Statement of Activities are different because:

Capital Outlays are reported as expenditures in Governmental Funds. However, in the Statement of Activities, the cost of Capital Assets is allocated over their estimated useful lives as depreciation expense. In the current period, these amounts are:

Capital Outlay \$ 145,583.78
Depreciation Expense -567,442.41
Excess of Capital Outlay over Depreciation Expense

-421,858.63

Taxes reported in the Statement of Activities that do not provide current financial resources are not reported as revenues in the funds.

-21,723.21

Repayment of Long-Term Debt is reported as an expenditure in Governmental Funds, but the repayment reduces Long-Term Liabilities in the Statement of Net Assets. In the current year, these amounts consist of:

Bond Principal Retirements 610,000.00


Some items reported in the Statement of Activities do not require the use of current financial resources and therefore are not reported as expenditures in Governmental Funds. These activities consist of:

Net Decrease in Accrued Interest

5,462.55

Change in Net Assets of Governmental Activities (Exhibit "B")

\$ 126,696.51



# LANIER COUNTY BOARD OF EDUCATION STATEMENT OF FIDUCIARY NET ASSETS FIDUCIARY FUNDS JUNE 30, 2012

EXHIBIT "G"

	AGENCY FUNDS
<u>ASSETS</u>	
Cash and Cash Equivalents	\$ 54,004.76
<u>LIABILITIES</u>	
Funds Held for Others	\$ 54,004.76

#### NOTE 1: DESCRIPTION OF SCHOOL DISTRICT AND REPORTING ENTITY

#### REPORTING ENTITY

The Lanier County Board of Education (School District) was established under the laws of the State of Georgia and operates under the guidance of a school board elected by the voters and a Superintendent appointed by the Board. The Board is organized as a separate legal entity and has the power to levy taxes and issue bonds. Its budget is not subject to approval by any other entity. Accordingly, the School District is a primary government and consists of all the organizations that compose its legal entity.

#### NOTE 2: SUMMARY OF SIGNIFICANT ACCOUNTING POLICIES

#### **BASIS OF PRESENTATION**

The School District's basic financial statements are collectively comprised of the District-wide financial statements, fund financial statements and notes to the basic financial statements of the Lanier County Board of Education.

#### **District-wide Statements:**

The Statement of Net Assets and the Statement of Activities display information about the financial activities of the overall School District, except for fiduciary activities. Eliminations have been made to minimize the double counting of internal activities. Governmental activities generally are financed through taxes, intergovernmental revenues, and other nonexchange transactions.

The Statement of Activities presents a comparison between direct expenses and program revenues for each function of the School District's governmental activities.

- Direct expenses are those that are specifically associated with a program or function and, therefore, are clearly identifiable to a particular function. Indirect expenses (expenses of the School District related to the administration and support of the School District's programs, such as office and maintenance personnel and accounting) are not allocated to programs.
- Program revenues include (a) charges paid by the recipients of goods or services offered by the programs and (b) grants and contributions that are restricted to meeting the operational or capital requirements of a particular program. Revenues that are not classified as program revenues, including all taxes, are presented as general revenues.

#### **Fund Financial Statements:**

The fund financial statements provide information about the School District's funds. Eliminations have been made to minimize the double counting of internal activities. Separate statements for each category (governmental and fiduciary) are presented. The emphasis of fund financial statements is on major governmental funds.

The School District reports the following major governmental funds:

- General Fund is the School District's primary operating fund. It accounts for and reports all financial resources not accounted for and reported in another fund.
- District-wide Capital Projects Fund accounts for and reports financial resources including Special Purpose Local Option Sales Tax (SPLOST), and Bond Proceeds that are restricted, committed or assigned to the expenditure for capital outlays, including the acquisition or construction of capital facilities and other capital assets.
- Debt Service Fund accounts for and reports financial resources that are restricted, committed, or assigned including taxes (sales) legally restricted for the payment of general long-term principal and interest.

The School District reports the following fiduciary fund type:

 Agency funds account for assets held by the School District as an agent for various funds, governments or individuals.

#### **BASIS OF ACCOUNTING**

The basis of accounting determines when transactions are reported on the financial statements. The District-wide governmental and fiduciary fund financial statements are reported using the economic resources measurement focus and the accrual basis of accounting. Revenues are recorded when earned and expenses are recorded at the time liabilities are incurred, regardless of when the related cash flows take place. Nonexchange transactions, in which the School District gives (or receives) value without directly receiving (or giving) equal value in exchange, include property taxes, sales taxes and grants. On an accrual basis, revenue from property taxes is recognized in the fiscal year for which the taxes are levied. Revenue from sales taxes is recognized in the fiscal year in which the underlying transaction (sale) takes place. Revenue from grants is recognized in the fiscal year in which all eligibility requirements have been satisfied.

The School District uses funds to report on its financial position and the results of its operations. Fund accounting is designed to demonstrate legal compliance and to aid financial management by segregating transactions related to certain governmental functions or activities. A fund is a separate accounting entity with a self-balancing set of accounts.

Governmental funds are reported using the current financial resources measurement focus and the modified accrual basis of accounting. Under this method, revenues are recognized when measurable and available. The School District considers all revenues reported in the governmental funds to be available if they are collected within sixty days after year-end. Property taxes, sales taxes and interest are considered to be susceptible to accrual. Expenditures are recorded when the related fund liability is incurred, except for principal and interest on general long-term debt, which are recognized as expenditures to the extent they have matured. Capital asset acquisitions are reported as expenditures in governmental funds. Proceeds of general long-term liabilities are reported as other financing sources.

The School District funds certain programs by a combination of specific cost-reimbursement grants, categorical grants, and general revenues. Thus, when program costs are incurred, there are both restricted and unrestricted net assets available to finance the program. It is the School District's policy to first apply grant resources to such programs, followed by cost-reimbursement grants, then general revenues.

#### **CASH AND CASH EQUIVALENTS**

#### **Composition of Deposits**

Cash and cash equivalents consist of cash on hand, demand deposits and short-term investments with original maturities of three months or less from the date of acquisition in authorized financial institutions. Official Code of Georgia Annotated Section 45-8-14 authorizes the School District to deposit its funds in one or more solvent banks, insured Federal savings and loan associations or insured chartered building and loan associations.

#### **RECEIVABLES**

Receivables consist of amounts due from property and sales taxes, grant reimbursements due on Federal, State or other grants for expenditures made but not reimbursed and other receivables disclosed from information available. Receivables are recorded when either the asset or revenue recognition criteria has been met. Receivables recorded on the basic financial statements do not include any amounts which would necessitate the need for an allowance for uncollectible receivables.

#### **PROPERTY TAXES**

The Lanier County Board of Commissioners fixed the property tax levy for the 2011 tax digest year (calendar year) on September 15, 2011 (levy date). Taxes were due on December 20, 2011 (lien date). Taxes collected within the current fiscal year or within 60 days after year-end on the 2011 tax digest are reported as revenue in the governmental funds for fiscal year 2012. The Lanier County Tax Commissioner bills and collects the property taxes for the School District, withholds 2.5% of taxes collected as a fee for tax collection and remits the balance of taxes collected to the School District. Property tax revenues, at the fund reporting level, during the fiscal year ended June 30, 2012, for maintenance and operations amounted to \$2,896,054.84.

The tax millage rate levied for the 2011 tax year (calendar year) for the Lanier County Board of Education was as follows (a mill equals \$1 per thousand dollars of assessed value):

School Operations

17.16 mills

#### **SALES TAXES**

Special Purpose Local Option Sales Tax, at the fund reporting level, during the year amounted to \$563,462.02 and is to be used for capital outlay for educational purposes or debt service. This sales tax was authorized by local referendum and the sales tax must be re-authorized at least every five years.

#### **INVENTORIES**

#### **Food Inventories**

On the basic financial statements, inventories of donated food commodities used in the preparation of meals are reported at their Federally assigned value and purchased foods inventories are reported at cost (first-in, first-out). The School District uses the consumption method to account for inventories whereby donated food commodities are recorded as an asset and as revenue when received, and expenses/expenditures are recorded as the inventory items are used. Purchased foods are recorded as an asset when purchased and expenses/expenditures are recorded as the inventory items are used.

### **CAPITAL ASSETS**

Capital assets purchased, including capital outlay costs, are recorded as expenditures in the fund financial statements at the time of purchase (including ancillary charges). On the District-wide financial statements, all purchased capital assets are valued at cost where historical records are available and at estimated historical cost based on appraisals or deflated current replacement cost where no historical records exist. Donated capital assets are recorded at estimated fair market value on the date donated. Disposals are deleted at depreciated recorded cost. The cost of normal maintenance and repairs that do not add to the value of assets or materially extend the useful lives of the assets is not capitalized. Depreciation is computed using the straight-line method. The School District does not capitalize book collections or works of art. During the fiscal year under review, no events or changes in circumstances affecting a capital asset that may indicate impairment were known to the School District.

Capitalization thresholds and estimated useful lives of capital assets reported in the District-wide statements are as follows:

	Capitalization	Estimated
	Policy	Useful Life
Land	Any Amount	N/A
Land Improvements	\$ 10,000.00	15 years
Buildings and Improvements	\$ 10,000.00	25 to 60 years
Equipment	\$ 5,000.00	5 to 25 years
Intangible Assets	\$ 100,000.00	10 to 20 years

Depreciation is used to allocate the actual or estimated historical cost of all capital assets over estimated useful lives, with the exception of intangible assets which are amortized.

Amortization of intangible assets such as water, timber, and mineral rights, easements, patents, trademarks, copyrights and software is computed using the straight-line method over the estimated useful lives of the assets, generally 10 to 20 years.

#### **GENERAL OBLIGATION BONDS**

The School District issues general obligation bonds to provide funds for the acquisition and construction of major capital facilities. In the District-wide and fund financial statements, the School District recognizes bond premiums and discounts, as well as bond issuance costs during the fiscal year bonds are issued. Premiums received on debt issuances are reported as other financing sources while discounts on debt issuances are reported as other financing uses. Issuance costs, whether or not withheld from the actual debt proceeds received, are reported as debt service expenditures. To conform to generally accepted accounting principles, bond premiums and discounts, as well as bond issuance costs should be amortized over the life of the bonds on the District-wide statements. The effect of this deviation is deemed to be immaterial to the fair presentation of the basic financial statements. General obligation bonds are direct obligations and pledge the full faith and credit of the government. The outstanding amount of these bonds is recorded in the Statement of Net Assets.

#### **NET ASSETS**

The School District's net assets in the District-wide Statements are classified as follows:

**Invested in capital assets, net of related debt** - This represents the School District's total investment in capital assets, net of outstanding debt obligations related to those capital assets. To the extent debt has been incurred but not yet expended for capital assets, such amounts are not included as a component of invested in capital assets, net of related debt.

**Restricted net assets** - These represent resources for which the School District is legally or contractually obligated to spend resources for continuation of Federal programs, debt service and capital projects in accordance with restrictions imposed by external third parties.

**Unrestricted net assets** - Unrestricted net assets represent resources derived from property taxes, sales taxes, grants and contributions not restricted to specific programs, charges for services, and miscellaneous revenues. These resources are used for transactions relating to the educational and general operations of the School District, and may be used at the discretion of the Board to meet current expenses for those purposes.

#### **FUND BALANCES**

The School District's fund balances are classified as follows:

**Nonspendable** – Amounts that cannot be spent either because they are in a nonspendable form or because they are legally or contractually required to be maintained intact.

**Restricted** – Constraints are placed on the use of resources are either (1) externally imposed conditions by creditors, grantors, contributors, or laws and regulations of other governments or (2) imposed by law through constitutional provisions or enabling legislation.

**Committed** – Amounts that can be used only for specific purposes pursuant to constraints imposed by formal action of the Board of Education. The Board of Education is the School District's highest level of decision-making authority, and the formal action that is required to be taken to establish, modify, or rescind a fund balance commitment is a resolution approved by the Board. Committed fund balance also should incorporate contractual obligations to the extent that existing resources in the fund have been specifically committed for use in satisfying those contractual requirements.

**Assigned** – Amounts that are constrained by the School District's *intent* to be used for specific purposes, but are neither restricted nor committed. The intent should be expressed by (1) the Board of Education or (2) the budget or finance committee, or the Superintendent, or designee, to assign amounts to be used for specific purposes.

**Unassigned** – The residual classification for the General Fund. This classification represents fund balances that has not been assigned to other funds and that has not been restricted, committed, or assigned to specific purposes within the General Fund.

Fund Balances of the Governmental Funds at June 30, 2012, are as follows:

Nonspendable		
Inventories		\$ 40,978.84
Restricted		
Continuation of Federal Programs	\$ 329,665.96	
Capital Projects	568,721.02	
Debt Service	135,997.35	1,034,384.33
Assigned		
School Activity Accounts		68,796.29
Unassigned		4,486,022.23
Fund Balance, June 30, 2012		\$ 5,630,181.69

When multiple categories of fund balance are available for expenditure, the School District will start with the most restricted category and spend those funds first before moving down to the next category with available funds.

# **USE OF ESTIMATES**

The preparation of the financial statements in conformity with accounting principles generally accepted in the United States requires management to make estimates and assumptions that affect the amounts reported in the financial statements and accompanying notes. Actual results may differ from those estimates.

# **NOTE 3: BUDGETARY DATA**

The budget is a complete financial plan for the School District's fiscal year, and is based upon careful estimates of expenditures together with probable funding sources. The budget is legally adopted each year for the general fund. There is no statutory prohibition regarding over expenditure of the budget at any level. The budget for all governmental funds is prepared and adopted by fund and

function. The legal level of budgetary control was established by the Board at the aggregate fund level. The budget for the General Fund was prepared in accordance with accounting principles generally accepted in the United States of America.

The budgetary process begins with the School District's administration presenting an initial budget for the Board's review. The administration makes revisions as necessary based on the Board's guidelines and a tentative budget is approved. After approval of this tentative budget by the Board, such budget is advertised at least once in a newspaper of general circulation in the locality. At the next regularly scheduled meeting of the Board after advertisement, the Board receives comments on the tentative budget, makes revisions as necessary and adopts a final budget. The approved budget is then submitted, in accordance with provisions of Official Code of Georgia Annotated section 20-2-167(c), to the Georgia Department of Education. The Board may increase or decrease the budget at any time during the year. All unexpended budget authority lapses at fiscal year-end.

See Schedule 1 – General Fund Schedule of Revenues, Expenditures and Changes in Fund Balances – Budget to Actual for a detail of any over/under expenditures during the fiscal year under review.

#### **NOTE 4: DEPOSITS**

#### **COLLATERALIZATION OF DEPOSITS**

Official Code of Georgia Annotated (O.C.G.A.) Section 45-8-12 provides that there shall not be on deposit at any time in any depository for a time longer than ten days a sum of money which has not been secured by surety bond, by guarantee of insurance, or by collateral. The aggregate of the face value of such surety bond and the market value of securities pledged shall be equal to not less than 110 percent of the public funds being secured after the deduction of the amount of deposit insurance. If a depository elects the pooled method (O.C.G.A. Section 45-8-13.1) the aggregate of the market value of the securities pledged to secure a pool of public funds shall be not less than 110 percent of the daily pool balance.

Acceptable security for deposits consists of any one of or any combination of the following:

- 1. Surety bond signed by a surety company duly qualified and authorized to transact business within the State of Georgia,
- 2. Insurance on accounts provided by the Federal Deposit Insurance Corporation.
- 3. Bonds, bills, notes, certificates of indebtedness or other direct obligations of the United States or of the State of Georgia,
- 4. Bonds, bills, notes, certificates of indebtedness or other obligations of the counties or municipalities of the State of Georgia,
- 5. Bonds of any public authority created by the laws of the State of Georgia, providing that the statute that created the authority authorized the use of the bonds for this purpose,
- 6. Industrial revenue bonds and bonds of development authorities created by the laws of the State of Georgia, and
- 7. Bonds, bills, notes, certificates of indebtedness, or other obligations of a subsidiary corporation of the United States government, which are fully guaranteed by the United States government both as to principal and interest or debt obligations issued by or securities guaranteed by the Federal Land Bank, the Federal Home Loan Bank, the Federal Intermediate Credit Bank, the Central Bank for Cooperatives, the Farm Credit Banks, the Federal Home Loan Mortgage Association, and the Federal National Mortgage Association.

#### **CATEGORIZATION OF DEPOSITS**

Custodial credit risk is the risk that in the event of a bank failure, the School District's deposits may not be returned to it. The School District does not have a formal policy for managing custodial credit risk. At June 30, 2012, the bank balances were \$6,290,037.72. The bank balances were entirely covered by Federal depository insurance or collateralized with securities held by the pledging financial institution's trust department or agent in the School District's name.

#### **NOTE 5: NON-MONETARY TRANSACTIONS**

The School District receives food commodities from the United States Department of Agriculture (USDA) for school breakfast and lunch programs. These commodities are recorded at their Federally assigned value. See Note 2 - Inventories

#### **NOTE 6: CAPITAL ASSETS**

The following is a summary of changes in the Capital Assets during the fiscal year:

		Balances						Balances
		July 1, 2011		Increases		Decreases		June 30, 2012
Governmental Activities	-				_		-	
Capital Assets, Not Being Depreciated:								
Land	\$	1,166,777.13	\$_	0.00	\$	0.00	\$	1,166,777.13
Capital Assets, Being Depreciated:								
Buildings and Improvements	\$	21,940,741.35			\$	0.00	\$	21,940,741.35
Equipment		1,938,842.04	\$	145,583.78				2,084,425.82
Land Improvements		719,186.41						719,186.41
Less: Accumulated Depreciation:								
Buildings and Improvements		3,569,347.86		404,400.46				3,973,748.32
Equipment		1,122,310.21		143,548.07				1,265,858.28
Land Improvements	_	656,564.81	_	19,493.88	_		_	676,058.69
Total Capital Assets, Being Depreciated, Net	\$_	19,250,546.92	\$_	-421,858.63	\$_	0.00	\$_	18,828,688.29
Governmental Activity Capital Assets - Net	\$	20,417,324.05	\$	-421,858.63	\$	0.00	\$	19,995,465.42

#### Current year depreciation expense by function is as follows:

Instruction		\$	312,075.24
Support Services			
Pupil Services	\$ 15,377.00		
General Administration	4,827.88		
School Administration	52,342.96		
Maintenance and Operation of Plant	32,544.70		
Student Transportation Services	116,330.68		221,423.22
Food Services		_	33,943.95
		\$_	567,442.41

#### **NOTE 7: INTERFUND TRANSFERS**

Interfund transfers for the year ended June 30, 2012, consisted of the following:

	Transfers
	From
	District-wide
	Capital
<u>Transfer to</u>	Projects
Debt Service Fund	\$ 453,844.90

Transfers are used to move sales tax revenues collected by the District-wide Capital Projects Fund to the Debt Service Fund to pay bond principal and interest payments.

#### **NOTE 8: RISK MANAGEMENT**

The School District is exposed to various risks of loss related to torts; theft of, damage to, and destruction of assets; errors or omissions; job related illness or injuries to employees; acts of God and unemployment compensation.

The School District has obtained commercial insurance for risk of loss associated with torts, assets, and errors or omissions. The School District has neither significantly reduced coverage for these risks nor incurred losses (settlements) which exceeded the School District's insurance coverage in any of the past three years.

The School District has elected to self-insure for all losses related to acts of God. The School District has not experienced any losses related to this risk in the past three years.

The School District is self-insured with regard to unemployment compensation claims. The School District accounts for claims within the General Fund with expenses/expenditures and liability being reported when it is probable that a loss has occurred, and the amount of that loss can be reasonably estimated.

Changes in the unemployment compensation claims liability during the last two fiscal years are as follows:

	Beginning of Year Liability	_	Claims and Changes in Estimates	_	Claims Paid	-	End of Year Liability
2011	\$ 5,769.00	\$	53,193.24	\$	55,738.04	\$	3,224.20
2012	\$ 3,224.20	\$	16,486.00	\$	17,206.20	\$	2,504.00

The School District participates in the Georgia Education Workers' Compensation Trust, a public entity risk pool organized on December 1, 1991, to develop, implement and administer a program of workers' compensation self-insurance for its member organizations. The School District pays an annual premium to the Trust for its general worker's compensation insurance coverage. Specific excess of loss insurance coverage is provided through an agreement by the Trust with the Safety National Casualty Company to provide coverage for potential losses sustained by the Trust in excess of \$1,000,000.00 loss per occurrence, up to the statutory limit. Employers' Liability insurance coverage is also provided with limits of \$2,000,000.00. The Trust covers the first \$1,000,000.00 of each Employers liability claim with Safety National providing additional Employers Liability limits up to a \$2,000,000.00 per occurrence maximum. Safety National Casualty Company also provides aggregate cover to the Trust with a loss fund percentage of 100%, based on the Fund's annual normal premium, up to a maximum limit of indemnity of aggregate limit of \$2,000,000.00.

The School District has purchased surety bonds to provide additional insurance coverage as follows:

Position Covered	_	Amount
Superintendent	\$	25,000.00
Each Principal	\$	5,000.00
Each Bookkeeper	\$	4,000.00
Each Nutrition Manager	\$	3,000.00
Each Nutrition Cashier	\$	2,000.00

# **NOTE 9: LONG-TERM DEBT**

#### GENERAL OBLIGATION DEBT OUTSTANDING

General Obligation Bonds currently outstanding are as follows:

Purpose	Interest Rates	_	Amount
General Government - Series 2008 General Government - Series 2009	3.582% 3.612%	\$	6,585,000.00 1,000,000.00
		\$_	7,585,000.00

The changes in Long-Term Debt during the fiscal year ended June 30, 2012, were as follows:

		Governmental Funds										
	_	Balance						Balance		Due Within		
	_	July 1, 2011	1 Additions		Deductions			June 30, 2012	_	One Year		
G. O. Bonds	\$_	8,195,000.00	\$	0.00	\$_	610,000.00	\$_	7,585,000.00	\$_	630,000.00		

At June 30, 2012, payments due by fiscal year which includes principal and interest for these items are as follows:

		General Obligation Debt			
	-	Principal		Interest	
Fiscal Year Ended June 30:	_				
2013	\$	630,000.00	\$	271,994.70	
2014		765,000.00		249,428.10	
2015		795,000.00		221,992.80	
2016		820,000.00		193,481.40	
2017		850,000.00		164,074.50	
2018 - 2021		3,725,000.00		339,624.90	
	_				
Total Principal and Interest	\$	7,585,000.00	\$	1,440,596.40	

#### **NOTE 10: ON-BEHALF PAYMENTS**

The School District has recognized revenues and costs in the amount of \$1,093,944.63 for health insurance and retirement contributions paid on the School District's behalf by the following State Agencies.

Georgia Department of Education
Paid to the Georgia Department of Community Health
For Health Insurance of Certificated Personnel
In the amount of \$1,081,247.00

Paid to the Teachers' Retirement System of Georgia For Teachers' Retirement System (TRS) Employer's Cost In the amount of \$1,737.63

Office of the State Treasurer
Paid to the Public School Employees' Retirement System
For Public School Employees' Retirement (PSERS) Employer's Cost
In the amount of \$10.960.00

#### NOTE 11: SIGNIFICANT CONTINGENT LIABILITIES

Amounts received or receivable principally from the Federal government are subject to audit and review by grantor agencies. This could result in requests for reimbursement to the grantor agency for any costs which are disallowed under grant terms. The School District believes that such disallowances, if any, will be immaterial to its overall financial position.

#### **NOTE 12: POST-EMPLOYMENT BENEFITS**

#### GEORGIA SCHOOL PERSONNEL POST-EMPLOYMENT HEALTH BENEFIT FUND

Plan Description. The Georgia School Personnel Post-employment Health Benefit Fund (School OPEB Fund) is a cost-sharing multiple-employer defined benefit post-employment healthcare plan that covers eligible former employees of public school systems, libraries and regional educational service agencies. The School OPEB Fund provides health insurance benefits to eligible former employees and their qualified beneficiaries through the State Employees Health Benefit Plan administered by the Department of Community Health. The Official Code of Georgia Annotated (O.C.G.A.) assigns the authority to establish and amend the benefit provisions of the group health plans, including benefits for retirees, to the Board of Community Health (Board). The Department of Community Health, which includes the School OPEB Fund, issues a separate stand alone financial audit report and a copy can be obtained from the Georgia Department of Audits and Accounts.

Funding Policy. The contribution requirements of plan members and participating employers are established by the Board in accordance with the current Appropriations Act and may be amended by the Board. Contributions of plan members or beneficiaries receiving benefits vary based on plan election, dependent coverage, and Medicare eligibility and election. For members with fewer than five years of service as of January 1, 2012, contributions also vary based on years of service. On average, members with five years or more of service as of January 1, 2012, pay approximately 25 percent of the cost of the health insurance coverage. In accordance with the Board resolution dated December 8, 2011, for members with fewer than five years of service as of January 1, 2012, the State provides a premium subsidy in retirement that ranges from 0% for fewer than 10 years of service to 75% (but no greater than the subsidy percentage offered to active employees) for 30 or more years of service. The subsidy for eligible dependents ranges from 0% to 55% (but no greater than the subsidy percentage offered to dependents of active employees minus 20%). No subsidy is available to Medicare eligible members not enrolled in a Medicare Advantage Option. The Board of Community Health sets all member premiums by resolution and in accordance with the law and applicable revenue and expense projections. Any subsidy policy adopted by the Board may be changed at any time by Board resolution and does not constitute a contract or promise of any amount of subsidy.

Participating employers are statutorily required to contribute in accordance with the employer contribution rates established by the Board. The contribution rates are established to fund all benefits due under the health insurance plans for both active and retired employees based on projected "pay-as-you-go" financing requirements. Contributions are not based on the actuarially calculated annual required contribution (ARC) which represents a level of funding that, if paid on an ongoing basis, is projected to cover normal cost each year and amortize any unfunded actuarial liabilities (or funding excess) over a period not to exceed thirty years.

The combined active and retiree contribution rates established by the Board for employers participating in the School OPEB Fund were as follows for the fiscal year ended June 30, 2012:

# For certificated teachers, librarians and regional educational service agencies and certain other eligible participants:

June 2011	1.429% of covered payroll for July coverage
July 2011	18.534% of covered payroll for August coverage

August 2011 - March 2012 24.000% of covered payroll for September - April coverage

April 2012 - June 2012 3.958% of covered payroll for May - July coverage

#### For non-certificated school personnel:

July 2011 - August 2011 \$246.20 per member per month September 2011 - June 2012 \$296.20 per member per month

No additional contribution was required by the Board for fiscal year 2012 nor contributed to the School OPEB Fund to prefund retiree benefits. Such additional contribution amounts are determined annually by the Board in accordance with the School plan for other post-employment benefits and are subject to appropriation.

The School District's combined active and retiree contributions to the health insurance plans, which equaled the required contribution, for the current fiscal year and the preceding two fiscal years were as follows:

	Percentage		Required	
 Fiscal Year	Contributed	Contribution		
2012	100%	\$	1,394,448.07	
2011	100%	\$	1,362,223.29	
2010	100%	\$	1,367,651.30	

#### **NOTE 13 : RETIREMENT PLANS**

#### TEACHERS RETIREMENT SYSTEM OF GEORGIA (TRS)

**Plan Description.** The TRS is a cost-sharing multiple-employer defined benefit plan created in 1943 by an act of the Georgia General Assembly to provide retirement benefits for qualifying employees in educational service. A Board of Trustees comprised of active and retired members and ex-officio State employees is ultimately responsible for the administration of TRS. The Teachers' Retirement System of Georgia issues a separate stand alone financial audit report and a copy can be obtained from the Georgia Department of Audits and Accounts.

On October 25, 1996, the Board created the Supplemental Retirement Benefits Plan of the Georgia Teachers' Retirement System (SRBP-TRS). SRBP-TRS was established as a qualified excess benefit plan in accordance with Section 415 of the Internal Revenue Code (IRC) as a portion of TRS. The purpose of SRBP-TRS is to provide retirement benefits to employees covered by TRS whose benefits are otherwise limited by IRC Section 415. Beginning July 1, 1997, all members and retired former members in TRS are eligible to participate in the SRBP-TRS whenever their benefits under TRS exceed the IRC Section 415 imposed limitation on benefits.

TRS provides service retirement, disability retirement, and survivor's benefits. The benefit structure of TRS is defined and may be amended by State statute. A member is eligible for normal service retirement after 30 years of creditable service, regardless of age, or after 10 years of service and attainment of age 60. A member is eligible for early retirement after 25 years of creditable service.

Normal retirement (pension) benefits paid to members are equal to 2% of the average of the member's two highest paid consecutive years of service, multiplied by the number of years of creditable service up to 40 years. Early retirement benefits are reduced by the lesser of one-twelfth of 7% for each month the member is below age 60 or by 7% for each year or fraction thereof by which the member has less than 30 years of service. It is also assumed that certain cost-of-living adjustments, based on the Consumer Price Index, will be made in future years. Retirement benefits are payable monthly for life. A member may elect to receive a partial lump-sum distribution in addition to a reduced monthly retirement benefit. Death, disability and spousal benefits are also available.


Funding Policy. TRS is funded by member and employer contributions as adopted and amended by the Board of Trustees. Members become fully vested after 10 years of service. If a member terminates with less than 10 years of service, no vesting of employer contributions occurs, but the member's contributions may be refunded with interest. Member contributions are limited by State law to not less than 5% or more than 6% of a member's earnable compensation. Member contributions as adopted by the Board of Trustees for the fiscal year ended June 30, 2012, were 5.53% of annual salary. The member contribution rate will increase to 6.00% effective July 1, 2012. Employer contributions required for fiscal year 2012 were 10.28% of annual salary as required by the June 30, 2009, actuarial valuation. The employer contribution rate will increase to 11.41% effective July 1, 2012.

Employer contributions for the current fiscal year and the preceding two fiscal years are as follows:

	Percentage	Required	
Fiscal Year	Contributed	 Contribution	
2012	100%	\$ 839,323.80	
2011	100%	\$ 842,260.95	
2010	100%	\$ 850,040.60	

#### PUBLIC SCHOOL EMPLOYEES' RETIREMENT SYSTEM (PSERS)

Bus drivers, lunchroom personnel, and maintenance and custodial personnel are members of the Public School Employees' Retirement System of Georgia. The System is funded by contributions by the employees and by the State of Georgia. The School District makes no contribution to this plan.



#### LANIER COUNTY BOARD OF EDUCATION GENERAL FUND

### SCHEDULE OF REVENUES, EXPENDITURES AND CHANGES IN FUND BALANCES BUDGET AND ACTUAL YEAR ENDED JUNE 30, 2012

		NONAPPROPRIAT	ED BUDGETS	ACTUAL	VARIANCE	
	_	ORIGINAL (1)	FINAL (1)	AMOUNTS	OVER/UNDER	
	_					
REVENUES						
Property Taxes	\$	2,640,000.00 \$	2,640,000.00	\$ 2,900,640.76 \$	260,640.76	
Sales Taxes	*	2,010,000.00	2,010,000.00	43,074.46	43,074.46	
State Funds		9,409,979.00	9,659,361.04	9,736,163.19	76,802.15	
Federal Funds		1,766,508.88	2,167,585.88	2,102,072.13	-65,513.75	
Charges for Services		191,550.00	191,550.00	240,133.45	48,583.45	
Investment Earnings		49,392.00	49,392.00	54,146.68	4,754.68	
Miscellaneous		113,000.00	113,000.00	227,523.81	114,523.81	
	_					
Total Revenues	\$_	14,170,429.88 \$	14,820,888.92	\$ 15,303,754.48	482,865.56	
<u>EXPENDITURES</u>						
Current						
Instruction	\$	8,728,620.66 \$	9,176,378.32	\$ 9,104,165.15 \$	72,213.17	
Support Services						
Pupil Services		710,154.80	724,931.34	690,367.96	34,563.38	
Improvement of Instructional Services		391,300.80	686,117.80	588,562.09	97,555.71	
Educational Media Services		253,723.42	253,723.42	233,719.57	20,003.85	
General Administration		383,651.24	338,772.82	430,685.07	-91,912.25	
School Administration		1,134,146.05	1,134,146.05	910,401.17	223,744.88	
Business Administration		147,421.28	147,421.28	177,325.85	-29,904.57	
Maintenance and Operation of Plant		1,030,141.90	1,030,141.90	994,371.88	35,770.02	
Student Transportation Services		590,257.29	682,908.29	671,941.62	10,966.67	
Central Support Services		8,500.00	8,500.00	6,501.00	1,999.00	
Other Support Services		93,840.84	94,663.34	83,411.97	11,251.37	
Enterprise Operations		17,740.21	17,740.21	64,632.84	-46,892.63	
Food Services Operations	_	956,254.00	956,254.00	1,064,590.13	-108,336.13	
Total Expenditures	\$_	14,445,752.49 \$	15,251,698.77	\$ 15,020,676.30 \$	231,022.47	
Excess of Revenues over (under) Expenditures	\$_	-275,322.61 \$	-430,809.85	\$ 283,078.18	713,888.03	
OTHER FINANCING SOURCES (USES)						
Other Sources	\$	83,542.00 \$	83,542.00	\$	-83,542.00	
Other Uses	Ф	-82,792.00	-82,792.00	4	82,792.00	
Other oses	-	-62,192.00	-62,792.00		62,792.00	
Total Other Financing Sources (Uses)	\$_	750.00 \$	750.00	\$	-750.00	
Net Change in Fund Balances	\$	-274,572.61 \$	-430,059.85	\$ 283,078.18 \$	713,138.03	
Fund Balances - Beginning		4,490,211.87	4,490,211.87	4,642,385.14	152,173.27	
Adjustments	_	27,396.70	-15,662.59		15,662.59	
	_					
Fund Balances - Ending	\$ <u>_</u>	4,243,035.96 \$	4,044,489.43	\$ 4,925,463.32	880,973.89	

 $\underline{\text{Notes to the Schedule of Revenues, Expenditures and Changes in Fund Balances Budget and Actual}$ 

(1) Original and Final Budget amounts do not include the actual revenues (\$261,986.19) or expenditures (\$244,236.42) of the various principal accounts.

The accompanying schedule of revenues, expenditures and changes in fund balances budget and actual is presented on the modified accrual basis of accounting which is the basis of accounting used in the presentation of the fund financial statements.

See notes to the basic financial statements.

### LANIER COUNTY BOARD OF EDUCATION SCHEDULE OF EXPENDITURES OF FEDERAL AWARDS YEAR ENDED JUNE 30, 2012

FUNDING AGENCY PROGRAM/GRANT	CFDA NUMBER	PASS- THROUGH ENTITY ID NUMBER	EXPENDITURES IN PERIOD
Agriculture, U. S. Department of			
Child Nutrition Cluster			
Pass-Through From Georgia Department of Education			
Food Services School Breakfast Program	* 10.553	N/A	(2)
National School Lunch Program	* 10.555	N/A S	, ,
Total Child Nutrition Cluster			
			,,,,,,,,,,,,,,,,,,,,,,,,,,,,,,,,,,,,,,,
Other Programs Pass-Through From Georgia Department of Education			
ARRA - Child Nutrition Discretionary Grants Limited Available	10.579	N/A	21,000.00
Think of the Medicial Biolicianal and Edition Medical	20.0.0		22,000.00
Total U. S. Department of Agriculture		\$	1,079,470.97
Education, U.S. Department of			
Impact Aid Cluster			
Direct			
Impact Aid	84.041		(3)
Special Education Cluster			
Pass-Through From Georgia Department of Education			
Special Education			
Grants to States	84.027	,	295,753.92
Preschool Grants	84.173	N/A	13,706.00
Total Special Education Cluster		\$	309,459.92
Title I, Part A Cluster			
Pass-Through From Georgia Department of Education			
ARRA - Title I Grants to Local Educational Agencies	84.389	N/A \$	
Title I Grants to Local Educational Agencies	84.010	N/A	614,806.85
Total Title I, Part A Cluster		\$	689,482.48
Other Programs			
Pass-Through From Georgia Department of Education			
Career and Technical Education - Basic Grants to States	84.048	,	20,521.00
Education Jobs Fund	84.410	N/A	3,988.00
English Language Acquisition Grants	84.365 84.367	N/A N/A	585.50 126,605.95
Improving Teacher Quality State Grants Migrant Education - State Grant Program	84.011	N/A	13,493.81
Rural Education	84.358	N/A	52,347.05
Safe and Drug-Free Schools and Communities - State Grants	84.186	N/A	1,152.00
Total Other Programs		\$	218,693.31
Tatalli O December and of Education			4.047.025.74
Total U. S. Department of Education		*	1,217,635.71
Total Expenditures of Federal Awards		á	2,297,106.68
Total Experiultures of Federal Awards		3	2,291,100.08

N/A = Not Available

#### Notes to the Schedule of Expenditures of Federal Awards

- (1) Includes the Federally assigned value of donated commodities for the Food Donation Program in the amount of \$80,930.12.
- (2) Expenditures for the funds earned on the School Breakfast Program (\$235,396.05) were not maintained separately and are included in the 2012 National School Lunch Program.
- (3) Funds earned on the Impact Aid Program, in the amount of \$12,564.51, do not require reporting of expenditures.

Major Programs are identified by an asterisk (\*) in front of the CFDA number.

The School District did not provide Federal Assistance to any Subrecipient.

The accompanying schedule of expenditures of Federal awards includes the Federal grant activity of the Lanier County Board of Education and is presented on the modified accrual basis of accounting which is the basis of accounting used in the presentation of the fund financial statements.

See notes to the basic financial statements.

	GOVERNMENTAL FUND TYPE
GENCY/FUNDING	GENERAL FUND
GRANTS  Dright From the Ctent	
Bright From the Start:	
Georgia Department of Early Care and Learning	\$ 422,998.52
Pre-Kindergarten Program	\$ 422,998.52
Education, Georgia Department of	
Quality Basic Education	
Direct Instructional Cost	
Kindergarten Program	433,422.00
Kindergarten Program - Early Intervention Program	184,362.00
Primary Grades (1-3) Program	1,198,454.00
Primary Grades - Early Intervention (1-3) Program	170,056.00
Upper Elementary Grades (4-5) Program	576,607.00
Upper Elementary Grades - Early Intervention (4-5) Program	22,738.00
Middle School (6-8) Program	882,328.00
High School General Education (9-12) Program	540,602.00
Vocational Laboratory (9-12) Program	316,573.00
Students with Disabilities	976,939.00
Gifted Student - Category VI	326,993.00
Remedial Education Program	156,156.00
Alternative Education Program	62,498.00
Media Center Program	168,173.00
20 Days Additional Instruction	48,811.00
Staff and Professional Development	36,482.00
Mid-term Adjustment Hold-Harmless	
Indirect Cost	
Central Administration	351,335.00
School Administration	422,877.00
Facility Maintenance and Operations	450,018.00
Categorical Grants	
Pupil Transportation	
Regular	159,487.00
Sparsity	74,460.00
Nursing Services	41,754.00
Education Equalization Funding Grant	1,652,716.00
Food Services	26,048.00
Vocational Education	40,015.00
Vocational Supervisors	7,047.00
Amended Formula Adjustment	-1,303,755.00
Other State Programs	
Bus Replacement - State Bonds	76,219.50
Health Insurance	1,081,246.00
Math and Science Supplements	7,517.54
Preschool Handicapped Program	68,288.00
Teachers' Retirement	1,737.63
Human Resources, Georgia Department of	
Family Connection	44,000.00
Office of State Treasurer	
Public School Employees Retirement	10,960.00
	\$ 9,736,163.19

### LANIER COUNTY BOARD OF EDUCATION SCHEDULE OF APPROVED LOCAL OPTION SALES TAX PROJECTS YEAR ENDED JUNE 30, 2012

PROJECT	-	ORIGINAL ESTIMATED COST (1)	ESTIN	RENT MATED IS (2)	 AMOUNT EXPENDED IN CURRENT YEAR (3) (4)		AMOUNT EXPENDED IN PRIOR YEARS (3) (4)	-	TOTAL COMPLETION COST	_	EXCESS PROCEEDS NOT EXPENDED	ESTIMATED COMPLETION DATE
To pay the cost of acquiring instructional and administrative technology improvements for existing schools, school buses, maintenance vehicles and equipment, and safety and security equipment.	\$	500,000.00 \$		0.00	\$ 0.00		,	\$	0.00	\$	0.00	(5)
To pay the cost of adding to, renovating, repairing, improving, and equipping existing school buildings and other buildings and facilities useful or desirable in connection therewith.		500,000.00										(5)
To pay the cost of acquiring any necessary property therefor, both real and personal, to pay capitalized interest incident thereto, and to pay expenses incident to accomplishing the foregoing.	_	1,000,000.00	1,000	0,000.00	 	\$_	348,840.79	_		_		3/31/2014
	\$_	2,000,000.00 \$	1,000	,000.00	\$ 0.00	\$_	348,840.79	\$_	0.00	\$_	0.00	

- (1) The School District's original cost estimate as specified in the resolution calling for the imposition of the Local Option Sales Tax.
- (2) The School District's current estimate of total cost for the projects. Includes all cost from project inception to completion.
- (3) The voters of Lanier County approved the imposition of a 1% sales tax to fund the above projects and retire associated debt. Amounts expended for these projects may include sales tax proceeds, state, local property taxes and/or other funds over the life of the projects.
- (4) In addition to the expenditures shown above, the School District has incurred interest to provide advance funding for the above projects as follows:

 Prior Years
 \$ 314,978.70

 Current Year
 293,844.90

 Total
 \$ 608,823.60

(5) The School District has determined that no funds will be expended on these projects.

### LANIER COUNTY BOARD OF EDUCATION GENERAL FUND - QUALITY BASIC EDUCATION PROGRAMS (QBE) ALLOTMENTS AND EXPENDITURES - BY PROGRAM YEAR ENDED JUNE 30, 2012

ALLOTMENTS
FROM GEORGIA

		FROM GEORGIA						
	1	DEPARTMENT OF	_	ELIC	GIBL	IBLE QBE PROGRAM COSTS		
DESCRIPTION	_E	DUCATION (1) (2)	_	SALARIES	_	OPERATIONS		TOTAL
Direct Instructional Programs								
Kindergarten Program	\$	500,395.00	\$	576,089.09	\$	2,865.46	\$	578,954.55
Kindergarten Program-Early Intervention Program		177,614.00		219,920.41				219,920.41
Primary Grades (1-3) Program		1,308,203.00		1,351,578.46		27,730.44		1,379,308.90
Primary Grades-Early Intervention (1-3) Program		199,197.00		405,659.16		291.22		405,950.38
Upper Elementary Grades (4-5) Program		616,968.00		506,679.52		25,652.31		532,331.83
Upper Elementary Grades-Early Intervention (4-5)								
Program		53,682.00		141,775.96				141,775.96
Middle School (6-8) Program		962,137.00		1,171,953.69		39,784.85		1,211,738.54
High School General Education (9-12) Program		592,564.00		1,242,495.34		83,941.18		1,326,436.52
Vocational Laboratory (9-12) Program		363,051.00		488,579.09		20,105.67		508,684.76
Students with Disabilities		1,048,127.00						
Category I				271,418.49		774.08		272,192.57
Category II				202,461.16		2,111.76		204,572.92
Category III				431,641.46		6,144.65		437,786.11
Category IV						343.30		343.30
Category V				17,787.84		33,203.73		50,991.57
Gifted Student - Category VI		367,064.00		83,295.60		1,964.64		85,260.24
Remedial Education Program		157,430.00						
Alternative Education Program		68,923.00		91,607.88				91,607.88
English Speakers of Other Languages (ESOL)			_		_	54.97		54.97
TOTAL DIRECT INSTRUCTIONAL PROGRAMS	\$	6,415,355.00	\$	7,202,943.15	\$	244,968.26	\$	7,447,911.41
Media Center Program		184,456.00		207,809.13		14,790.02		222,599.15
Staff and Professional Development		40,127.00	_		_		_	7,353.43
TOTAL QBE FORMULA FUNDS	\$	6,639,938.00	\$	7,410,752.28	\$	259,758.28	\$	7,677,863.99

<sup>(1)</sup> Comprised of State Funds plus Local Five Mill Share.

<sup>(2)</sup> Allotments do not include the impact of the State amended formula adjustment.

## SECTION II COMPLIANCE AND INTERNAL CONTROL REPORTS



#### **DEPARTMENT OF AUDITS AND ACCOUNTS**

270 Washington Street, S.W., Suite 1-156 Atlanta, Georgia 30334-8400

Greg S. Griffin STATE AUDITOR (404) 656-2174

February 12, 2013

Honorable Nathan Deal, Governor
Members of the General Assembly
Members of the State Board of Education
and
Superintendent and Members of the
Lanier County Board of Education

INDEPENDENT AUDITOR'S REPORT ON INTERNAL CONTROL OVER FINANCIAL REPORTING AND ON COMPLIANCE AND OTHER MATTERS BASED ON AN AUDIT OF FINANCIAL STATEMENTS PERFORMED IN ACCORDANCE WITH GOVERNMENT AUDITING STANDARDS

#### Ladies and Gentlemen:

We have audited the financial statements of the governmental activities, each major fund, and the aggregate remaining fund information of Lanier County Board of Education as of and for the year ended June 30, 2012, which collectively comprise Lanier County Board of Education's basic financial statements and have issued our report thereon dated February 12, 2013. We conducted our audit in accordance with auditing standards generally accepted in the United States of America and the standards applicable to financial audits contained in *Government Auditing Standards*, issued by the Comptroller General of the United States.

#### Internal Control Over Financial Reporting

Management of Lanier County Board of Education is responsible for establishing and maintaining effective internal control over financial reporting. In planning and performing our audit, we considered Lanier County Board of Education's internal control over financial reporting as a basis for designing our auditing procedures for the purpose of expressing our opinions on the financial statements, but not for the purpose of expressing an opinion on the effectiveness of the Lanier County Board of Education's internal control over financial reporting. Accordingly, we do not express an opinion on the effectiveness of the Lanier County Board of Education's internal control over financial reporting.

A *deficiency in internal control* exists when the design or operation of a control does not allow management or employees, in the normal course of performing their assigned functions, to prevent or detect and correct misstatements on a timely basis. A *material weakness* is a deficiency, or combination of deficiencies, in internal control such that there is a reasonable possibility that a material misstatement of the entity's financial statements will not be prevented, or detected and corrected on a timely basis.

Our consideration of internal control over financial reporting was for the limited purpose described in the first paragraph of this section and was not designed to identify all deficiencies in internal control over financial reporting that might be deficiencies, significant deficiencies, or material weaknesses. We did not identify any deficiencies in internal control over financial reporting that we consider to be material weaknesses, as defined above. However, we consider item FS-6861-12-01, described in the accompanying Schedule of Findings and Questioned Costs to be a significant deficiency in internal control over financial reporting. A *significant deficiency* is a deficiency, or combination of deficiencies, in internal control that is less severe than a material weakness, yet important enough to merit attention by those charged with governance.

#### Compliance and Other Matters

As part of obtaining reasonable assurance about whether Lanier County Board of Education's financial statements are free of material misstatement, we performed tests of its compliance with certain provisions of laws, regulations, contracts and grant agreements, noncompliance with which could have a direct and material effect on the determination of financial statement amounts. However, providing an opinion on compliance with those provisions was not an objective of our audit, and accordingly, we do not express such an opinion. The results of our tests disclosed no instances of noncompliance or other matters that are required to be reported under *Government Auditing Standards*.

We noted certain matters that we have reported to management of Lanier County Board of Education in a separate letter dated February 12, 2013.

Lanier County Board of Education's response to the findings identified in our audit is described in the accompanying Schedule of Management's Responses. We did not audit Lanier County Board of Education's response and, accordingly, we express no opinion on the response.

This report is intended solely for the information and use of management, members of the Lanier County Board of Education, others within the entity, Federal awarding agencies and pass-through entities and is not intended to be and should not be used by anyone other than these specified parties.

Respectfully submitted,

Greg & Dinger

Greg S. Griffin State Auditor

GSG:as 2012YB-30



#### DEPARTMENT OF AUDITS AND ACCOUNTS

270 Washington Street, S.W., Suite 1-156 Atlanta, Georgia 30334-8400

Greg S. Griffin STATE AUDITOR (404) 656-2174

February 12, 2013

Honorable Nathan Deal, Governor
Members of the General Assembly
Members of the State Board of Education
and
Superintendent and Members of the
Lanier County Board of Education

INDEPENDENT AUDITOR'S REPORT ON COMPLIANCE WITH REQUIREMENTS THAT COULD HAVE A DIRECT AND MATERIAL EFFECT ON EACH MAJOR PROGRAM AND ON INTERNAL CONTROL OVER COMPLIANCE IN ACCORDANCE WITH OMB CIRCULAR A-133

Ladies and Gentlemen:

#### Compliance

We have audited Lanier County Board of Education's compliance with the types of compliance requirements described in the *OMB Circular A-133 Compliance Supplement* that could have a direct and material effect on each of its major Federal programs for the year ended June 30, 2012. Lanier County Board of Education's major Federal programs are identified in the Summary of Auditor's Results section of the accompanying Schedule of Findings and Questioned Costs. Compliance with the requirements of laws, regulations, contracts, and grants applicable to each of its major Federal programs is the responsibility of Lanier County Board of Education's management. Our responsibility is to express an opinion on Lanier County Board of Education's compliance based on our audit.

We conducted our audit of compliance in accordance with auditing standards generally accepted in the United States of America; the standards applicable to financial audits contained in *Government Auditing Standards*, issued by the Comptroller General of the United States; and OMB Circular A-133, *Audits of States, Local Governments, and Non-Profit Organizations*. Those standards and OMB Circular A-133 require that we plan and perform the audit to obtain reasonable assurance about whether noncompliance with the types of compliance requirements referred to above that could have a direct and material effect on a major Federal program occurred. An audit includes examining, on a test basis, evidence about the Lanier County Board of Education's compliance with those requirements and performing such other procedures as we considered necessary in the circumstances. We believe that our audit provides a reasonable basis for our opinion. Our audit does not provide a legal determination on Lanier County Board of Education's compliance with those requirements.

In our opinion, the Lanier County Board of Education complied, in all material respects, with the compliance requirements referred to above that could have a direct and material effect on each of its major Federal programs for the year ended June 30, 2012.

#### Internal Control Over Compliance

Management of Lanier County Board of Education is responsible for establishing and maintaining effective internal control over compliance with the requirements of laws, regulations, contracts, and grants applicable to Federal programs. In planning and performing our audit, we considered Lanier County Board of Education's internal control over compliance with the requirements that could have a direct and material effect on a major Federal program to determine the auditing procedures for the purpose of expressing our opinion on compliance and to test and report on internal control over compliance in accordance with OMB Circular A-133, but not for the purpose of expressing an opinion on the effectiveness of internal control over compliance. Accordingly, we do not express an opinion on the effectiveness of the Lanier County Board of Education's internal control over compliance.

A deficiency in internal control over compliance exists when the design or operation of a control over compliance does not allow management or employees, in the normal course of performing their assigned functions, to prevent, or detect and correct, noncompliance with a type of compliance requirement of a Federal program on a timely basis. A material weakness in internal control over compliance is a deficiency, or combination of deficiencies, in internal control over compliance, such that there is a reasonable possibility that material noncompliance with a type of compliance requirement of a Federal program will not be prevented, or detected and corrected, on a timely basis.

Our consideration of internal control over compliance was for the limited purpose described in the first paragraph of this section and was not designed to identify all deficiencies in internal control over compliance that might be deficiencies, significant deficiencies, or material weaknesses. We did not identify any deficiencies in internal control over compliance that we consider to be *material weaknesses*, as defined above.

This report is intended solely for the information and use of management, members of the Lanier County Board of Education, others within the entity, Federal awarding agencies and pass-through entities and is not intended to be and should not be used by anyone other than these specified parties.

Respectfully submitted,

Greg & Briggin

Greg S. Griffin State Auditor

GSG:as 2012SA-10

#### SECTION III

AUDITEE'S RESPONSE TO PRIOR YEAR FINDINGS AND QUESTIONED COSTS

# LANIER COUNTY BOARD OF EDUCATION AUDITEE'S RESPONSE SUMMARY SCHEDULE OF PRIOR YEAR FINDINGS AND QUESTIONED COSTS YEAR ENDED JUNE 30, 2012

#### PRIOR YEAR FINANCIAL STATEMENT FINDINGS AND QUESTIONED COSTS

No matters were reported.

#### PRIOR YEAR FEDERAL AWARD FINDINGS AND QUESTIONED COSTS

No matters were reported.

## SECTION IV FINDINGS AND QUESTIONED COSTS

#### LANIER COUNTY BOARD OF EDUCATION SCHEDULE OF FINDINGS AND QUESTIONED COSTS YEAR ENDED JUNE 30, 2012

#### I SUMMARY OF AUDITOR'S RESULTS

#### **Financial Statements**

Type of auditor's report issue:

Governmental Activities; General Fund; Capital Projects Fund; Debt Service Fund; Aggregate Remaining Fund Information

Unqualified

Internal control over financial reporting:

Material weakness identified?Significant deficiency identified?

No Yes

Noncompliance material to financial statements noted:

No

#### **Federal Awards**

Internal Control over major programs:

Material weakness identified?

No

Significant deficiency identified?

None Reported

Type of auditor's report issued on compliance for major programs:

All major programs

Unqualified

Any audit findings disclosed that are required to be reported in accordance with OMB Circular A-133, Section 510(a)?

No

Identification of major program:

CFDA Numbers Name of Federal Program or Cluster

10.553, 10.555 Child Nutrition Cluster

Dollar threshold used to distinguish between Type A and Type B programs: \$300,000.00

Auditee qualified as low-risk auditee?

#### II FINANCIAL STATEMENT FINDINGS AND QUESTIONED COSTS

CASH AND CASH EQUIVALENTS
REVENUES/RECEIVABLES/RECEIPTS
Inadequate Controls over School Activity Accounts
Significant Deficiency

Finding Control Number: FS-6861-12-01

#### Condition:

The accounting procedures of the School District were insufficient to provide adequate controls over the school activity accounts.

#### LANIER COUNTY BOARD OF EDUCATION SCHEDULE OF FINDINGS AND QUESTIONED COSTS YEAR ENDED JUNE 30, 2012

#### II FINANCIAL STATEMENT FINDINGS AND QUESTIONED COSTS

#### Criteria:

The School District's management is responsible for maintaining internal controls that provide proper separation of duties and reasonable assurance that transactions are processed according to established procedures.

#### **Questioned Cost:**

N/A

#### Information:

Cash and Cash Equivalents

- The bank reconciliations for June 30, 2012, for all school activity accounts did not include evidence of approval.
- Numerous other bank reconciliations throughout the year were not approved in a timely manner.

#### Revenues/Receivables/Receipts

- Based on a review of receipt transactions at the Lanier County High School, the following deficiencies were noted:
  - 1. The key accounting functions of cash receipting, deposit preparation, record keeping, and cash custody were not separated.
  - 2. Numerous gate receipts in the amount of \$10,938.92 were not properly documented or reconciled back to actual ticket sales.
  - 3. Transactions in the amount of \$406.00 did not contain adequate supporting documentation.
  - 4. A \$770.00 deposit was held for 9 days before the funds were deposited into the bank.

#### Cause:

These deficiencies were a result of management's failure to ensure that internal controls were implemented and functioning at the school level.

#### Effect:

Failure to maintain adequate internal controls over school activity accounts increases the risk that misstatements could occur in the financial statements due to errors and fraud.

#### Recommendation:

The School District should implement procedures to ensure that the key functions of custody, record keeping and authorization are separated. Management should monitor controls to provide reasonable assurance that transactions are processed according to established procedures.

#### III FEDERAL AWARD FINDINGS AND QUESTIONED COSTS

No matters were reported.

## SECTION V MANAGEMENT'S RESPONSES

#### LANIER COUNTY BOARD OF EDUCATION SCHEDULE OF MANAGEMENT'S RESPONSES YEAR ENDED JUNE 30, 2012

Finding Control Number: FS-6861-12-01

We concur with this finding. The Board is unable, for funding reasons, to increase the administrative staff responsible for the accounting functions at the schools. However, the Board and School Administration will implement procedures and compensating controls to ensure that the key accounting functions of custody, record keeping and authorization are segregated as much as possible. Procedures and forms have been developed that will provide the necessary documentation for receipts and disbursements.

Contact Person: Charlie Bennett, Finance Director

Telephone: (229) 482-3966 Fax: (229) 482-3020

Email: chbennett@lanier.k12.ga.us